

Tech Alpha



Instructions

- ❖ Share Your intern status on LinkedIn by mentioning @Tech Alpha .
- ❖ Complete assigned projects within the mentioned period of time.
- ❖ Upload your whole source code on GitHub by creating repository named TechAlpha_Task.
- ❖ Update your project completion on LinkedIn with a video explanation and share the GitHub project repository link.
- ❖ You will be provided a valuable task and in a given time and have to complete that task and submit via Submission form.
- ❖ You will be provided Nine tasks in your domains but you have to complete only Six in your domain (Select Six Tasks)

Web Development

Task List

In Web Development, you learn how to build websites. This includes HTML, CSS, JavaScript, frameworks such as React or Angular.

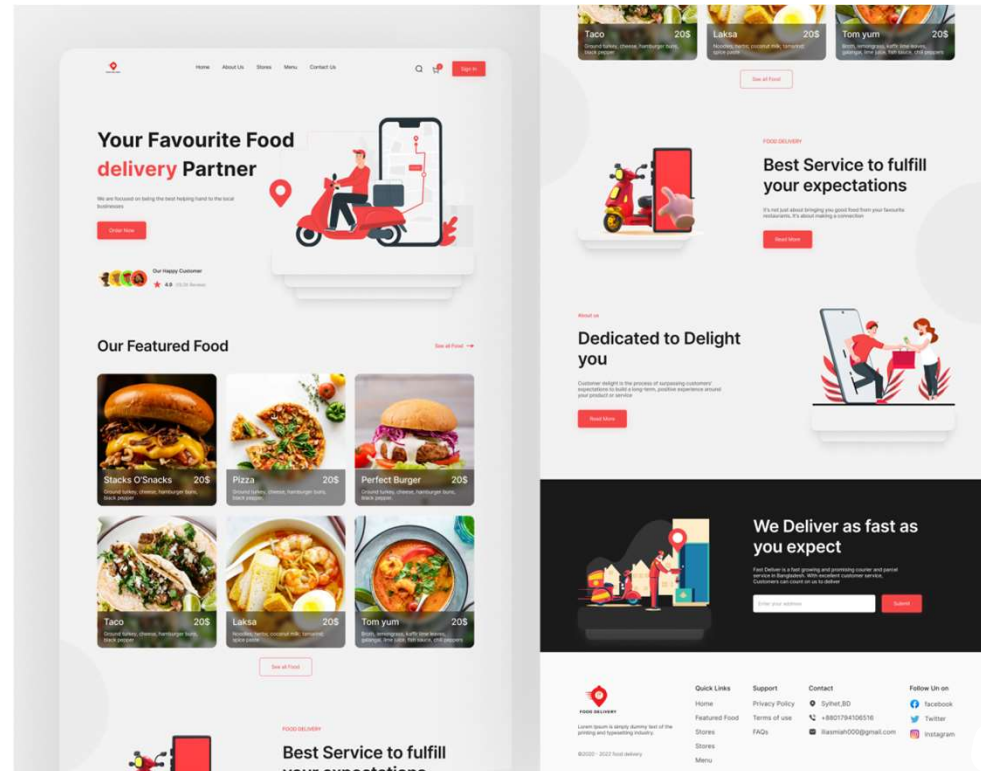
Task-1

TIMER AND STOPWATCH




Task-2

FOOD ORDER WEBSITE



Task-3

Music Player



Task-4

PINTEREST CLONE



Task-5

BLOG
WEBSITE



Task-6

WEATHER DASHBOARD




Task-7

QR CODE READER



Task-8

PASSWORD GENERATOR



Task-9

JOB SEARCH WEBSITE



Submission Details

- You will have to provide task submission in WhatsApp Group.
- It's essential for each intern to complete all the assigned tasks in Three Month.
- If someone's complete only one or two tasks, their Internship may be considered incomplete or certificate will not provided.
- So please make sure the fulfill all the tasks assigned to you and submit in submission form to ensure a successful Internship.



*If you any problem or doubt feel free to
Contact us:-*

WhatsApp Only :- +91 7434956309

Email at :- techalphacontact1@gmail.com

Thank
You