

LANDING PAGE

About

Documentation


sign up / login

Interactive Terminal

> _____

SECTIONS

_____	_____	_____	_____
_____	_____		_____
_____	_____		_____



A hand-drawn sketch of a login form, enclosed in a rounded rectangle. At the top center is a circular icon representing a user profile. Below the icon are two horizontal input fields. The first field is labeled "user name" and the second is labeled "password". Below the password field is a checkbox labeled "remember password".

user name

password

☐ remember password


Tab


Tab

Tab

Tab

ABOUT





HEADER

_____	_____	_____

Header

> -

> -

> -

>

>

-

Header

> _____
> _____
> _____
> _____
> _____

Header

> _____
> _____
> _____

Header

> _____
> _____

DOCUMENTATION

Header

Image

Header

Image

Hilroy