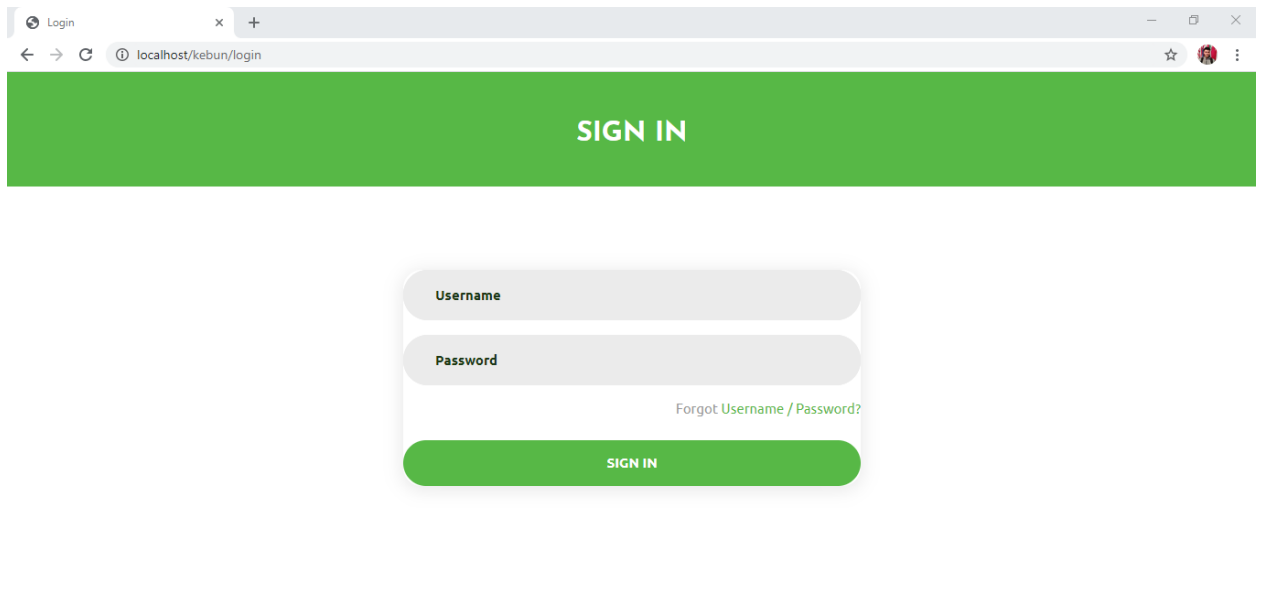


ALUR KERJA SISTEM INFORMASI KEBUN


1. Login



The screenshot shows a web browser window with the address bar displaying 'localhost/kebun/login'. The page has a green header with the text 'SIGN IN'. Below the header, there is a login form with two input fields labeled 'Username' and 'Password'. A link 'Forgot Username / Password?' is located below the password field. At the bottom of the form is a green button labeled 'SIGN IN'.

User diarahkan langsung ke halaman login.

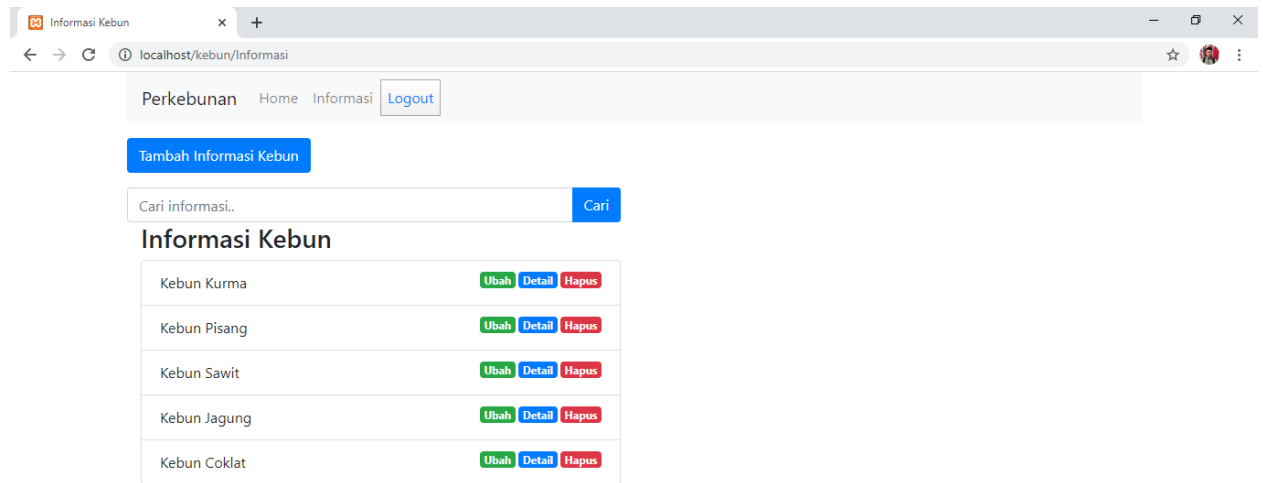
2. Halaman home



The screenshot shows a web browser window with the address bar displaying 'localhost/kebun/home'. The page has a navigation bar with links 'Perkebunan', 'Home', 'Informasi', and 'Logout'. Below the navigation bar, the text 'Halo selamat datang!' is displayed.

Setelah berhasil login, user akan diarahkan ke halaman home.

3. Halaman Informasi

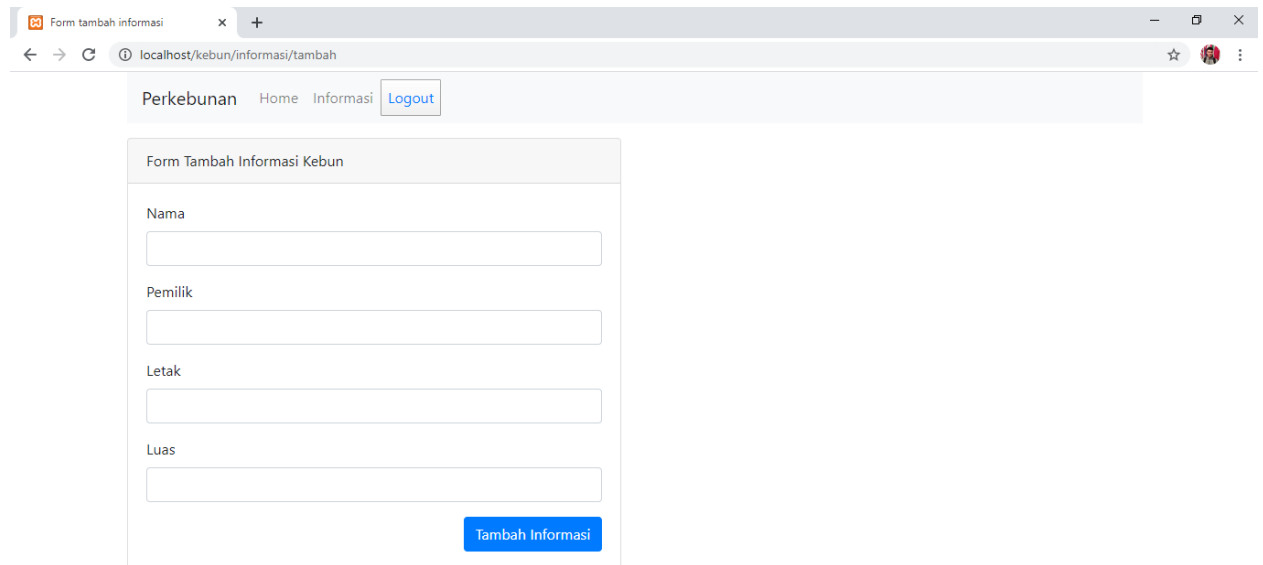


The screenshot shows a web browser window with the address bar displaying 'localhost/kebun/Informasi'. The page has a navigation bar with links: 'Perkebunan', 'Home', 'Informasi', and 'Logout'. Below the navigation bar, there is a blue button labeled 'Tambah Informasi Kebun'. A search bar with the placeholder text 'Cari informasi..' and a blue 'Cari' button is located below the search bar. The main content area is titled 'Informasi Kebun' and displays a table of garden information.

Nama Kebun	Aksi
Kebun Kurma	Ubah Detail Hapus
Kebun Pisang	Ubah Detail Hapus
Kebun Sawit	Ubah Detail Hapus
Kebun Jagung	Ubah Detail Hapus
Kebun Coklat	Ubah Detail Hapus

Halaman untuk menampilkan semua data informasi kebun.

4. Tambah data informasi



The screenshot shows a web browser window with the address bar displaying 'localhost/kebun/informasi/tambah'. The page has a navigation bar with links: 'Perkebunan', 'Home', 'Informasi', and 'Logout'. Below the navigation bar, there is a form titled 'Form Tambah Informasi Kebun'. The form contains four input fields: 'Nama', 'Pemilik', 'Letak', and 'Luas'. A blue button labeled 'Tambah Informasi' is located at the bottom right of the form.

Setelah melengkapi field isian, maka selanjutnya klik tombol “Tambah Informasi” untuk menambahkan data informasi baru.

5. Detail informasi

Detail Informasi

Kebun Kurma
Santoso Notonegoro
Jl. Anggrek, Surabaya
790 m2

[Kembali](#)

Menampilkan detail data dari informasi kebun.

6. Ubah informasi

Form Ubah Informasi Kebun

Nama

Pemilik

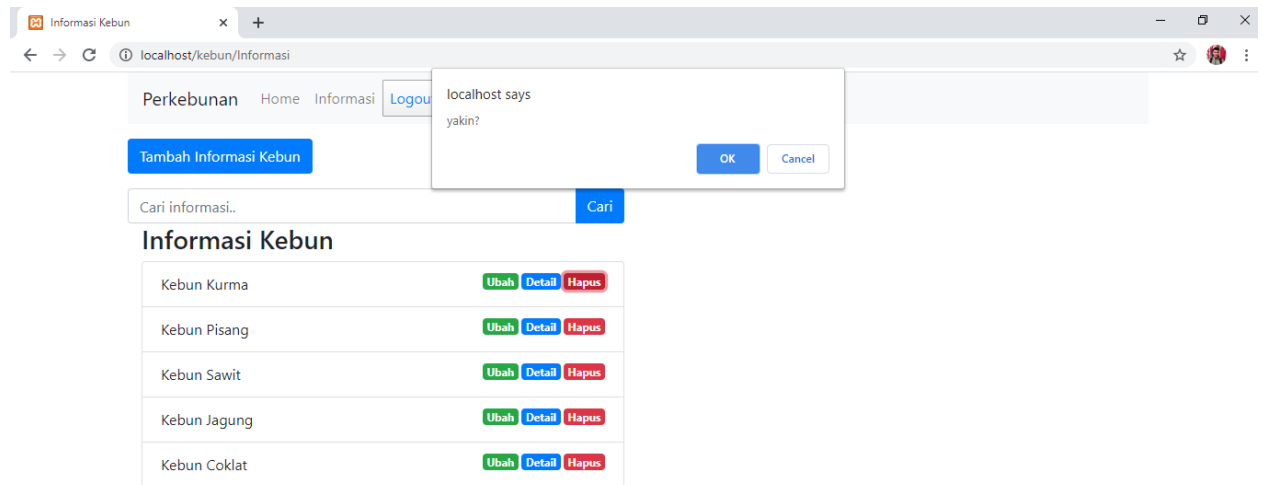
Letak

Luas

[Ubah Informasi](#)

Mengubah data informasi kebun.

7. Hapus Informasi



Menghapus data informasi kebun.