

MR.CABBY

VERSION NO:						TESTED BY: AISHATH SOOFIYA
VERIFIED BY: RAKHI						DATE: 25-02-2024
ENVIRONMENT DETAILS:OS WINDOWS,BROWSER:CHROME						MODULE NAME: HOME PAGE/ABOUT US
TEST ID	TEST DESCRIPTION	TEST PROCEDURE	TEST DATA	EXPECTED RESULT	ACTUAL RESULT	TEST STATUS
Mr_hmpg_01	Check whether the URL is loading or not.	1. Open Mr.Cabby page.	https://www.mrcabby.in/	Should load the URL.	The URL is loaded.	PASS
Mr_hmpg_02	Check whether the hamburger menu is present.	1. Open Mr.Cabby page.	https://www.mrcabby.in/	Hamburger menu should be present.	The hamburger menu is present.	PASS
Mr_hmpg_03	Check whether the hamburger menu is clickable.	1. Open Mr.Cabby page. 2. Click on hamburger menu.	https://www.mrcabby.in/	Hamburger menu should be clickable.	The hamburger menu is clickable.	PASS
Mr_hmpg_04	Check whether the home button is present.	1. Open Mr.Cabby page. 2. Click on hamburger menu.	https://www.mrcabby.in/	Home button should be present.	The home button is present.	PASS
Mr_hmpg_05	Check whether the logo is present inside the home page.	1. Open Mr.Cabby page. 2. Click on hamburger menu. 3. Click on home button.	https://www.mrcabby.in/	Logo should be present.	The logo is present.	PASS
Mr_hmpg_06	Check whether the logo is clickable.	1. Open Mr.Cabby page. 2. Click on hamburger menu. 3. Click on home button. 4. Click on logo.	https://www.mrcabby.in/	Logo should be clickable.	The logo is clickable.	PASS
Mr_hmpg_07	Check whether the 'Local Rental' button is working properly.	1. Open Mr.Cabby page. 2. Click on hamburger menu. 3. Click on home button. 4. Click on Local rental.	https://www.mrcabby.in/	Local rental button should work properly.	The local rental button is working properly.	PASS
Mr_hmpg_08	Check whether the 'Round Trip' button is working properly.	1. Open Mr.Cabby page. 2. Click on hamburger menu. 3. Click on home button. 4. Click on Round trip.	https://www.mrcabby.in/	Round trip button should work properly.	The round trip button is working properly.	PASS
Mr_hmpg_09	Check whether the 'One Way' button is working properly.	1. Open Mr.Cabby page. 2. Click on hamburger menu. 3. Click on home button. 4. Click on One way.	https://www.mrcabby.in/	One way button should work properly.	The one way button is working properly.	PASS
Mr_hmpg_10	Check whether the radio buttons are working properly.	1. Open Mr.Cabby page. 2. Click on hamburger menu. 3. Click on home button. 4. Click on radio buttons.	https://www.mrcabby.in/	The radio buttons should work properly.	The radio buttons are working properly.	PASS
Mr_hmpg_11	Ensure that we can select only one radio button at a time.	1. Open Mr.Cabby page. 2. Click on hamburger menu. 3. Click on home button. 4. Click on each radio button.	https://www.mrcabby.in/	Should select only one radio button at a time.	Can select only one radio button at a time.	PASS
Mr_hmpg_12	Check whether the mobile number field is accessible by clicking.	1. Open Mr.Cabby page. 2. Click on hamburger menu. 3. Click on home button. 4. Click on mobile number field.	https://www.mrcabby.in/	Should be clickable.	It is clickable.	PASS
Mr_hmpg_13	Verify user can copy and paste the mobile number in the field.	1. Open Mr.Cabby page. 2. Click on hamburger menu. 3. Click on home button. 4. Click on mobile number field. 5.Paste on mobile number field.		Should be able to paste.	Able to paste.	PASS
Mr_hmpg_14	Check whether the mobile number field is not accepting more than 10 digits.	1. Open Mr.Cabby page. 2. Click on hamburger menu. 3. Click on home button. 4. Click on mobile number field. 5. Try to enter more than 10 digits.	88480891166	Should not accept more than 10 digits.	Mobile number field is not accepting more than 10 digits	PASS
Mr_hmpg_15	Verify the mobile number field by entering less than 10 digits.	1. Open Mr.Cabby page. 2. Click on hamburger menu. 3. Click on home button. 4. Click on mobile number field. 5. Enter less than 10 digits.	88480	Should display the error message.	Error message is displayed.	PASS
Mr_hmpg_16	Check whether we can enter alphabets in the mobile number field.	1. Open Mr.Cabby page. 2. Click on hamburger menu. 3. Click on home button. 4. Click on mobile number field. 5. Try to enter alphabets.	jxth	Should be able to enter alphabets.	Not able to enter alphabets.	FAIL
Mr_hmpg_17	Ensure that we cannot enter special characters in the mobile number field.	1. Open Mr.Cabby page. 2. Click on hamburger menu. 3. Click on home button. 4. Click on mobile number field. 5. Try to enter special characters.	(%\$%\$#	Should not be able to enter special characters.	Not able to enter special characters.	PASS
Mr_hmpg_18	Check whether the error message is displayed while leaving the mobile number field blank.	1. Open Mr.Cabby page. 2. Click on hamburger menu. 3. Click on home button. 4. Click on mobile number field.		Should display the error message.	Error message is displayed.	PASS
Mr_hmpg_19	Check whether we can enter location on 'Pick up from field' & 'Drop location field'.	1. Open Mr.Cabby page. 2. Click on hamburger menu. 3. Click on home button. 4. Enter location.	lucknow	Should be able to enter the location.	Able to enter the location.	PASS
Mr_hmpg_20	Check whether the location icon is working properly.	1. Open Mr.Cabby page. 2. Click on hamburger menu. 3. Click on home button. 4. Click on location icon.		Location icon should work properly.	Location icon is not working properly.	FAIL
Mr_hmpg_21	Ensure that suggestions of location are shown while entering similar characters on 'Pick up from' & 'Drop location' field.	1. Open Mr.Cabby page. 2. Click on hamburger menu. 3. Click on home button. 4. Enter starting letters of location.	luck	Should display suggestions of locations.	Suggestions of locations are not displayed.	FAIL
Mr_hmpg_22	Ensure that we cannot enter special characters in the 'Pick up from' & 'Drop location' field.	1. Open Mr.Cabby page. 2. Click on hamburger menu. 3. Click on home button. 4. Enter special characters.	#@\$%&	Should display the error message.	Error message is not displayed.	FAIL
Mr_hmpg_23	Ensure that we cannot enter numbers in the 'Pick up from' & 'Drop location' field.	1. Open Mr.Cabby page. 2. Click on hamburger menu. 3. Click on home button. 4. Enter numbers.	549099	Should display the error message.	Error message is not displayed.	FAIL
Mr_hmpg_24	Check whether the 'Select date' option is working properly.	1. Open Mr.Cabby page. 2. Click on hamburger menu. 3. Click on home button. 4.Click on select date.		Select date should work properly.	Select date is working properly.	PASS
Mr_hmpg_25	Check whether user is able to click on next button while calender is displayed.	1. Open Mr.Cabby page. 2. Click on hamburger menu. 3. Click on home button. 4. Click on select date. 5. Click on next button.		Next button should work properly.	Next button is working properly.	PASS
Mr_hmpg_26	Check whether the dropdown button on 'Select time' is working properly.	1. Open Mr.Cabby page. 2. Click on hamburger menu. 3. Click on home button. 4. Click on select time. 5. Click on dropdown button.		Dropdown button should work properly.	Dropdown button is working properly.	PASS

Mr_hmpg_27	Check whether user is able to select a time by clicking on select time field.	1. Open Mr.Cabby page. 2. Click on hamburger menu. 3. Click on home button. 4. Click on select time. 5. Select time.		Should be able to select a time.	User is able to select a time.	PASS
Mr_hmpg_28	Ensure that user is not able to enter alphabets in select time field.	1. Open Mr.Cabby page. 2. Click on hamburger menu. 3. Click on home button. 4. Click on select time. 5. Enter alphabets.	timefor	Should not be able to enter alphabets.	Able to enter alphabets.	FAIL
Mr_hmpg_29	Ensure that user is not able to enter special characters in select time field.	1. Open Mr.Cabby page. 2. Click on hamburger menu. 3. Click on home button. 4. Click on select time. 5. Enter special characters.	@\$ _* &\$&	Should not be able to enter special characters.	Able to enter special characters.	FAIL
Mr_hmpg_30	Ensure that an error message is displayed while leaving select time field blank.	1. Open Mr.Cabby page. 2. Click on hamburger menu. 3. Click on home button. 4. Click on select time.		Should display the error message.	Error message is displayed.	PASS
Mr_hmpg_31	Check whether 'Search Cab' button is working properly or not.	1. Open Mr.Cabby page. 2. Click on hamburger menu. 3. Click on home button. 4. Enter details. 5. Click on search cab.		Should work properly.	Is working properly.	PASS
Mr_hmpg_32	Check whether successful popup is displayed while clicking search cab with valid details.	1. Open Mr.Cabby page. 2. Click on hamburger menu. 3. Click on home button. 4. Enter details. 5. Click on search cab.		Should display successful popup message.	Successful popup message is displayed.	PASS
Mr_hmpg_33	Check whether the cancel button displayed with successful popup is working properly or not.	1. Open Mr.Cabby page. 2. Click on hamburger menu. 3. Click on home button. 4. Enter details. 5. Click on search cab. 6. Click on cancel button.		The cancel button should work properly.	The cancel button is not working properly.	FAIL
Mr_hmpg_34	Check whether the About us button is working properly or not.	1. Open Mr.Cabby page. 2. Click on hamburger menu. 3. Click on About us.		The about us button should work properly.	The about us button is working properly.	PASS
Mr_hmpg_35	Check whether the logo displayed on the about us page is clickable.	1. Open Mr.Cabby page. 2. Click on hamburger menu. 3. Click on About us. 4. Click on logo.		The logo should be clickable.	The logo is not clickable.	FAIL
Mr_hmpg_36	Check whether the next button on testimonial is working or not.	1. Open Mr.Cabby page. 2. Click on hamburger menu. 3. Click on About us and scroll down. 4. Click on next button.		The next button should work properly.	The next button is working properly.	PASS
Mr_hmpg_37	Check whether the view all option is redirected while clicking.	1. Open Mr.Cabby page. 2. Click on hamburger menu. 3. Click on About us. 4. Click on view all option.		The view all option should be redirected.	Shows an error message(404-not found).	FAIL
Mr_hmpg_38	Check whether the login button is working properly.	1. Open Mr.Cabby page. 2. Click on hamburger menu. 3. Click on Home page. 4. Click on login button.		The login button should work properly.	The login button is not working properly.	FAIL
Mr_hmpg_39	Check whether the while clicking on google playstore button is redirected to a new page.	1. Open Mr.Cabby page. 2. Click on hamburger menu. 3. Click on home page. 4. Click on google playstore button.		Should redirect to google playstore.	Not redirected to google playstore.	FAIL
Mr_hmpg_40	Check whether the while clicking on apple store button is redirected to a new page.	1. Open Mr.Cabby page. 2. Click on hamburger menu. 3. Click on home page. 4. Click on apple store button.		Should redirect to apple store.	Not redirected to apple store.	FAIL
Mr_hmpg_41	Check whether the 'today's' link is redirected to the driver page.	1. Open Mr.Cabby page. 2. Click on hamburger menu. 3. Click on home page and scroll down. 4. Click on today's link.		Should redirect to driver page.	Redirected to driver page.	PASS
Mr_hmpg_42	Check whether all popular cities links are working properly.	1. Open Mr.Cabby page. 2. Click on hamburger menu. 3. Click on home page and scroll down. 4. Click on each city links mentioned.		All popular cities links should work properly.	All popular cities links are working properly.	PASS
Mr_hmpg_43	Ensure that functionality of 'view more' button is working properly.	1. Open Mr.Cabby page. 2. Click on hamburger menu. 3. Click on home page and scroll down. 4. Click on view more.		The functionality of view more button should work properly.	The functionality of view more button is not working properly.	FAIL
Mr_hmpg_44	Check whether the social media icons of Facebook, Youtube, LinkedIn are working properly.	1. Open Mr.Cabby page. 2. Click on hamburger menu. 3. Click on home page and scroll down. 4. Click on each social media icons.		The social media icons of Facebook, Youtube, LinkedIn should work properly.	The social media icons of Facebook, Youtube, LinkedIn are working properly.	PASS
Mr_hmpg_45	Check whether the social media icon of instagram is working properly.	1. Open Mr.Cabby page. 2. Click on hamburger menu. 3. Click on home page and scroll down. 4. Click on instagram icon.		The instagram icon should work properly.	The instagram icon is not working properly.	FAIL
Mr_hmpg_46	Ensure that the Quick links blogs, drivers, business, safety are redirected to a new page.	1. Open Mr.Cabby page. 2. Click on hamburger menu. 3. Click on home page and scroll down. 4. Click on each quick links.		The Quick links blogs, drivers, business, safety should redirect to a new page.	The Quick links blogs, drivers, business, safety are redirected to a new page.	PASS
Mr_hmpg_47	Verify that 'cities and rates' link are clickable or not.	1. Open Mr.Cabby page. 2. Click on hamburger menu. 3. Click on home page and scroll down. 4. Click on cities and rates link.		Cities and rates link should be clickable.	Cities and rates link is not clickable.	FAIL
Mr_hmpg_48	Ensure that the links under terms of uses are redirected to a new page.	1. Open Mr.Cabby page. 2. Click on hamburger menu. 3. Click on home page and scroll down. 4. Click on each links under terms of uses.		The links under terms of uses should redirect to a new page.	The links under terms of uses are redirected to a new page.	PASS
Mr_hmpg_49	Check whether social media icon of 'X' is redirected to a new page.	1. Open Mr.Cabby page. 2. Click on hamburger menu. 3. Click on home page and scroll down. 4. Click on X icon.		The X icon should redirect to a new page.	The X icon is not redirected to a new page.	FAIL




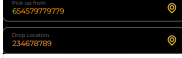



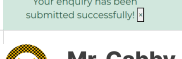

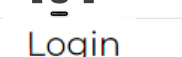





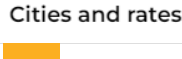

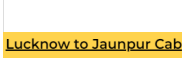




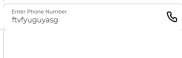
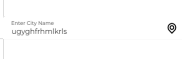

Mr_hmpg_50	Check whether 'Lucknow to Jaunpur Cab Service' link is working properly.	1. Open Mr.Cabby page. 2. Click on hamburger menu. 3. Click on home page and scroll down. 4. Click on Lucknow to Jaunpur Cab Service link.		The 'Lucknow to Jaunpur Cab Service' link is should work properly.	The 'Lucknow to Jaunpur Cab Service' link is not working properly.	FAIL
Mr_hmpg_51	Check whether the plus button under FAQ's are working properly.	1. Open Mr.Cabby page. 2. Click on hamburger menu. 3. Click on home page and scroll down. 4. Click on plus button.		The plus button under FAQ's should work properly.	The plus button under FAQ's is working properly,	PASS
Mr_hmpg_52	Check whether view all button under FAQ's is working properly.	1. Open Mr.Cabby page. 2. Click on hamburger menu. 3. Click on home page and scroll down. 4. Click on view all button under FAQ's.		The view all button under FAQ's should work properly.	The view all button under FAQ's is not working properly.	FAIL
Mr_hmpg_53	Check whether the view all option at home page is working properly.	1. Open Mr.Cabby page. 2. Click on hamburger menu. 3. Click on home page and scroll down. 4. click on view all option.		The view all option should work properly.	The view all option is working properly.	PASS
Mr_hmpg_54	Check whether the telephone link at home page is working properly.	1. Open Mr.Cabby page. 2. Click on hamburger menu. 3. Click on home page. 4. Click on telephone link.		The telephone link should work properly.	The telephone link is working properly.	PASS
Mr_hmpg_55	Check whether the know more button is working properly.	1. Open Mr.Cabby page. 2. Click on hamburger menu. 3. Click on home page and scroll down. 4. click on know more.		The know more button should work properly.	The know more button is working properly.	PASS
Mr_hmpg_56	Check whether corporate link is redirected while clicking.	1. Open Mr.Cabby page. 2. Click on hamburger menu. 3. Click on corporate.		Corporate link should be redirected while clicking.	Corporate link is redirected while clicking.	PASS
Mr_hmpg_57	Check whether our services link is redirected while clicking.	1. Open Mr.Cabby page. 2. Click on hamburger menu. 3. Click on our services.		Our services link should be redirected while clicking.	Our services ink is redirected while clicking.	PASS
Mr_hmpg_58	Check whether driver link is redirected while clicking.	1. Open Mr.Cabby page. 2. Click on hamburger menu. 3. Click on driver.		Driver link should be redirected while clicking.	Driver link is redirected while clicking.	PASS
Mr_hmpg_59	Verify that the image is loaded in the driver page.	1. Open Mr.Cabby page. 2. Click on hamburger menu. 3. Click on driver.		Should load the image in the driver page.	Image is not loaded in the driver page.	FAIL
Mr_hmpg_60	Ensure that user is not able to enter numbers in username field.	1. Open Mr.Cabby page. 2. Click on hamburger menu. 3. Click on driver and scroll down. 4. Click on username field and enter numbers.	35786854	Should not be able to enter number.	Able to enter numbers.	FAIL
Mr_hmpg_61	Ensure that user is not able to enter alphabets in phone number field.	1. Open Mr.Cabby page. 2. Click on hamburger menu. 3. Click on driver and scroll down. 4. Click on phone number field and enter alphabets.	hhiujgd	Should not be able to enter alphabets.	Able to enter alphabets.	FAIL
Mr_hmpg_62	Ensure that user is not able to enter invalid city name.	1. Open Mr.Cabby page. 2. Click on hamburger menu. 3. Click on driver and scroll down. 4. Click on city field and enter invalid city name.	jkjghfgcz	Should not be able to enter invalid city name.	Able to enter invalid city name.	FAIL
Mr_hmpg_63	Ensure that user is not able to enter more than 6 digits in the pincode field.	1. Open Mr.Cabby page. 2. Click on hamburger menu. 3. Click on driver and scroll down. 4. Click on pincode field and enter more than 6 digits.	546587907879	Should not be able to enter more than 6 digits.	Able to enter more than 6 digits.	FAIL
Mr_hmpg_64	Ensure that user is able to select values from dropdown menu.	1. Open Mr.Cabby page. 2. Click on hamburger menu. 3. Click on driver and scroll down. 4. Click on dropdown menu and select option.		Should be able to select values from dropdown menu.	Able to select values from dropdown menu.	PASS
Mr_hmpg_65	Check whether the submit button is working properly.	1. Open Mr.Cabby page. 2. Click on hamburger menu. 3. Click on driver and scroll down. 4. Enter values and click on submit button.		The submit button should work properly.	The submit button is not working properly.	FAIL

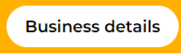














MR.CABBY

MR.CABBY						
VERSION NO:						TESTED BY: AISHATH SOOFIYA
VERIFIED BY: RAKHI						DATE: 25-02-2024
ENVIRONMENT DETAILS:OS WINDOWS,BROWSER:CHROME						MODULE NAME: BECOME PARTNER/CONTACT US
TEST ID	TEST DESCRIPTION	TEST PROCEDURE	TEST DATA	EXPECTED RESULT	ACTUAL RESULT	TEST STATUS
Mr_bcpq_01	Check whether 'Become partner' page is loaded while clicking.	1. Open Mr Cabby page. 2. Click on become partner..		Should load the become partner page.	The become partner page is loaded.	PASS
Mr_bcpq_02	Check whether the 'Begin' button is clickable or not.	1. Open Mr Cabby page. 2. Click on become partner. 3. Click on begin button.		Begin button should be clickable.	The begin button is not clickable.	FAIL
Mr_bcpq_03	Check whether the 'Business details' button is clickable or not.	1. Open Mr Cabby page. 2. Click on become partner. 3. Click on business details button.		Business details button should be clickable.	The business details button is not clickable.	FAIL
Mr_bcpq_04	Check whether the 'Service category' button is clickable or not.	1. Open Mr Cabby page. 2. Click on become partner. 3. Click on service category button.		Service category button should be clickable.	The business details button is not clickable.	FAIL
Mr_bcpq_05	Ensure that radio buttons are working properly.	1. Open Mr Cabby page. 2. Click on become partner. 3. Click on radio buttons..		Radio buttons should work properly.	Radio buttons are working properly.	PASS
Mr_bcpq_06	Ensure that we can't enter special characters and numbers in the full name field.	1. Open Mr Cabby page. 2. Click on become partner. 3. Click on name field. 4. Enter numbers and special characters.	28792\$#^&	Should not be able to enter numbers and special characters.	Cannot enter numbers and special characters.	PASS
Mr_bcpq_07	Check whether the mobile number field is not accepting more than 10 digits.	1. Open Mr Cabby page. 2. Click on become partner. 3. Click on mobile number field. 4. Enter more than 10 digits .	8848089116	Should not accept more than 10 digits.	Mobile number field is not accepting more than 10 digits	PASS
Mr_bcpq_08	Ensure that OTP is send to the registered mobile number.	1. Open Mr Cabby page. 2. Click on become partner. 3. Click on mobile number field. 4. Enter mobile number .	9465654234	Should recieve OTP in the registered mobile number.	OTP not recieved in the registered mobile number.	FAIL
Mr_bcpq_09	Ensure that email address can be written without domain name.	1. Open Mr Cabby page. 2. Click on become partner. 3. Click on Email address field. 4. Enter email id with domain name.	soofiya	Should be able to enter email address without domain name.	Not able to enter email address without domain name.	FAIL
Mr_bcpq_10	Check whether user is able to select state and city from dropdown menu.	1. Open Mr Cabby page. 2. Click on become partner. 3. Click on dropdown menu of state and city. 4. Select state and city.		Should be able to select state and city from dropdown menu.	Able to select city and state from dropdown menu.	PASS
Mr_bcpq_11	Verify that all mandatory fields are marked with an asterick symbol.	1. Open Mr Cabby page. 2. Click on become partner.		Should mark the mandatory fields with an asterick symbol.	Mandatory fields are not marked with asterick.	FAIL
Mr_bcpq_12	Check whether the user can enter address in the full address field.	1. Open Mr Cabby page. 2. Click on become partner. 3. Click on Full address field. 4. Enter address.	Thazhathu veedu,labbakandam, kumily	Should be able to enter address in the full address field.	Able to enter address in the full address field.	PASS
Mr_bcpq_13	Ensure that we cannot enter alphabets on pincode field.	1. Open Mr Cabby page. 2. Click on become partner. 3. Click on pincode field. 4. Enter alphabets.	tyfikgukuv	Should not be able to enter alphabets on pincode field.	Not able to enter alphabets on pincode field.	PASS
Mr_bcpq_14	Ensure that a popup is shown while leaving the pincode field blank.	1. Open Mr Cabby page. 2. Click on become partner. 3. Click on pincode field.		Popup should be shown	Popup is shown.	PASS
Mr_bcpq_15	Ensure that we cannot enter more than 12 digits on Aadhar number field.	1. Open Mr Cabby page. 2. Click on become partner. 3. Click on Aadhar number field. 4. Try to enter more than 12 digits.	8976447879003435456	Should not be able to enter more than 12 digits.	Not able to enter more than 12 digits.	PASS
Mr_bcpq_16	Check whether that user is able to upload profile picture.	1. Open Mr Cabby page. 2. Click on become partner. 3. Click on profile picture field 4. Select a picture and upload it.		Should be able to upload profile picture.	Not able to upload profile picture.	FAIL
Mr_bcpq_17	Check whether user can enter captcha in the captcha code field.	1. Open Mr Cabby page. 2. Click on become partner. 3. Click on captcha code field. 4. Enter captcha code.	15104	should be able to enter captcha.	Able to enter captcha.	PASS
Mr_bcpq_18	Verify the captcha is clearly loaded or not.	1. Open Mr Cabby page. 2. Click on become partner.		Should load the captcha clearly.	Captcha is loaded clearly.	PASS
Mr_bcpq_19	Check whether the refresh button is provided beside the captcha field.	1. Open Mr Cabby page. 2. Click on become partner.		Refresh button should be present.	Refresh button is present.	PASS
Mr_bcpq_20	Verify an error message is displayed in case if captcha is partially filled by the user.	1. Open Mr Cabby page. 2. Click on become partner. 3. Click on captcha code field. 4. Enter 2 or 3 numbers in captcha.	357	Should display the error message.	Error message is not displayed.	FAIL
Mr_bcpq_21	Check whether submit button is present or not.	1. Open Mr Cabby page. 2. Click on become partner.		Submit button should be present.	Submit button is not present.	FAIL
Mr_bcpq_22	Ensure that we can't enter special characters and numbers in the name field.	1. Open Mr Cabby page. 2. Click on contact us. 3. Click on name field. 4. Enter special characters and numbers.	790#\$	Should not be able to enter special characters and numbers.	Not able to enter special characters and numbers.	PASS
Mr_bcpq_23	Check whether the error message is displayed while leaving the phone number field blank.	1. Open Mr Cabby page. 2. Click on contact us. 3. Click on phone number field.		Should display the error message.	Error message is displayed.	PASS
Mr_bcpq_24	Check whether the phone number field is not accepting more than 10 digits.	1. Open Mr Cabby page. 2. Click on contact us. 4. Click on phone number field. 5. Try to enter more than 10 digits.	6798375940349	Should not accept more than 10 digits.	Phone number field is not accepting more than 10 digits	PASS
Mr_bcpq_25	Check whether if the email id field shows an error message when left blank.	1. Open Mr Cabby page. 2. Click on contact us. 3. Click on email id.		Should display the error message.	Error message is not displayed.	FAIL
Mr_bcpq_26	Check whether user is able to write queries on 'write a query' field.	1. Open Mr Cabby page. 2. Click on contact us. 3. Click on write a query field. 4. Enter queries.	How to book through online?	Should be able to write queries.	Able to write queries.	PASS

Mr_bcpq_27	Verify the captcha is clearly loaded or not.	1. Open Mr.Cabby page. 2. Click on contact us..		Should load the captcha clearly.	Captcha is loaded clearly.	PASS
Mr_bcpq_28	Check whether the refresh button is provided beside the captcha field.	1. Open Mr.Cabby page. 2. Click on contact us.		Refresh button should be present.	Refresh button is present.	PASS
Mr_bcpq_29	Check whether submit button is working properly or not.	1. Open Mr.Cabby page. 2. Click on contact us. 3. Click on submit button.		Submit button should work properly.	Submit button is working properly.	PASS
Mr_bcpq_30	Check whether the google map given shows the correct location.	1. Open Mr.Cabby page. 2. Click on contact us. 3. Scroll down and click on google map.		The google map given should view the correct location.	The google map given views the correct location.	PASS

MR CABBY

VERSION NO:			TESTED BY: AISHATH SOOFIYA				
VERIFIED BY: RAKHI			DATE: 25-02-2024				
ENVIRONMENT DETAILS: OS WINDOWS,BROWSER:CHROME							
BUG ID	TEST ID	BUG DESCRIPTION	STEPS TO REPRODUCE	SCREENSHOT	SEVERITY	PRIORITY	STATUS
DEF_MRC_01	Mr_hmpg_20	Location icon in home page is not working properly.	1. Open Mr.Cabby page. 2. Click on hamburger menu. 3. Click on home button. 4. Click on location icon.		Major	P1	New
DEF_MRC_02	Mr_hmpg_21	Suggestions of location are not showing while entering similar characters on 'Pick up from' & 'Drop location' field.	1. Open Mr.Cabby page. 2. Click on hamburger menu. 3. Click on home button. 4. Enter starting letters of location.		Minor	P2	New
DEF_MRC_03	Mr_hmpg_22	User is able to enter special characters in the 'Pick up from' & 'Drop location' field.	1. Open Mr.Cabby page. 2. Click on hamburger menu. 3. Click on home button. 4. Enter special characters.		Major	P2	New
DEF_MRC_04	Mr_hmpg_23	User is able to enter numbers in the 'Pick up from' & 'Drop location' field.	1. Open Mr.Cabby page. 2. Click on hamburger menu. 3. Click on home button. 4. Enter numbers.		Major	P2	New
DEF_MRC_05	Mr_hmpg_28	User is able to enter alphabets in select time field.	1. Open Mr.Cabby page. 2. Click on hamburger menu. 3. Click on home button. 4. Click on select time. 5. Enter alphabets.		Major	P2	New
DEF_MRC_06	Mr_hmpg_29	User is able to enter special characters in select time field.	1. Open Mr.Cabby page. 2. Click on hamburger menu. 3. Click on home button. 4. Click on select time. 5. Enter special characters.		Major	P2	New
DEF_MRC_07	Mr_hmpg_33	The cancel button displayed with successful popup is not working properly.	1. Open Mr.Cabby page. 2. Click on hamburger menu. 3. Click on home button. 4. Enter details. 5. Click on search cab. 6. Click on cancel button.		Critical	P1	New
DEF_MRC_08	Mr_hmpg_35	The logo displayed on the about us page is clickable.	1. Open Mr.Cabby page. 2. Click on hamburger menu. 3. Click on About us. 4. Click on logo.		Major	P2	New
DEF_MRC_09	Mr_hmpg_37	The view all option in about us is not redirected while clicking.	1. Open Mr.Cabby page. 2. Click on hamburger menu. 3. Click on About us. 4. Click on view all option.		Blocker	P1	New
DEF_MRC_10	Mr_hmpg_38	The login button is not working properly.	1. Open Mr.Cabby page. 2. Click on hamburger menu. 3. Click on Home page. 4. Click on login button.		Blocker	P1	New
DEF_MRC_11	Mr_hmpg_39	While clicking on google playstore button, it is not redirected to a new page.	1. Open Mr.Cabby page. 2. Click on hamburger menu. 3. Click on home page. 4. Click on google playstore button.		Critical	P1	New
DEF_MRC_12	Mr_hmpg_40	While clicking on apple store button, it is not redirected to a new page.	1. Open Mr.Cabby page. 2. Click on hamburger menu. 3. Click on home page. 4. Click on apple store button.		Critical	P1	New
DEF_MRC_13	Mr_hmpg_43	The functionality of 'view more' button is not working properly.	1. Open Mr.Cabby page. 2. Click on hamburger menu. 3. Click on home page and scroll down. 4. Click on view more.		Blocker	P1	New
DEF_MRC_14	Mr_hmpg_45	The social media icon of instagram is not working properly.	1. Open Mr.Cabby page. 2. Click on hamburger menu. 3. Click on home page and scroll down. 4. Click on instagram icon.		Blocker	P1	New
DEF_MRC_15	Mr_hmpg_47	The 'cities and rates' link are not clickable.	1. Open Mr.Cabby page. 2. Click on hamburger menu. 3. Click on home page and scroll down. 4. Click on cities and rates link.		Critical	P2	New
DEF_MRC_16	Mr_hmpg_49	The social media icon of 'X' is not redirected to a new page.	1. Open Mr.Cabby page. 2. Click on hamburger menu. 3. Click on home page and scroll down. 4. Click on X icon.		Critical	P2	New
DEF_MRC_17	Mr_hmpg_50	The 'Lucknow to Jaunpur Cab Service' link is not working properly.	1. Open Mr.Cabby page. 2. Click on hamburger menu. 3. Click on home page and scroll down. 4. Click on Lucknow to Jaunpur Cab Service link.		Critical	P2	New
DEF_MRC_18	Mr_hmpg_52	The view all button under FAQ's is not working properly.	1. Open Mr.Cabby page. 2. Click on hamburger menu. 3. Click on home page and scroll down. 4. Click on view all button under FAQ's.		Critical	P2	New
DEF_MRC_19	Mr_hmpg_59	The image in the driver page is not loaded.	1. Open Mr.Cabby page. 2. Click on hamburger menu. 3. Click on driver.		Minor	P2	New
DEF_MRC_20	Mr_hmpg_60	The user is able to enter numbers in username field.	1. Open Mr.Cabby page. 2. Click on hamburger menu. 3. Click on driver and scroll down. 4. Click on username field and enter numbers.		Major	P1	New
DEF_MRC_21	Mr_hmpg_61	The user is able to enter alphabets in phone number field.	1. Open Mr.Cabby page. 2. Click on hamburger menu. 3. Click on driver and scroll down. 4. Click on phone number field and enter alphabets.		Major	P1	New
DEF_MRC_22	Mr_hmpg_62	The user is able to enter invalid city name.	1. Open Mr.Cabby page. 2. Click on hamburger menu. 3. Click on driver and scroll down. 4. Click on city field and enter invalid city name.		Major	P1	New
DEF_MRC_23	Mr_hmpg_63	The user is able to enter more than 6 digits in the pincode field.	1. Open Mr.Cabby page. 2. Click on hamburger menu. 3. Click on driver and scroll down. 4. Click on pincode field and enter more than 6 digits.		Major	P1	New
DEF_MRC_24	Mr_hmpg_65	The submit button is not working properly.	1. Open Mr.Cabby page. 2. Click on hamburger menu. 3. Click on driver and scroll down. 4. Enter values and click on submit button.		Critical	P1	New
DEF_MRC_25	Mr_bcp_g_02	The 'Begin' button is not clickable.	1. Open Mr.Cabby page. 2. Click on become partner. 3. Click on begin button.		Critical	P1	New

DEF_MRC_26	Mr_bcpkg_03	The 'Business details' button is not clickable.	1. Open Mr.Cabby page. 2. Click on become partner. 3. Click on business details button.		Critical	P1	New
DEF_MRC_27	Mr_bcpkg_04	The 'Service category' button is not clickable.	1. Open Mr.Cabby page. 2. Click on become partner. 3. Click on service category button.		Critical	P1	New
DEF_MRC_28	Mr_bcpkg_08	The OTP is not recieved to the registered mobile number.	1. Open Mr.Cabby page. 2. Click on become partner. 3. Click on mobile number field. 4. Enter mobile number .		Critical	P1	New
DEF_MRC_29	Mr_bcpkg_11	All mandatory fields are not marked with an asterick symbol.	1. Open Mr.Cabby page. 2. Click on become partner.		Trivial	P3	New
DEF_MRC_30	Mr_bcpkg_16	The user is not able to upload profile picture.	1. Open Mr.Cabby page. 2. Click on become partner. 3. Click on profile picture field 4. Select a picture and upload it.		Major	P2	New
DEF_MRC_31	Mr_bcpkg_20	The error message is not displayed in case if captcha is partially filled by the user.	1. Open Mr.Cabby page. 2. Click on become partner. 3. Click on captcha code field. 4. Enter 2 or 3 numbers in captcha.		Major	P2	New
DEF_MRC_32	Mr_bcpkg_21	The submit button is not present.	1. Open Mr.Cabby page. 2. Click on become partner.		Blocker	P1	New
DEF_MRC_33	Mr_bcpkg_25	The email id field is not showing an error message when left blank.	1. Open Mr.Cabby page. 2. Click on contact us. 3. Click on email id.		Major	P2	New
DEF_MRC_34	Mr_hmpg_66	The website lacks an online chatbot option.impacting user accessibility and real-time assistance.	1. Open Mr.Cabby page. 2. Observe the absence of an online chatbot option on the homepage.		Enhancement	P3	New
DEF_MRC_35	Mr_hmpg_67	The live tracking option is not available, preventing user from accessing real-time location updates for the booked cabs.	1. Open Mr.Cabby page. 2. Initiate the process to book a cab. 3. Observe the absence of the live tracking option.		Enhancement	P3	New
DEF_MRC_36	Mr_hmpg_68	The ride history option is missing on the website, preventing user from accessing about their past rides.	1. Open Mr.Cabby page. 2. Observe the absence of any feature related to ride history.		Enhancement	P3	New
DEF_MRC_37	Mr_hmpg_69	The website lacks multi-language support,providing information and content only in english,limiting accessibility for non-English speakers.	1. Open Mr.Cabby website. 2. Observe there are no options for selecting alternative languages.		Enhancement	P3	New
DEF_MRC_38	Mr_hmpg_70	The website lacks accessibility features, making it difficult for users with disabilities to navigate and use the platform effectively.	1. Open Mr.Cabby website. 2. Observe there are no options with accessibility features.		Enhancement	P3	New
DEF_MRC_39	Mr_hmpg_71	Driver details are not provided on the website.	1. Open Mr. Cabby website. 2. Observe there are no options with driver details.		Enhancement	P3	New
DEF_MRC_40	Mr_hmpg_72	The text on the website should be enhanced for clarity for smoother user experience.	1. Open Mr.Cabby website. 2. Observe that more clarity should be provided for the text.		Enhancement	P3	New

Defect Distribution Graph

MODULE NAME	DEFECT DISTRIBUTION
Home Page/About Us	25
Become Partner/Contact Page	10

Module Name	Defect Count
Home Page/About Us	25
Become Partner/Contact Page	10

Test Report									
SL.NO	MODULE NAME	TESTCASE PASSED	TESTCASE FAILED	TOTAL TESTCASE					
1	Home Page/About Us	40	25	65					
2	Become Partner/Contact Page	20	10	30					