

Diabetes Data Insights

500

Total Non-Diabetic Patients

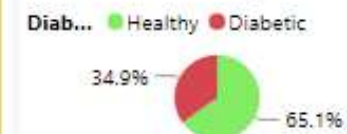
768

Total Patients

268

Total Diabetic Patients

Diabetes Percentage



2953

Total Pregnancies

33

Average Age

32

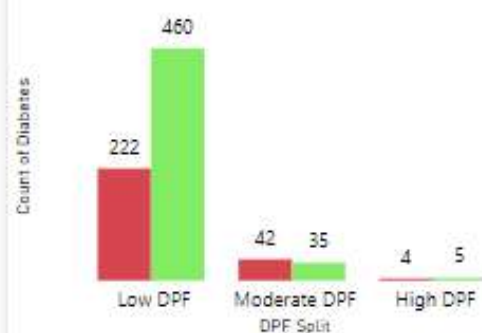
Average of BMI

69.11

Avg Diastolic BP

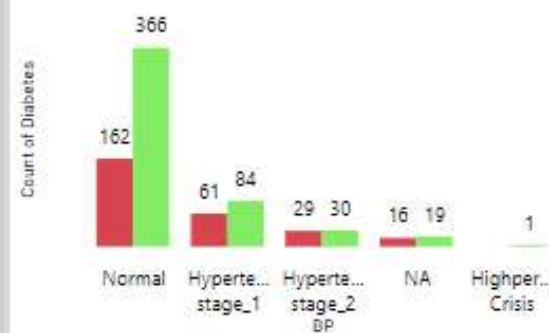
DPF Split vs Diabetes

Diabetes Diabetic Healthy



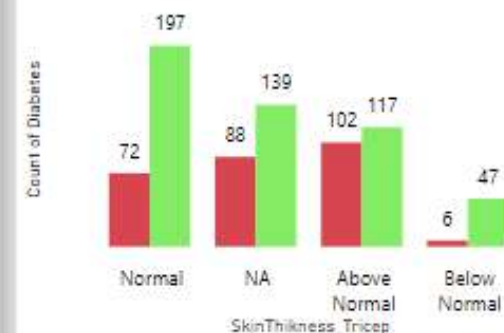
BloodPressure vs Diabetes

Diabetes Diabetic Healthy



SkinThickness vs Diabetes

Diabetes Diabetic Healthy



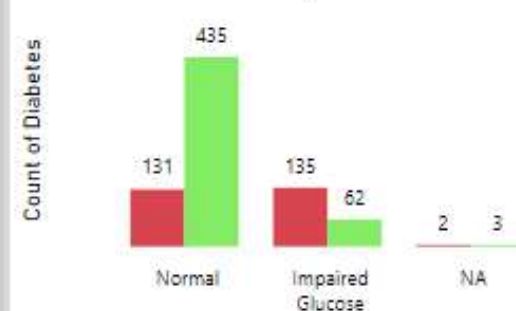
BMI vs Diabetes

Diabetes Diabetic Healthy



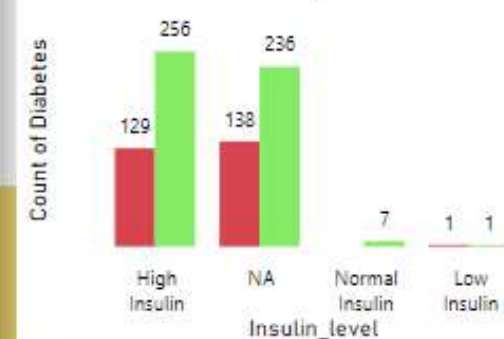
Glucose vs Diabetes

Diabetes Diabetic Healthy



Insulin Level vs Diabetes

Diabetes Diabetic Healthy

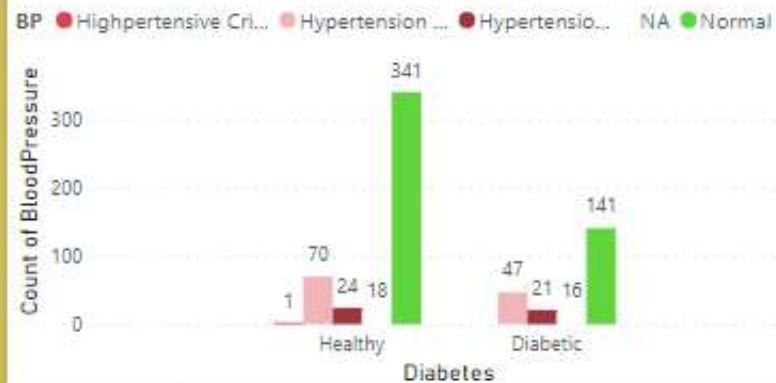


Viz - Aishwarya Bhanage

Diabetes Data Insights

Exploring factors in Diabetic Patients


Count of BloodPressure by Diabetes and BP



Average of BloodPressure



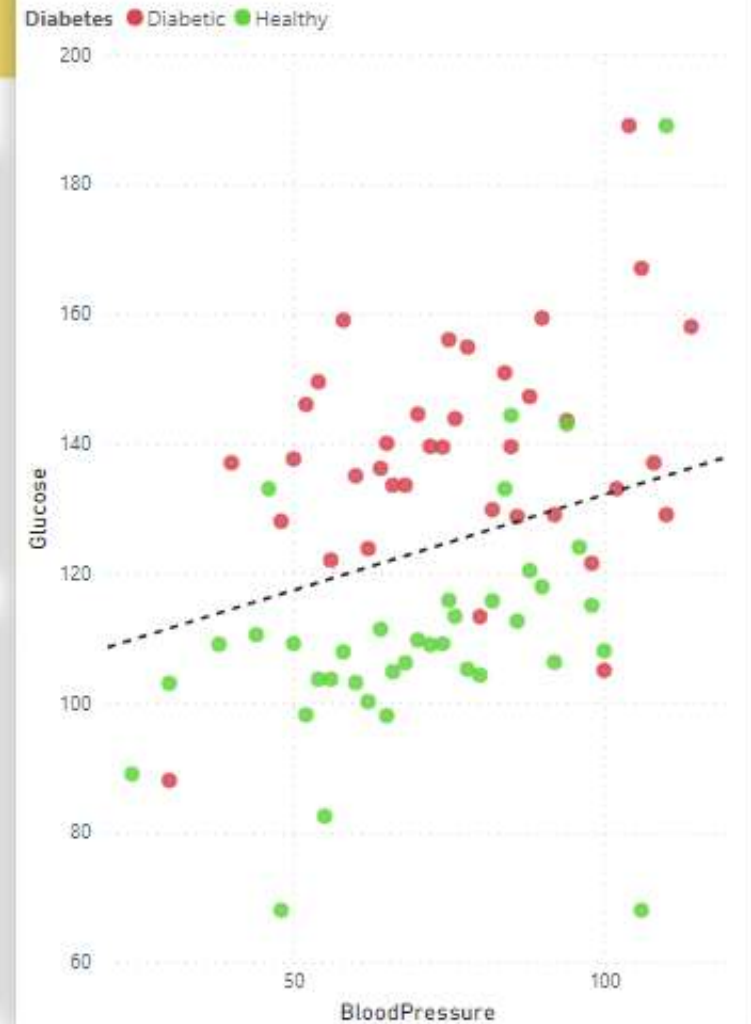
BP w.r.t Diabetic patients by BP



Age groups



Glucose vs BloodPressure



Diabetes Data Insights

Exploring factors in Diabetic patients

BMI Category

All

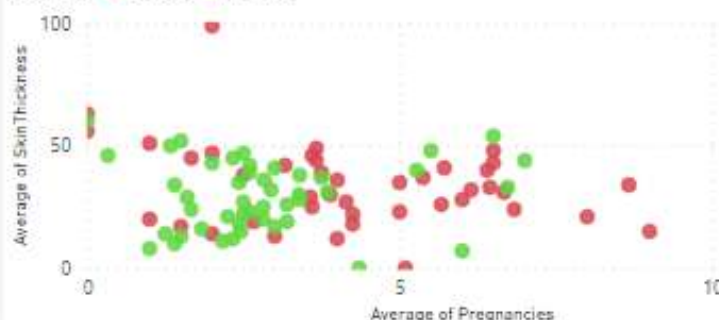
Count of BMI by Diabetes and BMI Category

BMI Category ● Healthy ● NA ● Obese ● Overweight ● Underweight



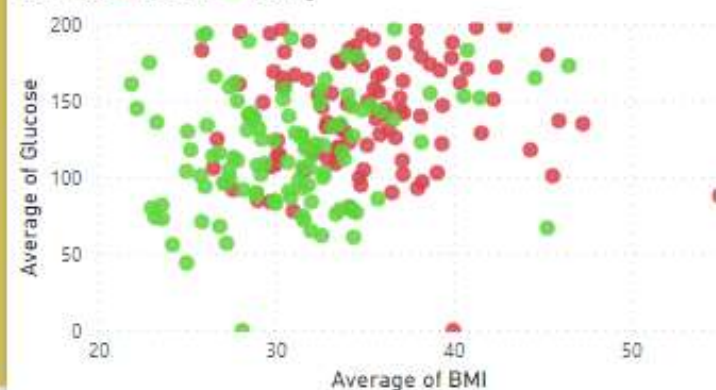
Pregnancies vs Skinthickness

Diabetes ● Diabetic ● Healthy

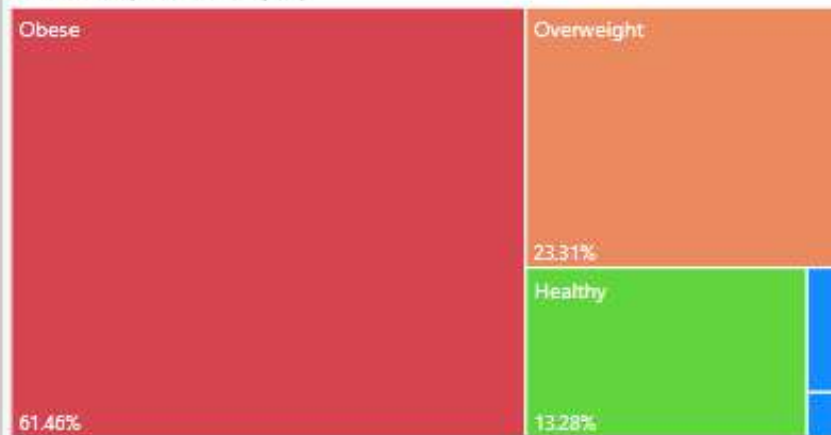


BMI vs Glucose

Diabetes ● Diabetic ● Healthy



Glucose by BMI Category



20.54

Average of SkinThickness

120.89

Average of Glucose

79.80

Average of Insulin

0.47

Average of DiabetesPedigr...