

Credit Card Transaction Report

Revenue
55M

Interest
8M

Transaction
45M

Trans-count
656K

Blue

Gold

Platinum

Silver

week_start_date

01 January 2023

Q2

Q3

Q1

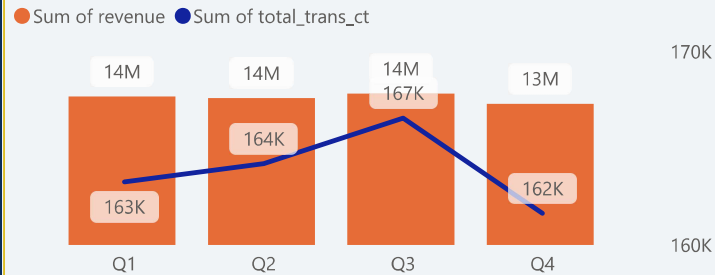
Q4

F

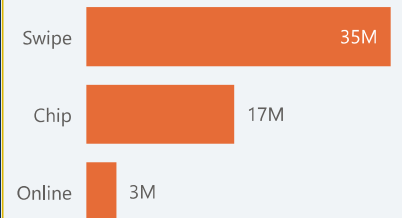
M

card_category	Sum of revenue	Sum of total_trans_amt	Sum of interest_earned
Blue	46139398	36957875	6495888
Gold	2454072	2024078	373784
Platinum	1135608	953314	161629
Silver	5586332	4586746	812081
Total	55315410	44522013	7843382

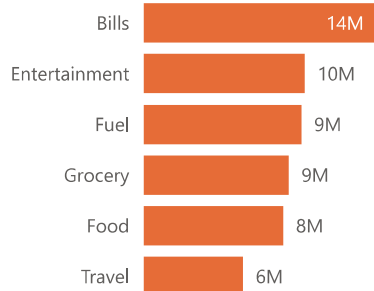
QTR Revenue and total Transaction count



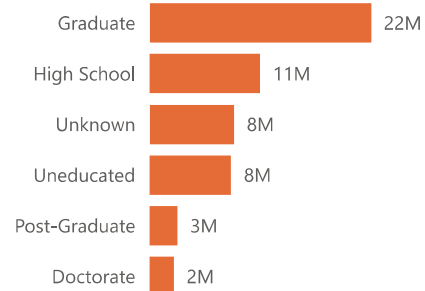
Revenue by use_chip



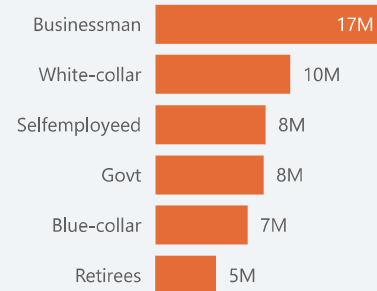
Revenue by expenditure type



Revenue by Education level



Revenue by Customer job



Revenue by Card category

