



COVID DASHBOARD

dateRep

Pays

cases

528 025

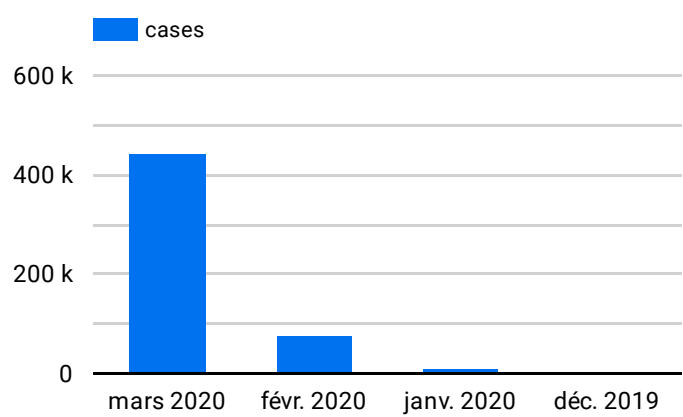
deaths

23 672

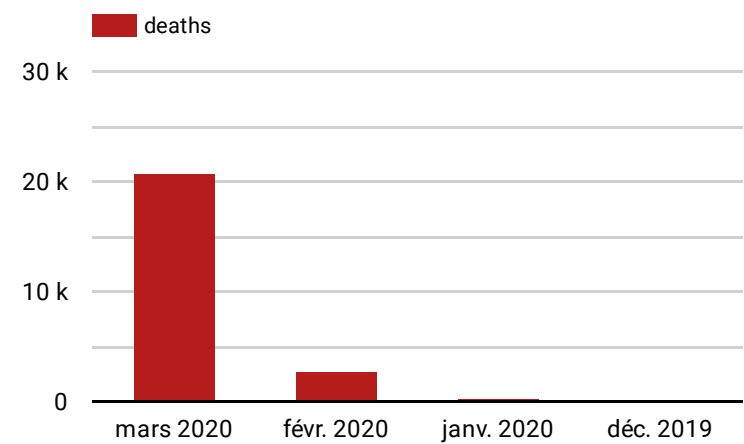
death_rate

4,48 %

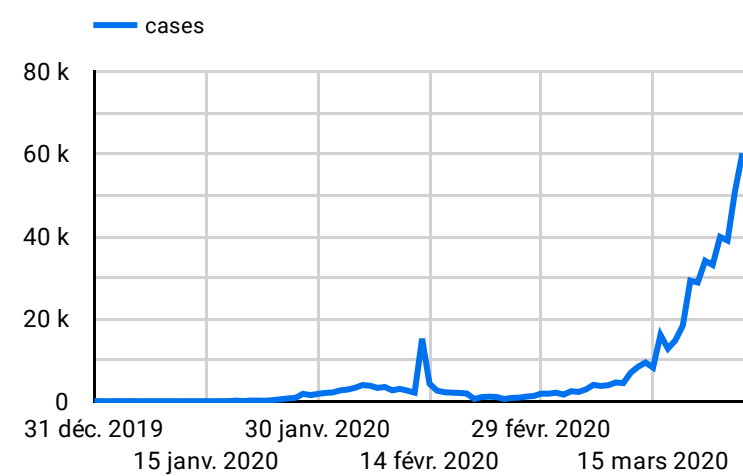
Nombre total de cas par mois



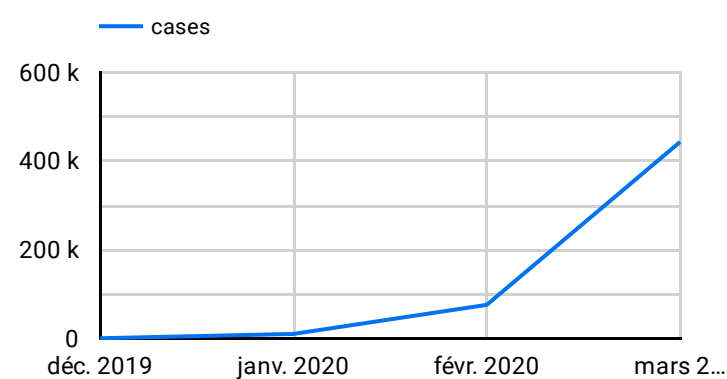
nombre total de morts par mois



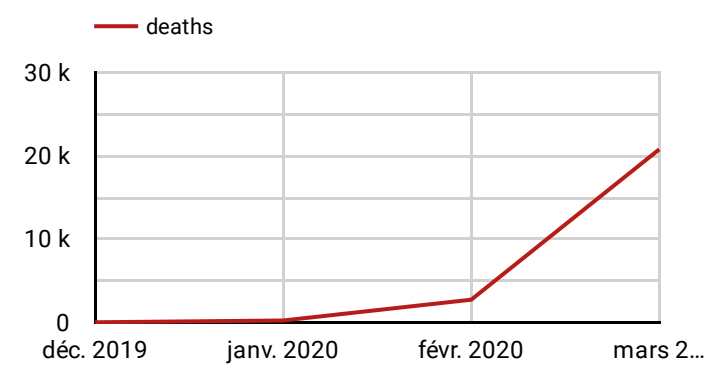
Tendance des cas par jour



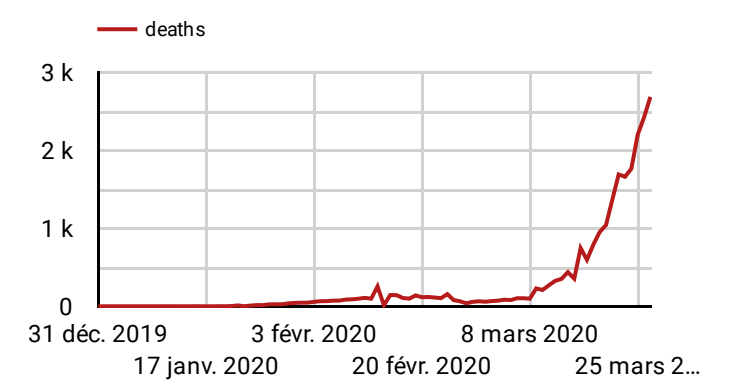
Cumul des cas par jour



Cumul des morts par jour



Evolution des morts par jour



Top 10 des pays qui ont cumulé le plus de cas

	countriesAndTerritories	cases
1.	United_States_of_America	85 991
2.	China	82 079
3.	Italy	80 539
4.	Spain	56 188
5.	Germany	42 288
6.	Iran	29 406
7.	France	29 155
8.	United_Kingdom	11 658
9.	Switzerland	10 714
10.	South_Korea	9 332

Top 10 des pays qui ont cumulé le plus de morts

	countriesAndTerritories	deaths
1.	Italy	8 165
2.	Spain	4 089
3.	China	3 298
4.	Iran	2 234
5.	France	1 696
6.	United_States_of_America	1 296
7.	United_Kingdom	578
8.	Netherlands	434
9.	Germany	253
10.	Belgium	220