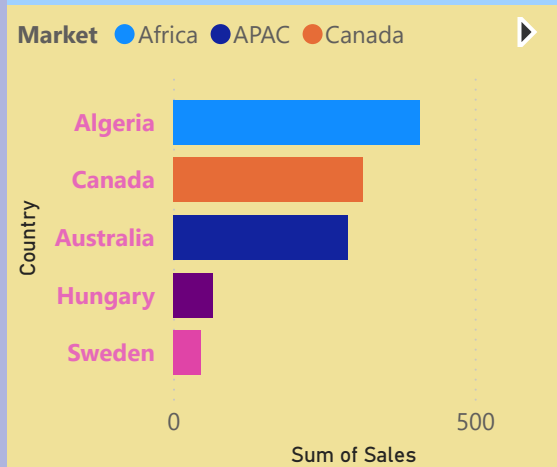


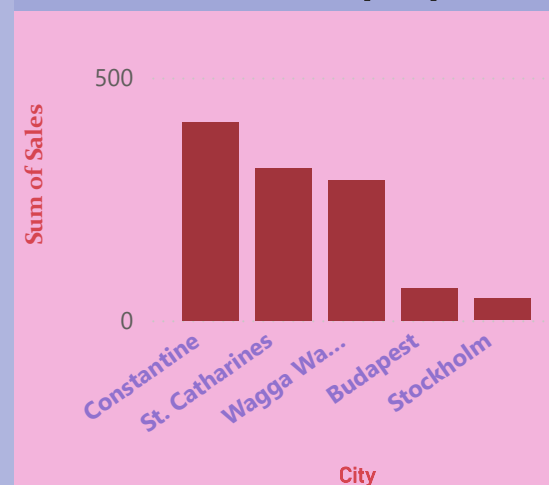
SALES REPORT

Sum of Sales by Country and Market

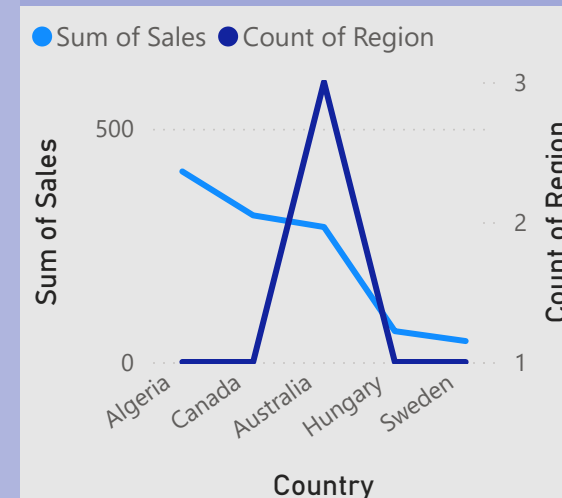


Country	Sum of Sales	Market
Sweden	44.87	EU
Hungary	66.12	EMEA
Canada	314.22	Canada
Australia	289.28	APAC
Algeria	408.30	Africa
Total		1,122.78

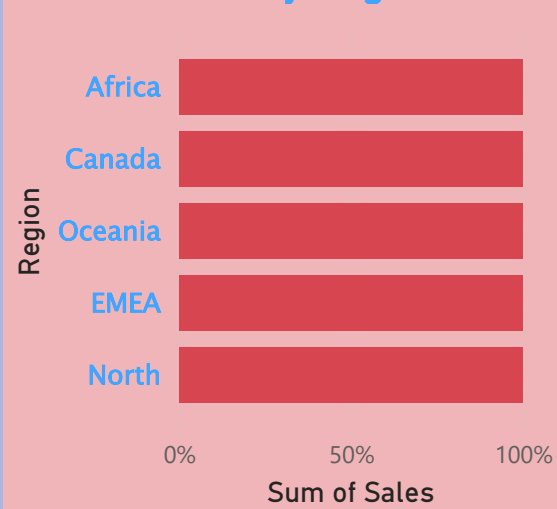
Sum of Sales by City



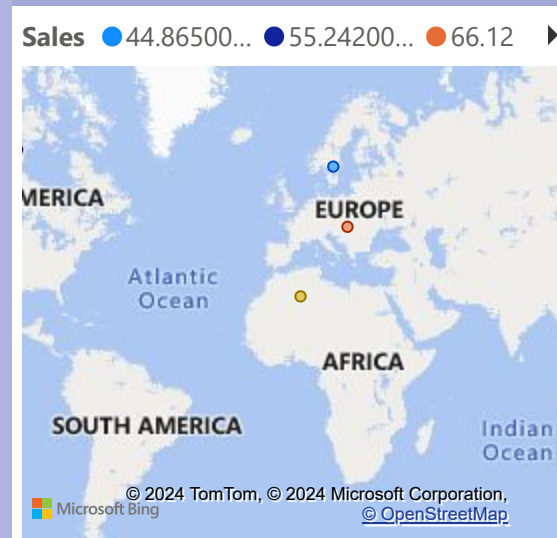
Sum of Sales and Count of Region by Country



Sum of Sales by Region

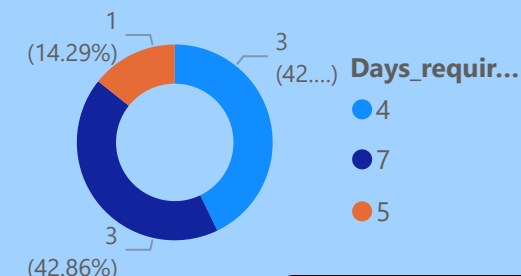


Country and Sales



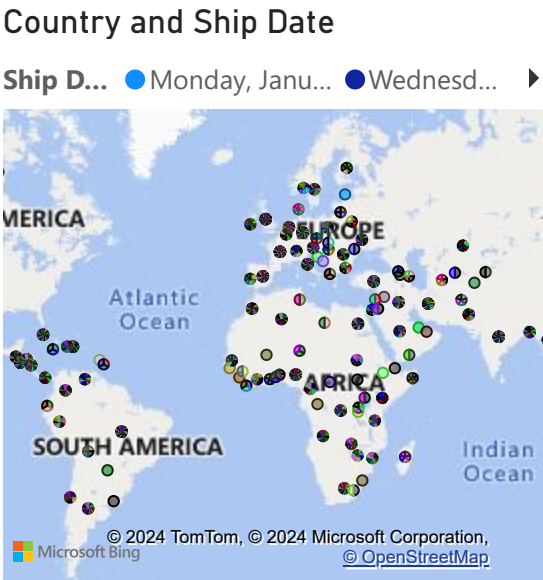
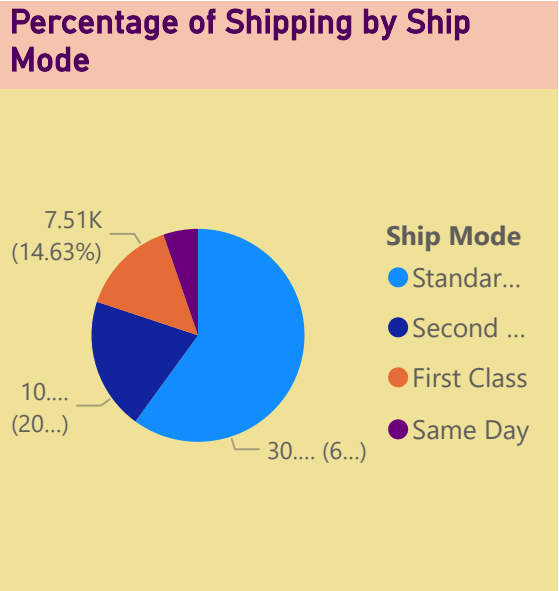
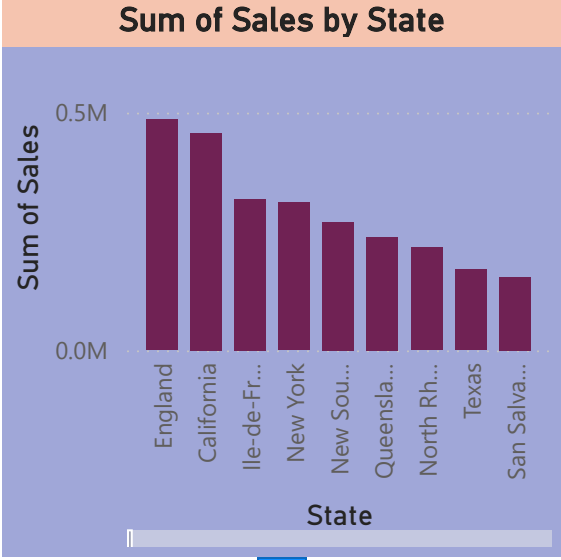
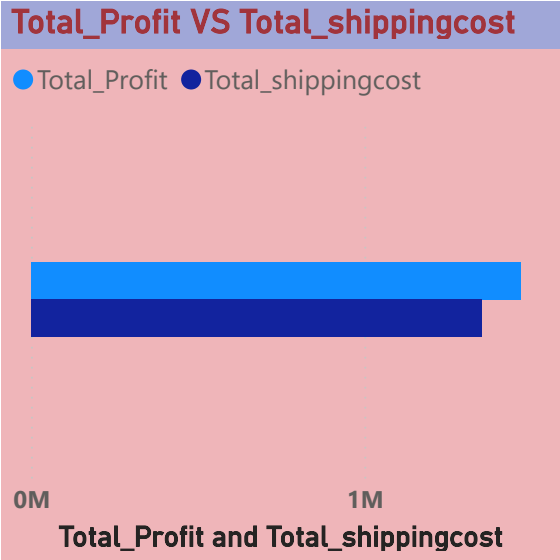
City	Sum of Sales
Constantine	408.30
St. Catharines	314.22
Wagga Wagga	289.28
Budapest	66.12
Stockholm	44.87
Total	1,122.78

Count of Product Name by Days_required



NEXT PAGE





Country	Category
Afghanistan	Furniture
Afghanistan	Office Supplies
Afghanistan	Technology
Albania	Furniture
Albania	Office Supplies
Albania	Technology
Algeria	Furniture
Algeria	Office Supplies
Algeria	Technology
Angola	Furniture
Total	

State	Sum of Sales
Abia	1,064.12
Abruzzi	6,723.75
Abuja Capital Territory	38.02
Aceh	337.51
Acre	701.98
Ad Dawhah	6,049.80
Adamaoua	774.09
Adamawa	186.11
Adana	5,463.72
Adiyaman	502.50
Total	12,642,501.91

Ship Mode	Count of Ship Mode
Standard Class	30775
Second Class	10309
First Class	7505
Same Day	2701
Total	51290

PREVIOUS PAGE

