



Formação Power BI Analyst

Desafio de Projeto da DIO

Sales Report

Selecione a data:

01/09/2013



01/12/2014



118,73 Mi

Total de vendas

1,13 Mi

Unidades vendidas

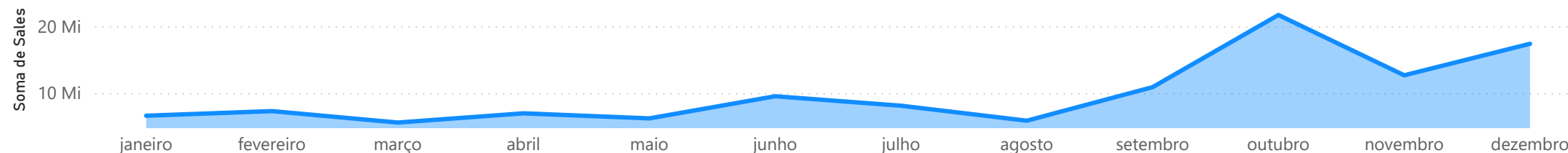
9,21 Mi

Descontos

101,83 Mi

Soma de COGS

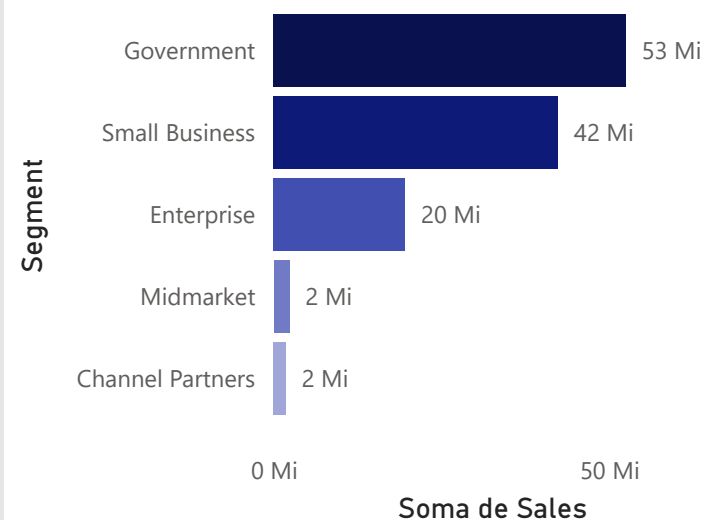
Soma de Sales por Mês



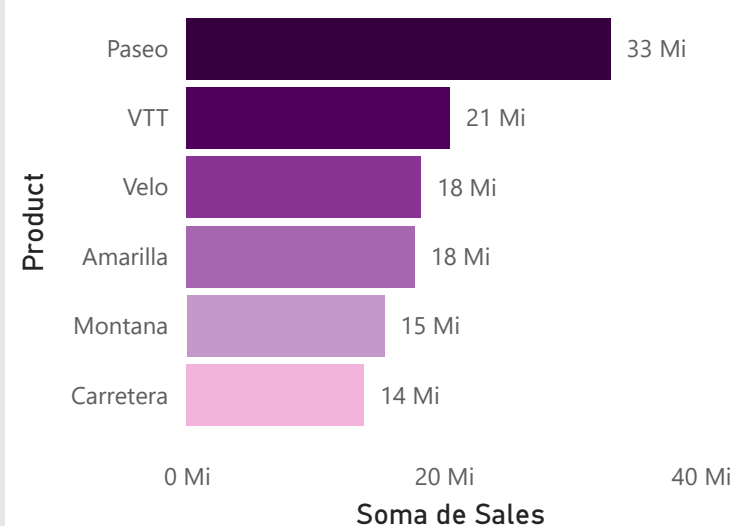
Venda por Segmento

Bar Chart

Donut Chart



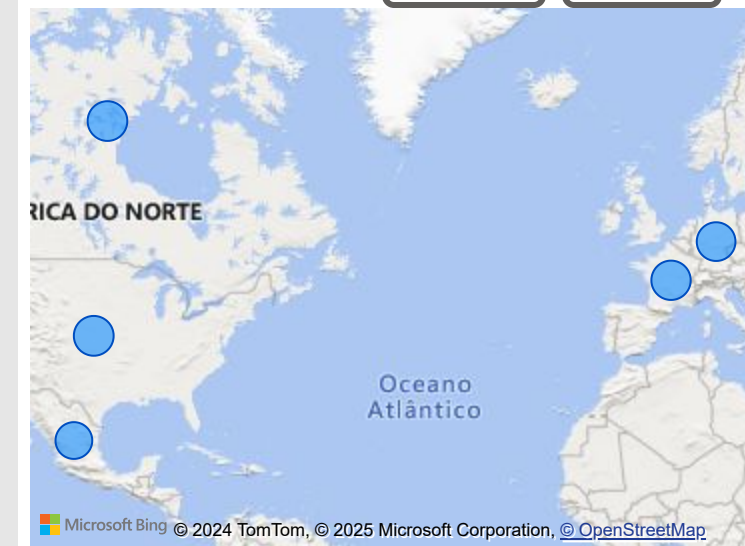
Sales x Product



Vendas por Pais

Treemap

Map Chart





Formação Power BI Analyst

Desafio de Projeto da DIO

Report de lucro detalhado

2013

2014

Ano

2014

Country

Soma de Profit
16.893.702,26

2013
3.878.464,51

2014
13.015.237,75

Canada
2.725.557,11

France
2.969.688,61

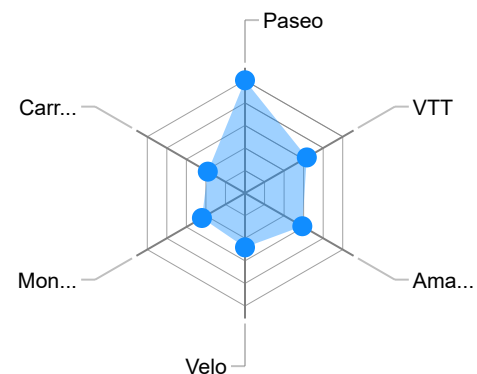
Germany
2.562.169,35

Mexico
2.314.852,85

United States of Ameri...
2.442.969,84

Soma de Profit por Product

Axis ● Soma de Profit



Soma de Profit por Segment

Government

Small Business

Channe... M...

Soma de Profit por Trimestre

● Aumentar ● Diminuir ● Total

