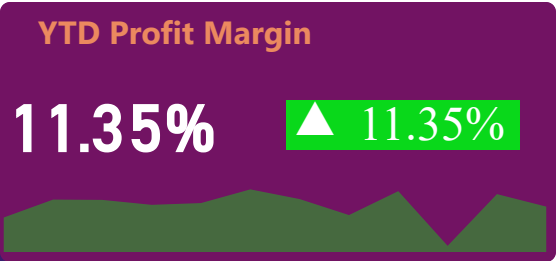



# E-COMMERCE SALES DASHBOARD

Consumer

Corporate

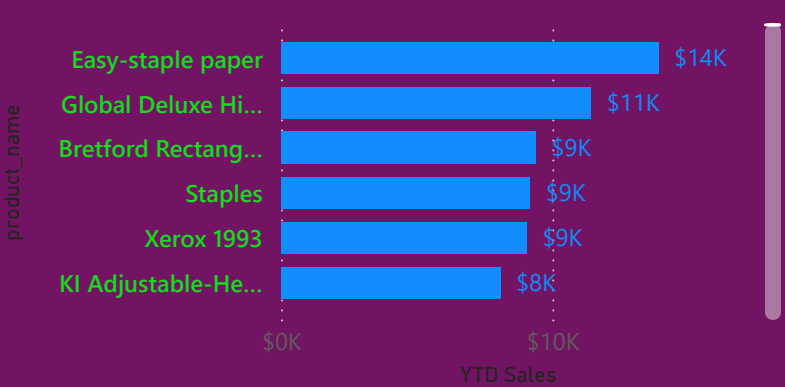
Home Office



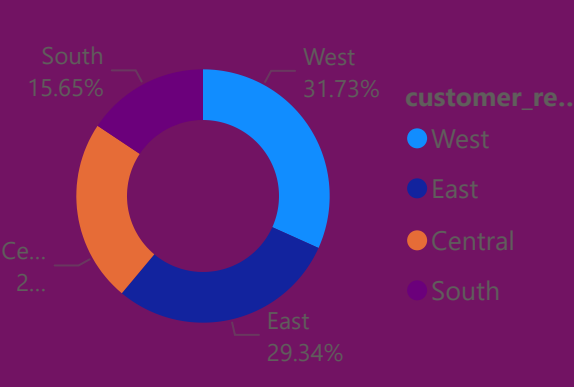
Sales By Category

Category	YTD Sales	PYD Sales	YoY Sales	Trend
Furniture	\$0.45M	\$0.43M	3.23%	▲
Technology	\$0.40M	\$0.40M	1.20%	▲
Office Supplies	\$1.21M	\$1.27M	-4.67%	▼
Total	\$2.06M	\$2.10M	-1.93%	▼

Top Product By YTD Sales

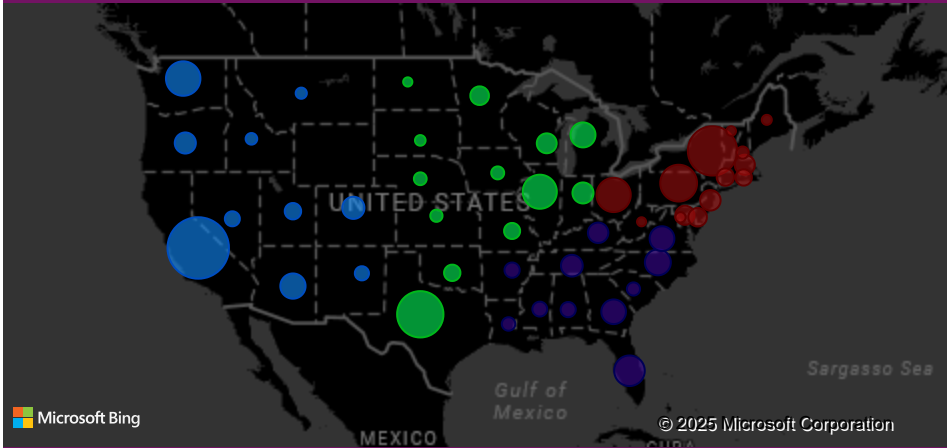


YTD Sales by Region

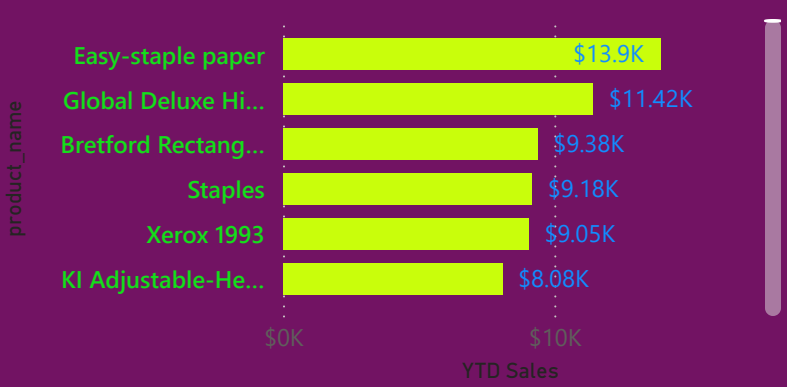


Sales by State

customer\_region ● Central ● East ● South ● West



Bottom Product By YTD Sales



YTD Sales by Shipping Type

