

Credit Card Transaction Report

Q1

Q3

Q2

Q4

Dynamic_Week_Start_Date

All

Revenue

1M

Interest

1M

Tra. Amount

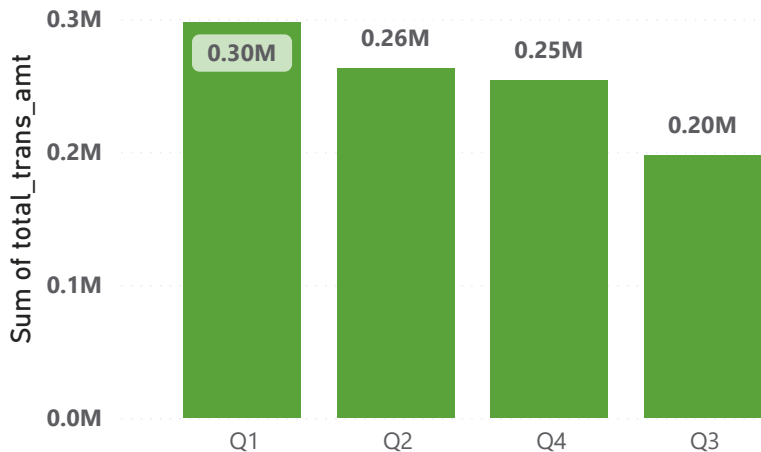
12K

Interest

139....

card_category	Sum of Revenue	Sum of total_trans_amt	Sum of interest_earned
Blue	1049214	882874	118,284.88
Gold	79610	67284	10,971.00
Silver	72777	60850	9,841.70
Total	1201601	1011008	139,097.58

Revenue Of Total Transaction



F

M

Silver

Blue

Gold

High

Low

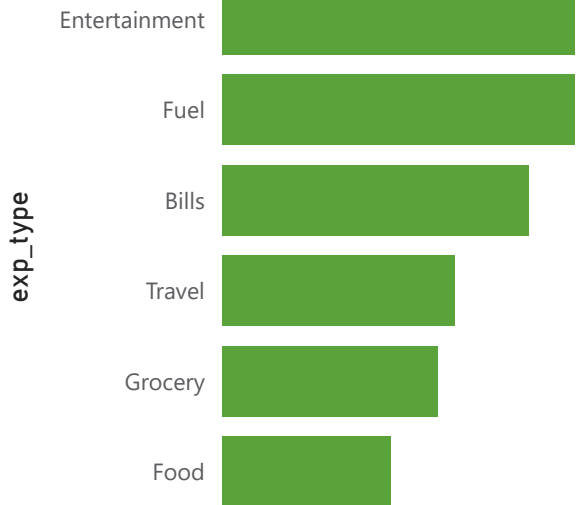
Med

Employeement

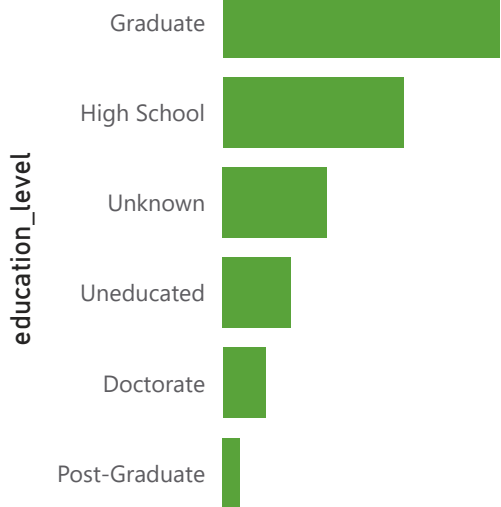
Swipe
Chip
Online



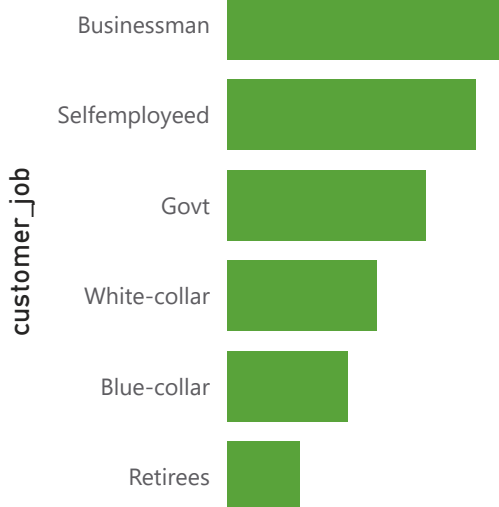
Sum of Revenue by exp_type



Education Qualifiaction



Employeement



Empenditure

Blue
Gold
Silver



Quick measure