

HR ANALYTICS DASHBOARD

Education
All

Department
All

Employee Count

1,470

Attrition Count

237

Attrition rate

16.12%

Active employee

1,233

Avg. Age

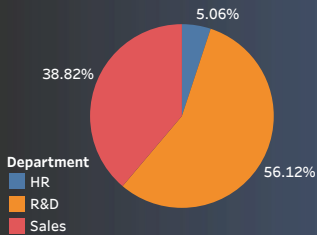
37

Attrition by gender

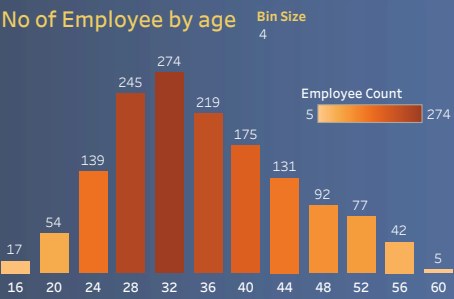
15

150

Department wise attrition




No of Employee by age



Job Satisfaction Rate

Job Role	Job Satisfaction				Grand To..
	1	2	3	4	
Healthcare Rep..	26	19	43	43	131
Human Resourc..	10	16	13	13	52
Laboratory Tec..	56	48	75	80	259
Manager	21	21	27	33	102
Manufacturing ..	26	32	49	38	145
Research Direc..	15	16	27	22	80
Research Scien..	54	53	90	95	292
Sales Executive	69	54	91	112	326
Sales Represen..	12	21	27	23	83
Grand Total	289	280	442	459	1,470

Education field wise attrition



Attrition Rate by gender for different age group

