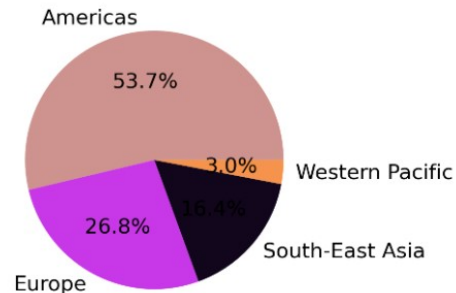


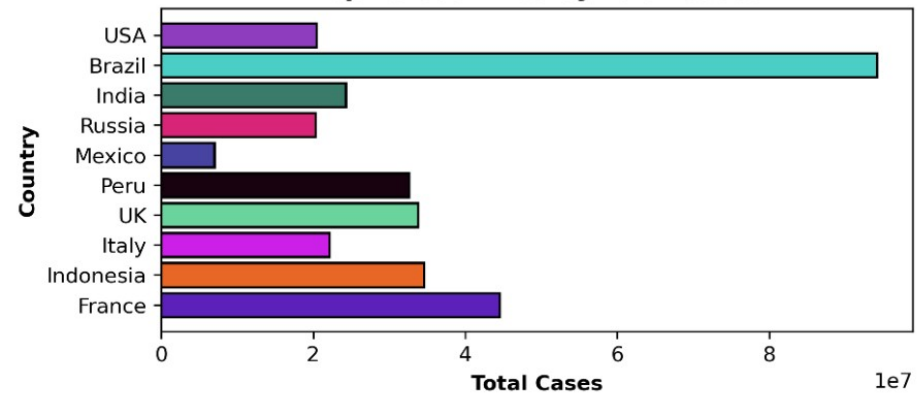
PANDEMIC CASES AROUND THE WORLD DASHBOARD

Ajah Stephen Chidi

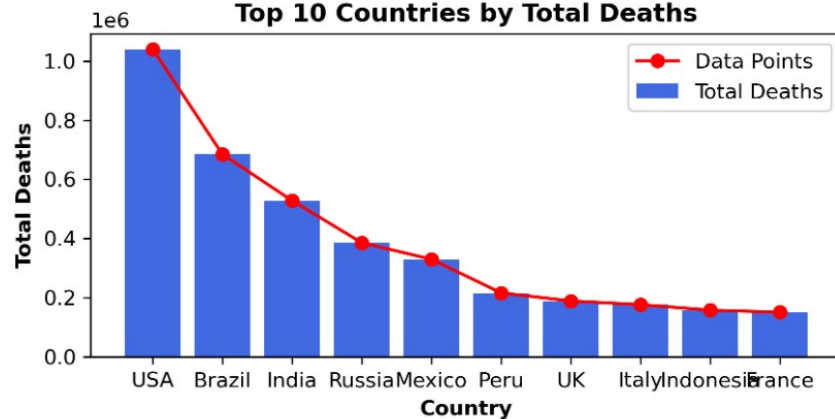
Proportion of Total Deaths by Region



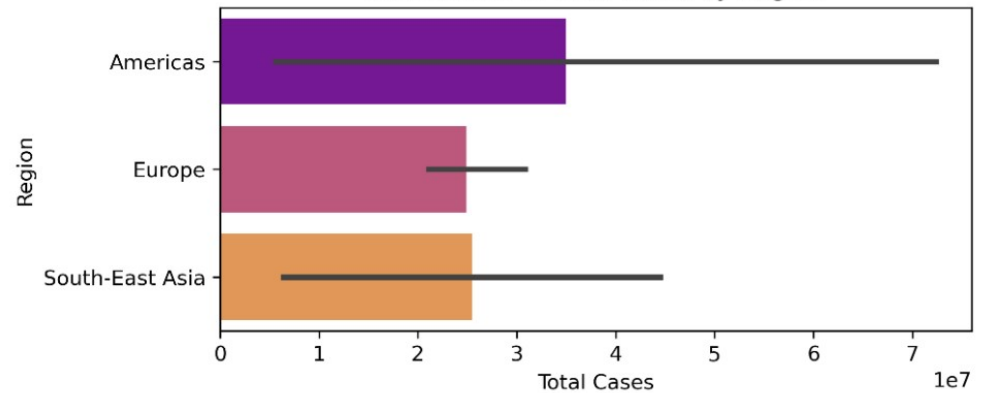
Top 10 Countries by Total Cases



Top 10 Countries by Total Deaths



Distribution of Total Cases by Region



Summary Report

The Dashboard above shows the PANDEMIC CASES from various countries and regions around the world.

Regions like the Americas have the highest rate of Pandemic Total death of 51.1%, followed by Europe with 31.1%, and South-East Asia with 15.6%.

Also, Countries like: The United States of America (USA) have the highest rate of Pandemic Total Death and Cases, followed by Brazil, India, Russia and so on. The visualization shows the Distribution of the top 3 Regions based on the sum of Total Cases.

Additionally, The long lines extending from the top of each bar are error bars. which represents the uncertainty

or variability in the data distribution. Overall, the data emphasizes the ongoing

impact of PANDEMIC CASES on global health and highlights the importance of continued efforts to mitigate its spread.