

# Credit Card Transaction Report

Q4

Q3

Q2

Q1

Week\_Start\_Date

All

F

M

Revenue

55M

Total Interest

7.8M

Amount

44.5M

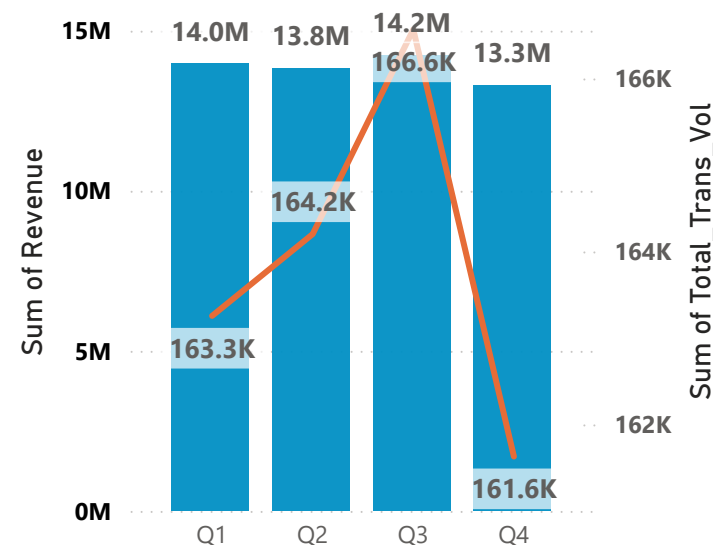
Count

656K

Card_Category	Sum of Revenue	Sum of Total_Trans_Amt	Sum of Interest_Earned
Blue	4,61,39,397.74	36957875	64,95,887.74
Silver	55,86,332.28	4586746	8,12,081.28
Gold	24,54,072.16	2024078	3,73,784.16
Platinum	11,35,608.05	953314	1,61,629.05
Total	5,53,15,410.23	44522013	78,43,382.23

QTR Revenue and total trans count

Sum of Revenue Sum of Total\_Trans\_Vol



Silver

Blue

Gold

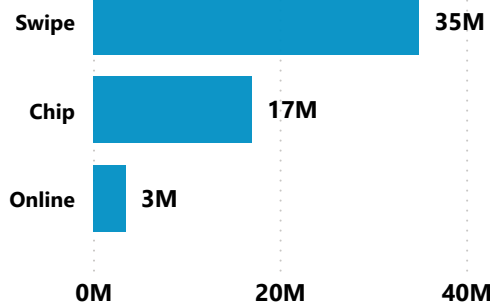
Platinum

Med

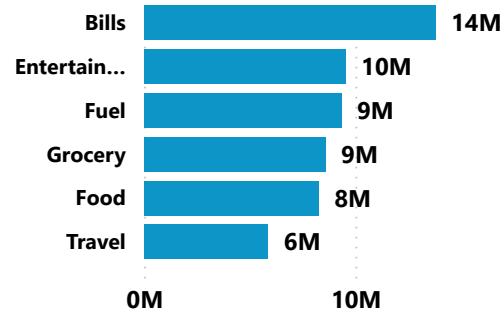
Low

High

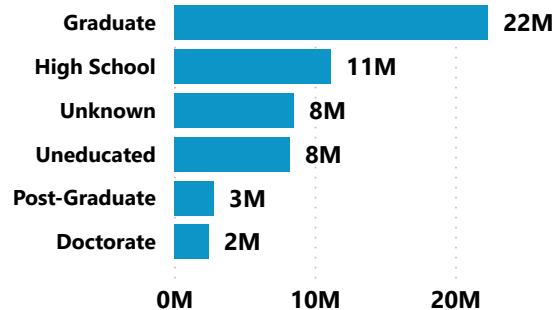
Revenue by Use Chip



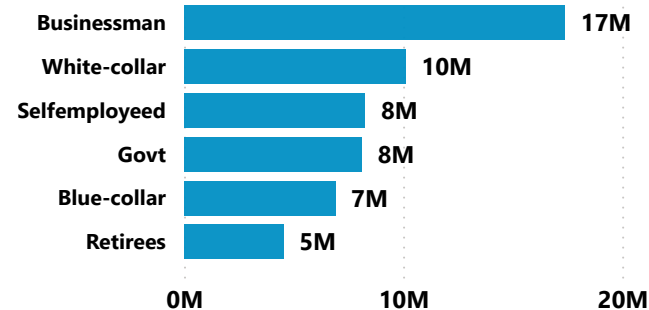
Revenue by Expenditure Type



Revenue by Education Level



Revenue by Customer Job



Revenue by Card Category

