



Filter Panel

- Item Type
- All
- Outlet Type
- All
- Outlet Location Type
- All



\$1.2M

TOTAL SALES



\$141

AVERAGE SALES



9K

NO OF ITEM



3.92

AVERAGE RATING



TOTAL SALES

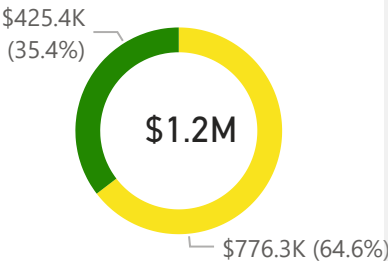
AVERAGE SAL...

NO OF ITEM

AVERAGE RAT...

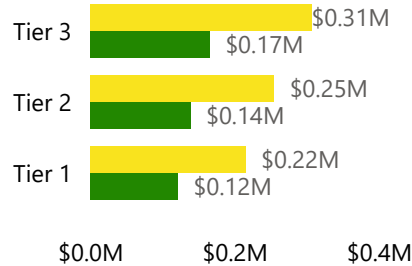
Fat Content

Low Fat Regular

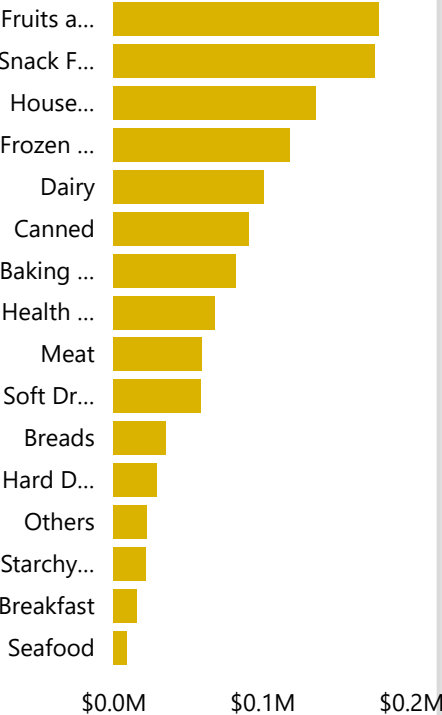


Fat Content by Outlet

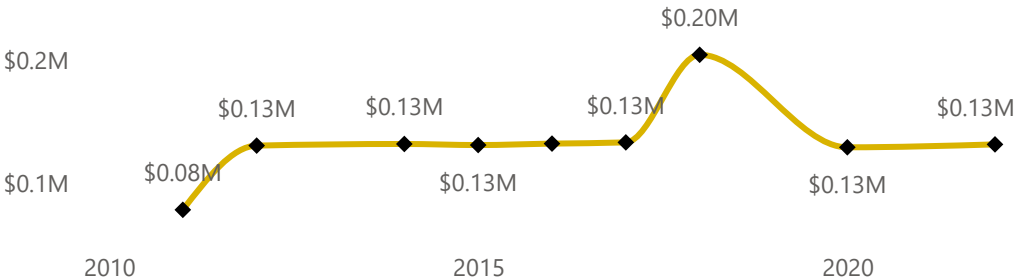
Low Fat Regular



TOTAL SALES by Item Type

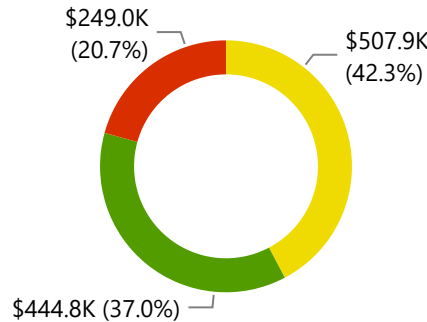


TOTAL SALES by Outlet Establishment Year

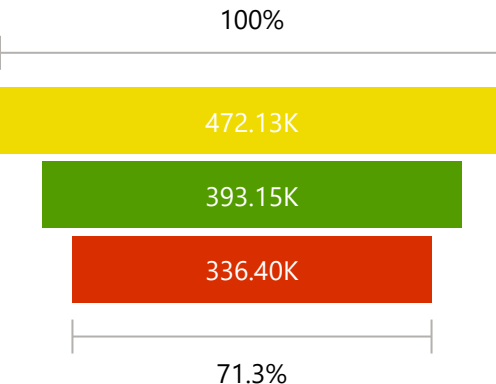


Outlet Size

Medium Small High



Sales by Outlet Location Type



Outlet Type	TOTAL SALES	NO OF ITEM	AVERAGE SALES	AVERAGE RATING	Sum of Item Visibility
Grocery Store	\$151.9K	1083	\$140	3.93	113.57
Supermarket Type1	\$787.5K	5577	\$141	3.92	338.65
Supermarket Type2	\$131.5K	928	\$142	3.93	56.62
Supermarket Type3	\$130.7K	935	\$140	3.91	54.80
Total	\$1,201.7K	8523	\$141	3.92	563.64