

# Blinkit

India's last minute app

## Filter Panel

### Outlet Location Type

All

### Outlet Size

All

### Item Type

All

By Ajay Landge

\$1.20M

TOTAL SALES



\$141

AVERAGE SALES



8523

NO. OF ITEM



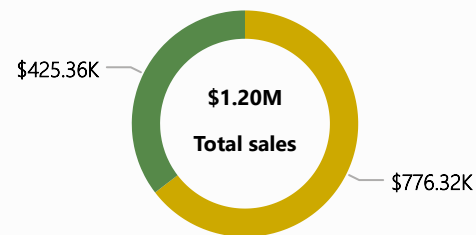
3.9

RATING



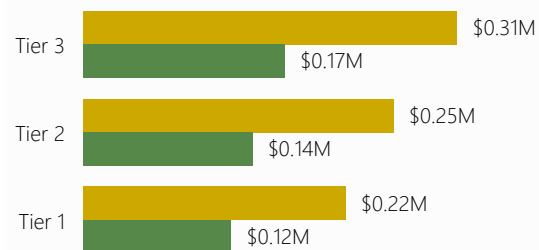
## FAT CONTENT

Low Fat Regular

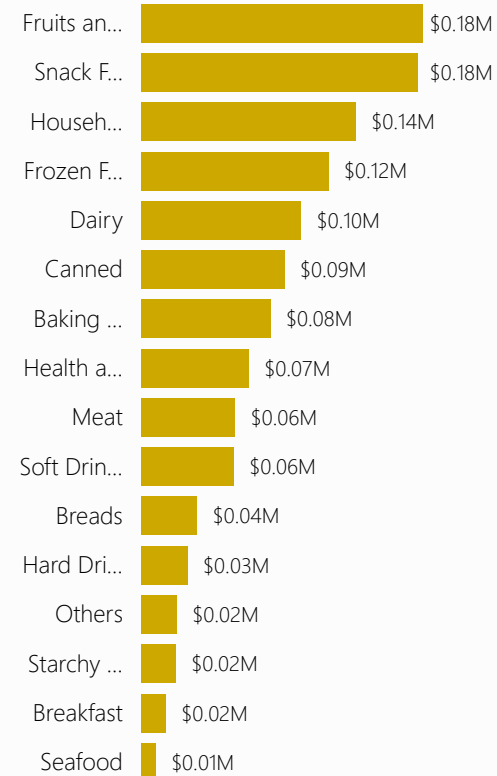


## FAT BY OUTLET

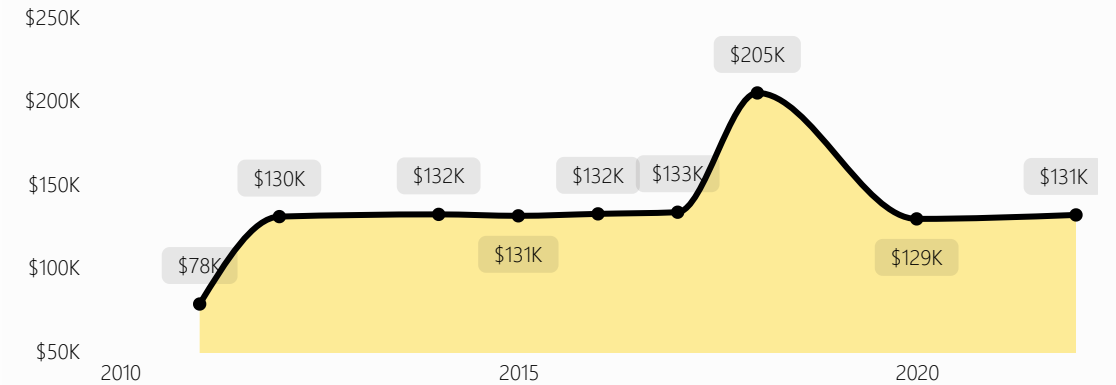
Low Fat Regular



## ITEM TYPE

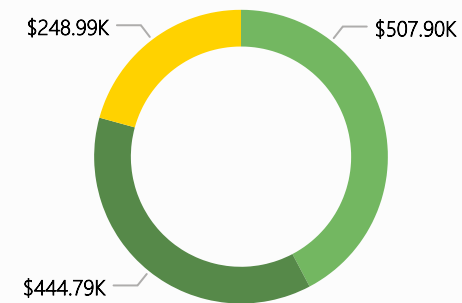


## OUTLET ESTABLISHMENT

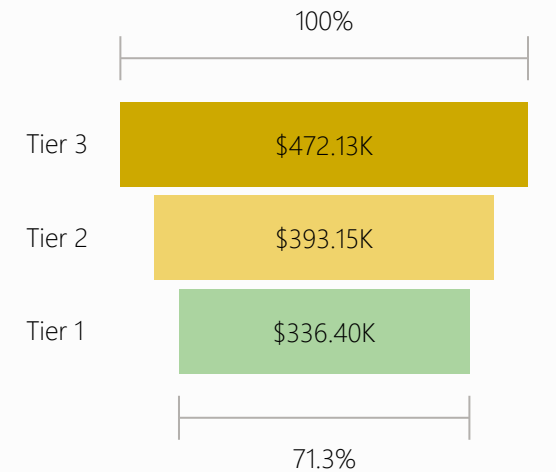


## OUTLET SIZE

Medium Small High



## OUTLET LOCATION



## OUTLET TYPE

Outlet Type	Total sales	Avg sales	No. of Item	Rating	Item Visibility
Grocery Store	\$151.94K	\$140	1083	4	113.57
Supermarket Type1	\$787.55K	\$141	5577	4	338.65
Supermarket Type2	\$131.48K	\$142	928	4	56.62
Supermarket Type3	\$130.71K	\$140	935	4	54.80