

Super Store Sales Dashboard

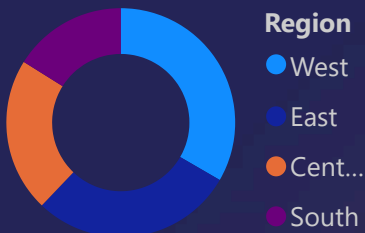
Central

East

South

West

Sales by Region



Sales

1.6M

Profit

175K

Orders

22K

Ship Days

4

Sales By Monthly

Year ● 2019 ● 2020

0.2M

0.0M

January February March April May June July August September October November December

Sales by Ship Mode

Standard ...

0.33M

Second C...

0.11M

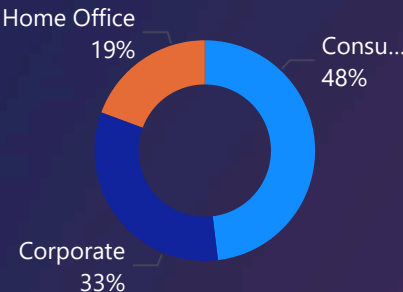
First Class

0.08M

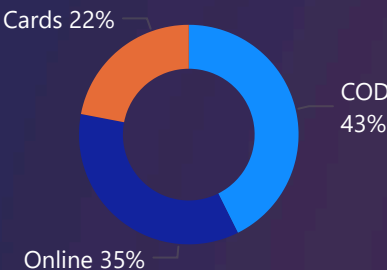
Same Day

0.03M

Sales by Segment



Sales by Payment Mode



Profit By Monthly

Year ● 2019 ● 2020

20K

0K

January February March April May June July August September October November December

Sales by Category

Office Su...

0.64M

Technology

0.47M

Furniture

0.45M

Sales by SubCategory

Phones

0.20M

Chairs

0.18M

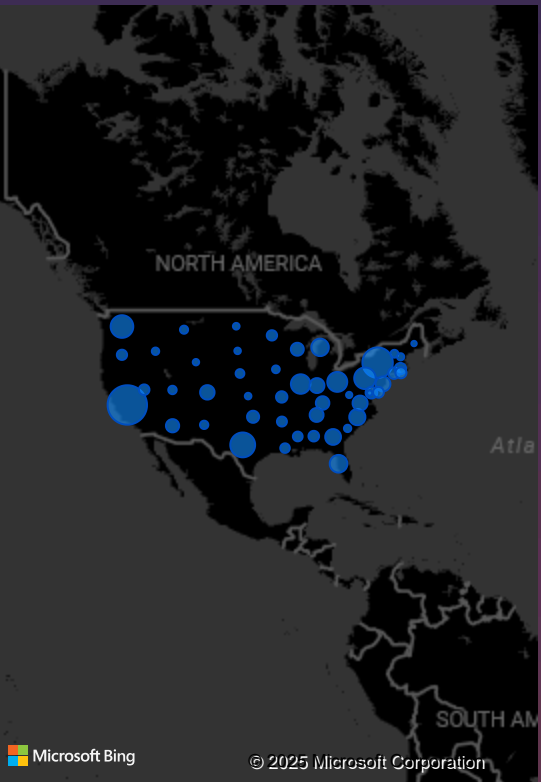
Binders

0.17M

Storage

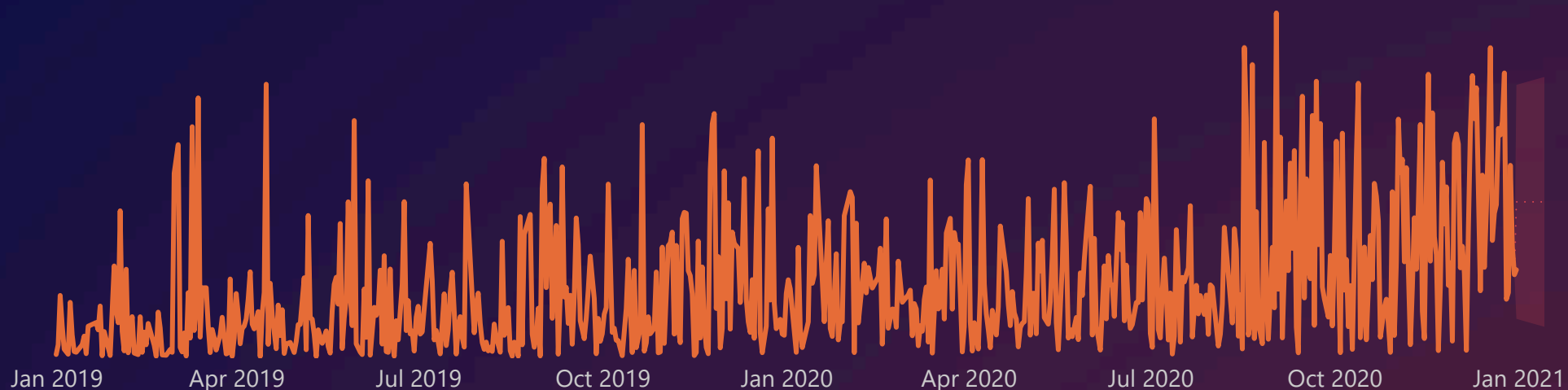
0.15M

Profit And Sales By State



SuperStore Sales Forecast - 15 Days Forecast

Sales Forecast - 15 Days



Sales Forecast - 15 Days



Sales by States

