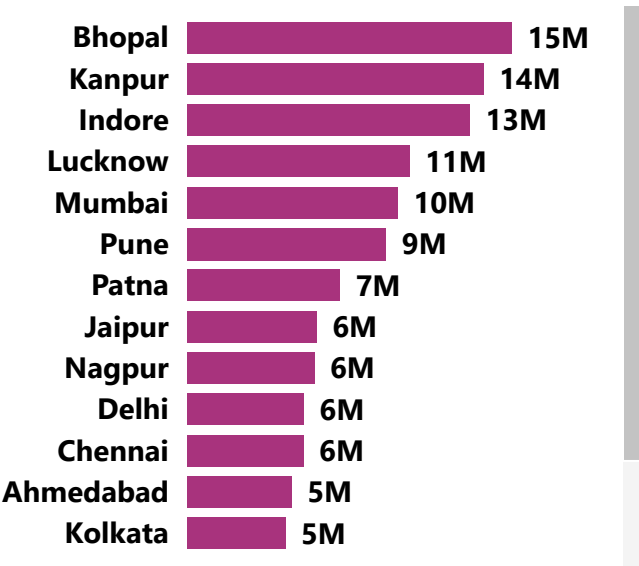


Sales Analysis

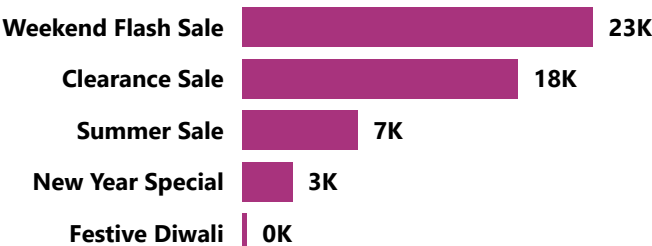
Sales by City



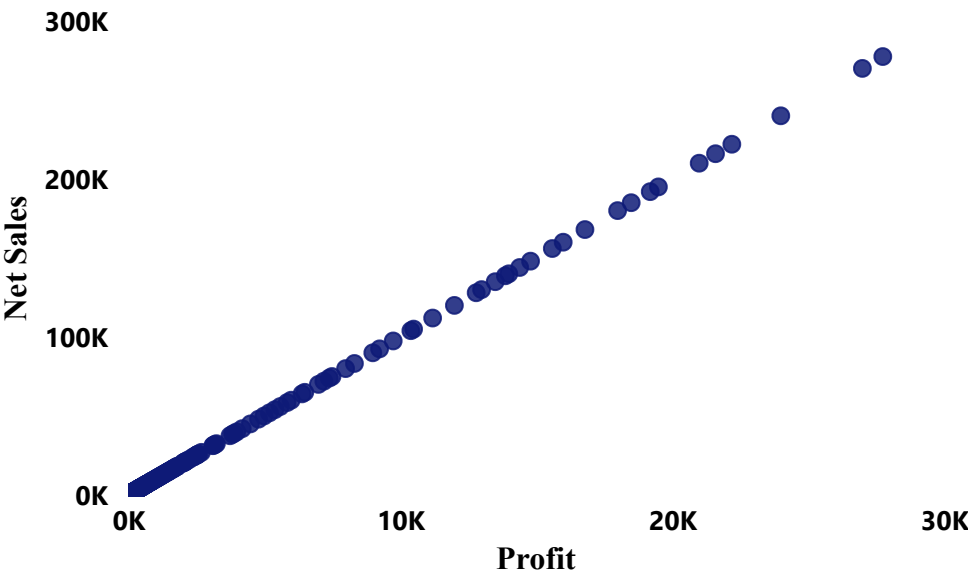
3.51K

Number of Order

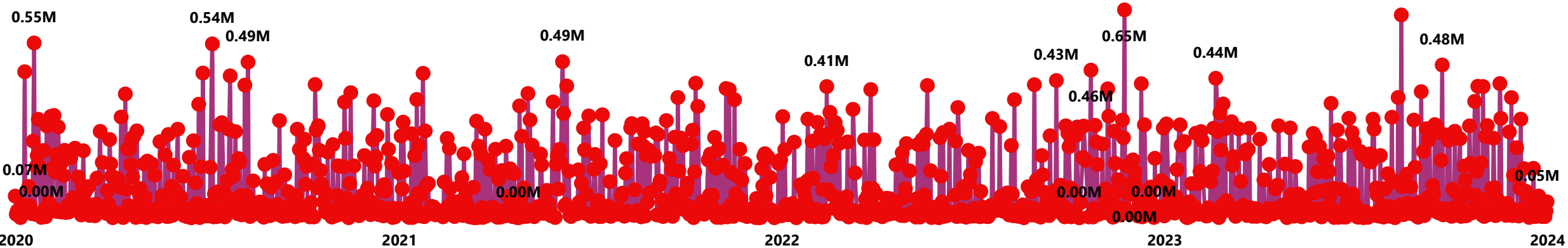
Average of Discount Value by Promotion



Profit V/s Net Sales



Sales Trends By Period

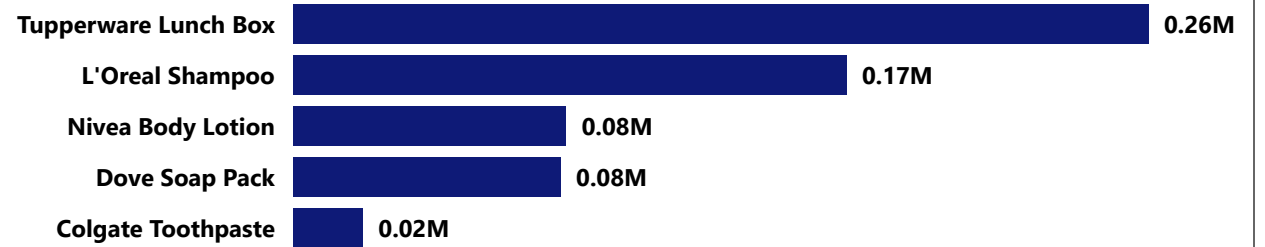


Top/Bottom 5 Analysis

Top 5 Product by Sales



Bottom 5 Product by Sales




Top 5 Product by Quantity



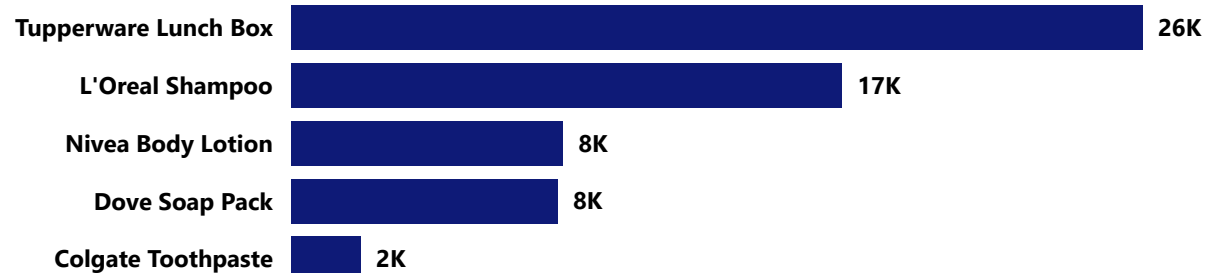
Bottom 5 Product by Quantity



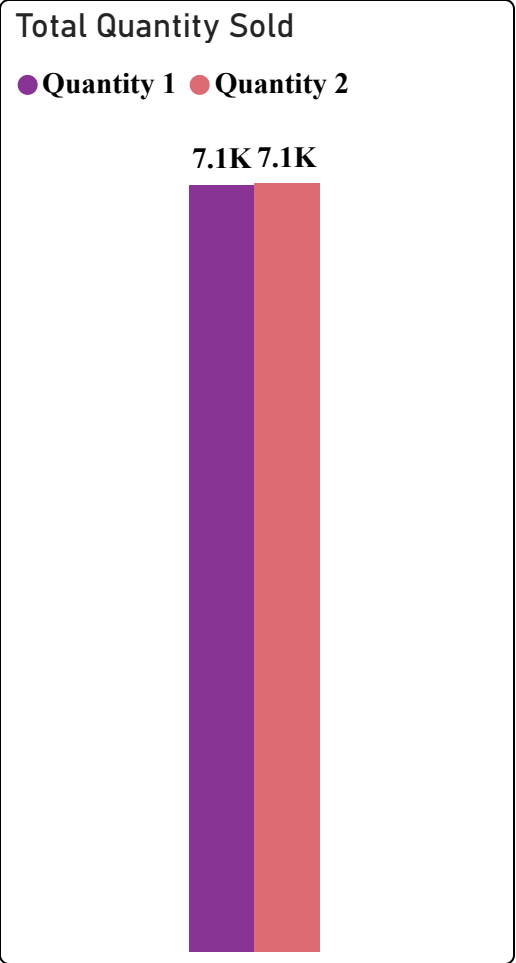
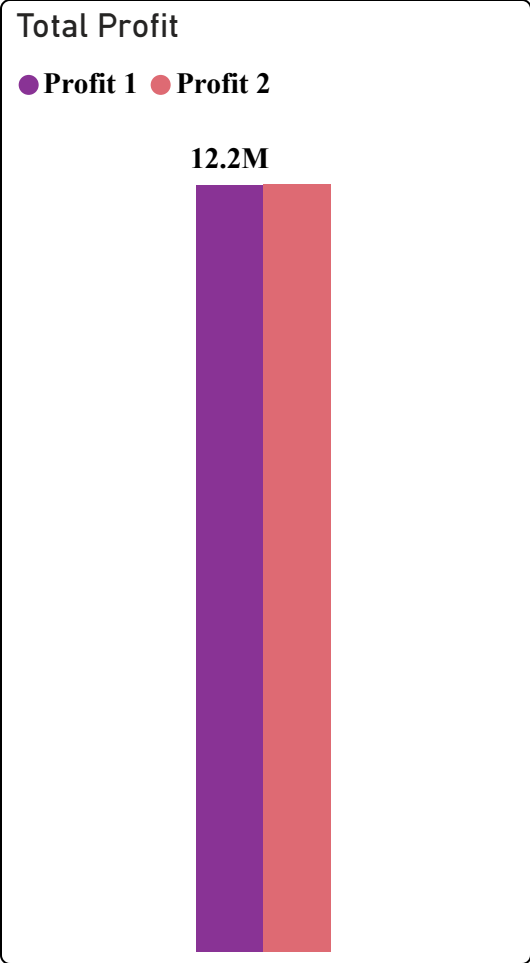
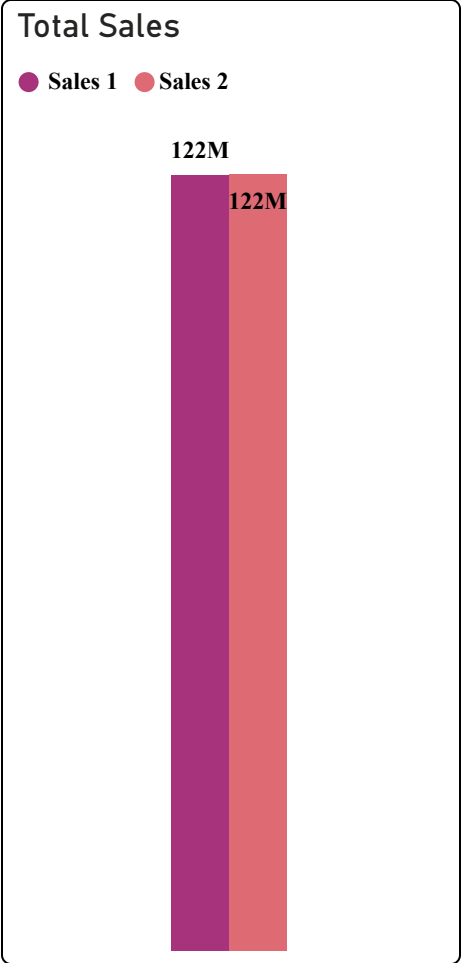
Top 5 Product by Profit



Bottom 5 Product by Profit



Comparison Sales/Profit/Quantity



Date filter 1 ▼

1/8/2020

12/31/2024

Date filter 2 ▼

1/1/2020

12/31/2024

Edit Interaction

Date Filter 1

1/10/2020

1/1/2024

Date Filter 2

1/1/2020

1/1/2024







Table Visual

Date

All

Customer Name

All

Product Name

All

Promotion Name

All

CustomerID	Order ID	Product ID	PromotionID	Date (dd/mm/yyyy)	Discount Value	Discount Percentage	Net Sales	Price per unit	Profit	Total Sales	Units Sold
1	29	P018	0	30 January 2020	0.00	0	2,299.00	2299	229.90	2299	1
1	59	P011	0	11 February 2020	0.00	0	4,497.00	1499	449.70	4497	3
1	87	P010	0	28 February 2020	0.00	0	4,398.00	2199	439.80	4398	2
1	160	P017	0	07 March 2020	0.00	0	20,998.00	10499	2,099.80	20998	2
1	207	P012	0	17 March 2020	0.00	0	5,998.00	2999	599.80	5998	2
1	222	P002	PR001	20 April 2020	13,999.80	20	55,999.20	69999	5,599.92	69999	1
1	268	P010	PR001	30 April 2020	879.60	20	3,518.40	2199	351.84	4398	2
1	310	P020	PR001	02 May 2020	5,199.60	20	20,798.40	12999	2,079.84	25998	2
1	424	P020	PR001	22 May 2020	2,599.80	20	10,399.20	12999	1,039.92	12999	1
1	435	P003	0	01 June 2020	0.00	0	89,999.00	89999	8,999.90	89999	1
1	496	P013	0	02 June 2020	0.00	0	47,997.00	15999	4,799.70	47997	3
1	506	P011	0	15 June 2020	0.00	0	4,497.00	1499	449.70	4497	3
1	553	P011	0	24 June 2020	0.00	0	4,497.00	1499	449.70	4497	3
1	561	P009	0	28 June 2020	0.00	0	10,497.00	3499	1,049.70	10497	3
1	752	P030	PR004	18 July 2020	199.50	50	199.50	399	19.95	399	1
1	788	P008	0	30 July 2020	0.00	0	10,998.00	5499	1,099.80	10998	2
1	811	P020	0	01 September 2020	0.00	0	12,999.00	12999	1,299.90	12999	1
1	820	P001	0	22 October 2020	0.00	0	79,999.00	79999	7,999.90	79999	1
1	882	P016	0	07 November 2020	0.00	0	21,999.00	21999	2,199.90	21999	1

Table Relation

Customer Name

▼

☐ Aarav Singh

☐ Aditi Patel

☐ Aman Verma

☐ Ananya Mehta

☐ Aniket Sharma

☐ Anjali Rao

☐ Arjun Joshi

☐ Aryan Gupta

☐ Avni Iyer

☐ Dhruv Desai

☐ Diya Kapoor

☐ Gaurav Nair

☐ Isha Reddy

☐ Ishaan Shah

☐ Jaya Kumar

☐ Kabir Choudhary

Promotion Name

▼

☐ (Blank)

☐ Clearance Sale

☐ Festive Diwali

☐ New Year Special

☐ Summer Sale

☐ Weekend Flash Sale