

Report on a Hotel Chain business for a period of 3 months(May-July)

Filter by City

All

Filter by Room Class

All

Filter by Month

All

Revenue

1.69bn

DSRN

2,528

RevPAR

7,337

ADR

12,696

Occupancy

57.79%

Realization

75.16%

Filter by Weeks

W 19

W 20

W 21

W 22

W 23

W 24

W 25

W 26

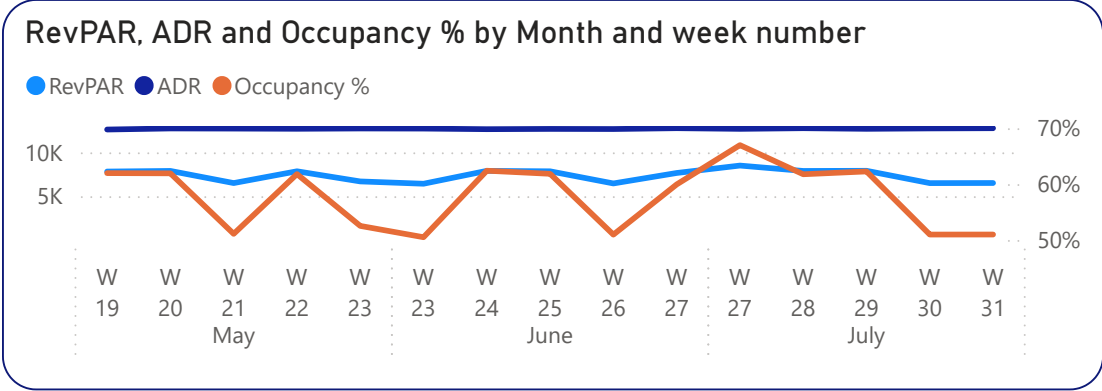
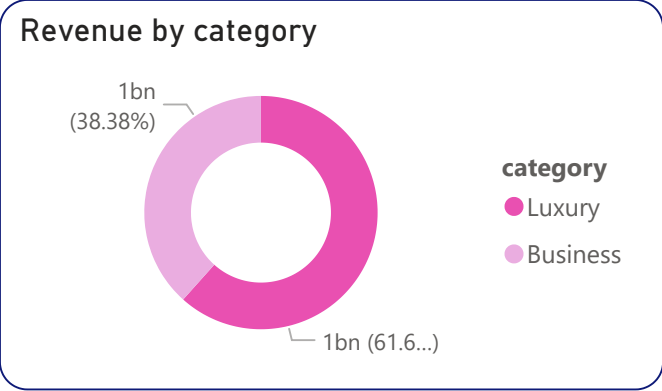
W 27

W 28

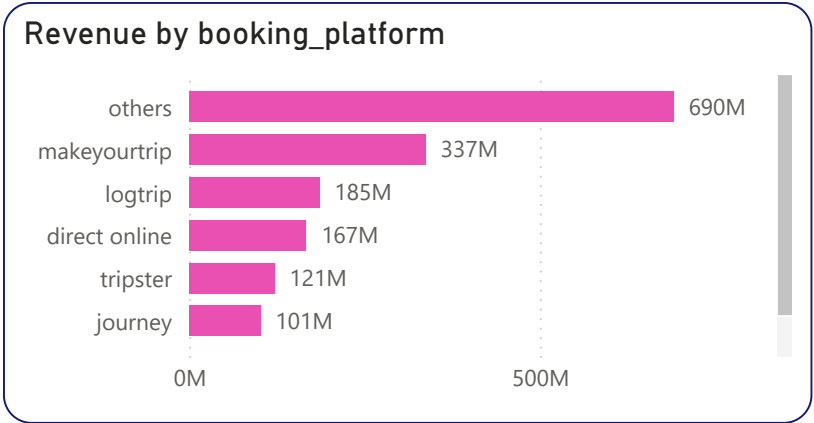
W 29

W 30

W 31

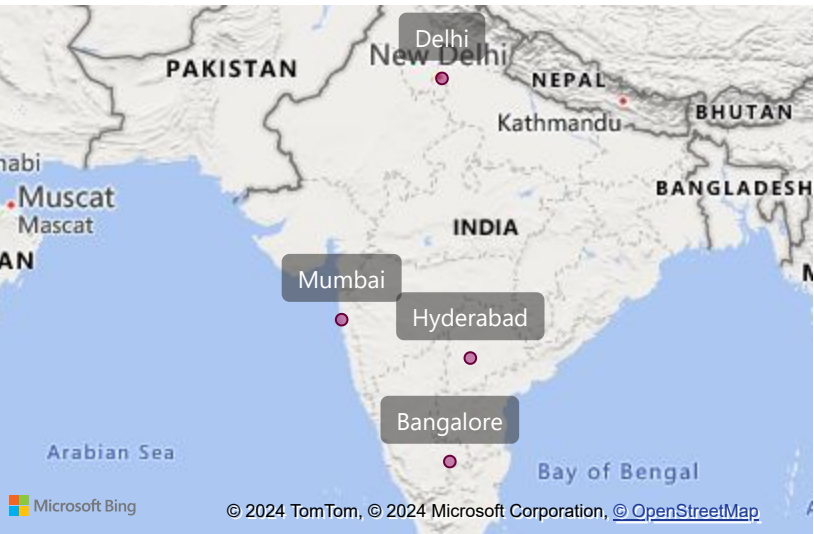


Day_type	RevPAR	Occupancy %	ADR	Revenue
Weekday	7,082.53	55.85%	12,682.41	1.16bn
Weekend	7,971.63	62.64%	12,725.49	0.52bn
Total	7,336.56	57.79%	12,695.75	1.69bn



Property_id	Property_name	City	Revenue	RevPAR	Occupancy %	ADR	DSRN	DBRN	Realization%	Cancellation%	Average rating
16559	Atliq Exotica	Mumbai	117M	10,629	65.85%	16,141	121	80	75.37%	24.63%	4.3
17563	Atliq Palace	Mumbai	100M	10,592	66.13%	16,016	104	69	75.62%	24.38%	4.2
17559	Atliq Exotica	Mumbai	93M	10,107	66.09%	15,293	101	67	75.96%	24.04%	4.3
16563	Atliq Palace	Delhi	88M	8,269	66.25%	12,480	117	78	74.81%	25.19%	4.2
17560	Atliq City	Mumbai	87M	7,763	53.07%	14,629	123	65	74.88%	25.12%	3.0
19562	Atliq Bay	Bangalore	81M	9,312	65.66%	14,183	96	63	75.71%	24.29%	4.2
19560	Atliq City	Bangalore	81M	8,965	65.53%	13,680	99	65	73.54%	26.46%	4.2
17558	Atliq Grands	Mumbai	74M	7,953	53.60%	14,839	102	55	74.33%	25.67%	3.0
17561	Atliq Blu	Mumbai	73M	9,447	66.19%	14,271	85	56	75.59%	24.41%	4.3
19561	Atliq Blu	Bangalore	72M	6,774	53.25%	12,722	117	62	75.36%	24.64%	3.0
18562	Atliq Bay	Hyderabad	68M	6,216	65.81%	9,446	121	80	75.32%	24.68%	4.3
19563	Atliq Palace	Bangalore	68M	6,768	53.42%	12,670	110	59	74.64%	25.36%	3.0
17564	Atliq Seasons	Mumbai	65M	7,397	44.57%	16,597	97	43	75.19%	24.81%	2.3
18560	Atliq City	Hyderabad	60M	6,068	66.07%	9,185	109	72	75.87%	24.13%	4.2
19559	Atliq Exotica	Bangalore	59M	6,851	53.73%	12,751	95	51	75.46%	24.54%	3.0
Total			1688M	7,337	57.79%	12,696	2,528	1,461	75.16%	24.84%	3.6

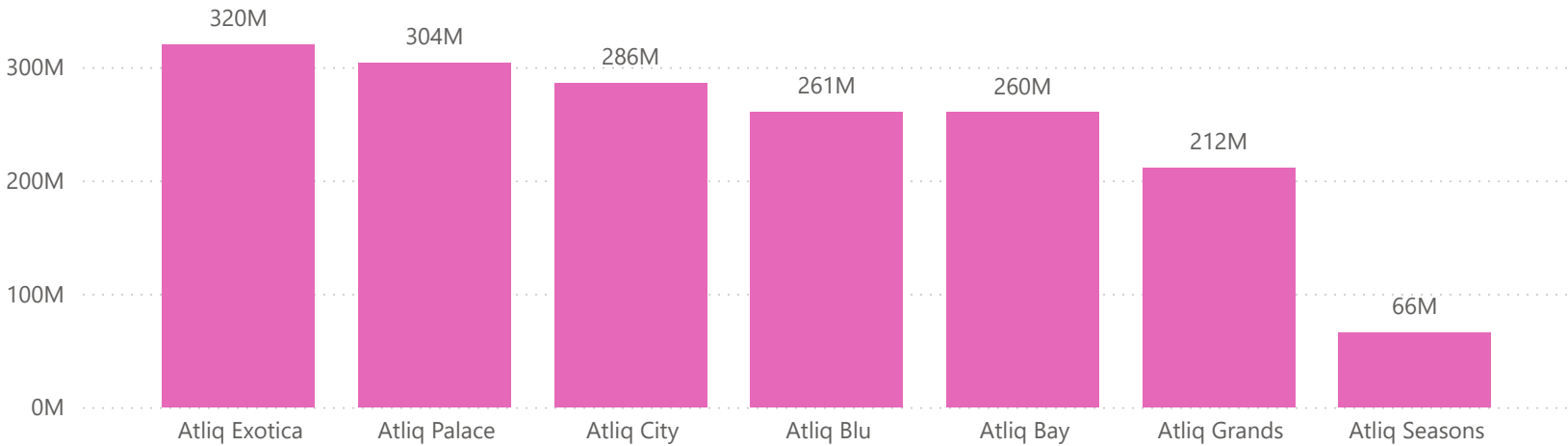
Report on a Hotel Chain business for a period of 3 months(May-July)



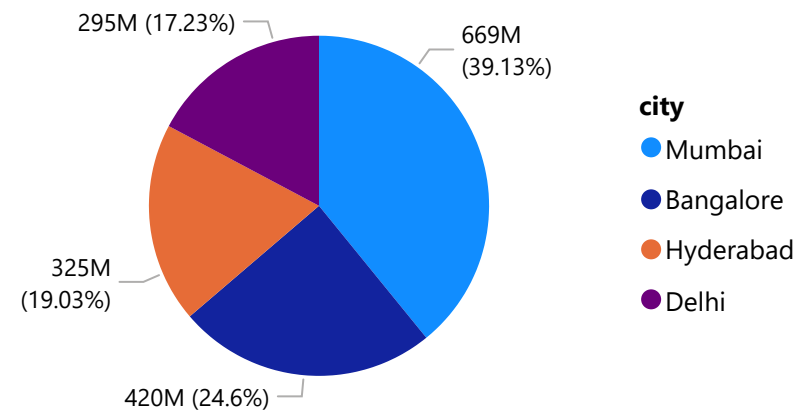
Filter by Weeks



Revenue by property_name



Revenue by city



Data by Room Class

Room_class	Revenue	RevPAR	Cancellation%	Occupancy %	ADR	DSRN
Elite	560M	6,520	25%	58%	11,317	934
Premium	462M	8,706	25%	58%	15,120	577
Presidential	377M	13,882	24%	59%	23,440	295
Standard	310M	4,661	25%	58%	8,052	722
Total	1709M	7,347	25%	58%	12,696	2,528

Revenue by dayname

