

# Credit Card Transaction Report

Week\_Start\_Date  
All

Revenue

55M

Total Interest

7.84M

Amount

45M

Count

656K

F

M

Silver

Blue

Gold

Platinum

Q4

Q3

Q2

Q1

Card\_Category Sum of Revenue Sum of Total\_Trans\_Amt Sum of Interest\_Earned

Blue 46139398 36957875 64,95,887.74

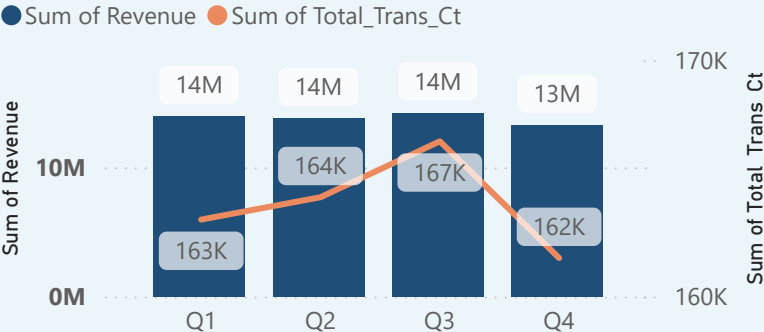
Silver 5586332 4586746 8,12,081.28

Gold 2454072 2024078 3,73,784.16

Platinum 1135608 953314 1,61,629.05

**Total 55315410 44522013 78,43,382.23**

Revenue and Total\_Trans\_Count

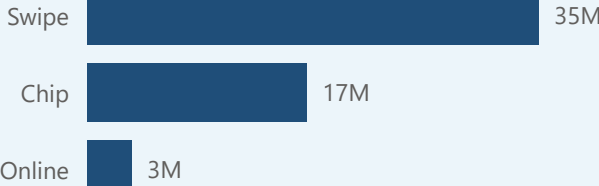


Low

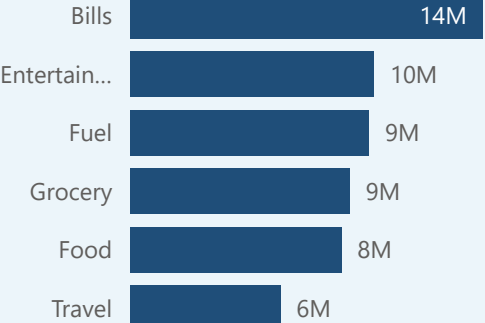
Med

High

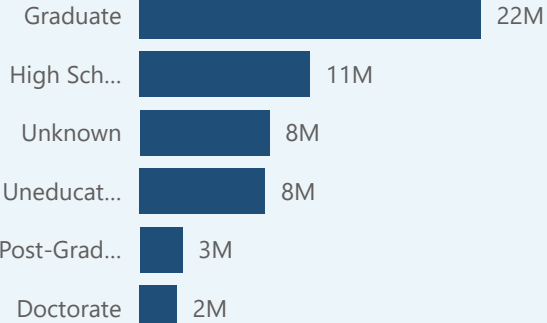
Revenue by Exp\_Type



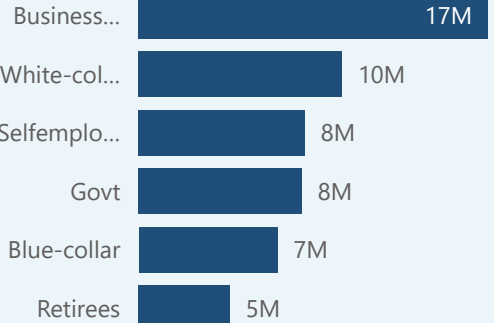
Revenue by Exp\_Type



Revenue by Exp\_Type



Revenue by Exp\_Type



Revenue by Exp\_Type

