



BANK LOAN REPORT | SUMMARY



Summary

Overview

Details

STATE

All

GRADE

All

PURPOSE

All

Total Loan Applications

38.6K

MTD

4.3K

MOM

6.9%

Total Funded Amount

\$435.8M

MTD

\$54.0M

MOM

13.0%

Total Recevied Amount

\$473.1M

MTD

\$58.1M

MOM

15.8%

Average Interest Rate

12.0%

MTD

12.4%

MOM

3.5%

Average DTI

13.3%

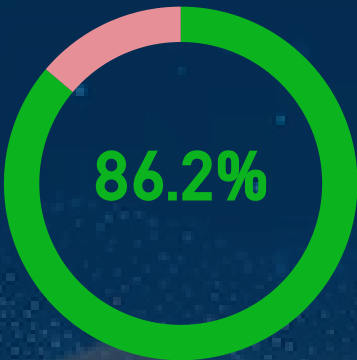
MTD

13.7%

MOM

2.7%

GOOD LOAN ISSUED



Good Loan Applications

33.2K

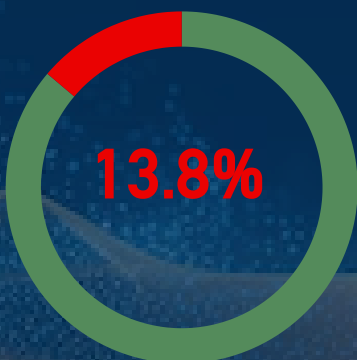
Good Loan Funded Amount

\$370.2M

Good Loan Recevied Amount

\$435.8M

BAD LOAN ISSUED



Bad Loan Applications

5.3K

Bad Loan Funded Amount

65.5M

Bad Loan Recevied Amount

37.3M

LOAN STATUS

Loan_Status	Total Loan Applications	Total Funded Amount	Total Recevied Amount	MTD Funded Amount	MTD Recevied Amount	Avg Interest Rate	Average DTI
Fully Paid	32145	\$35,13,58,350	\$41,15,86,256	\$4,13,02,025	\$4,78,15,851	11.64%	13.17%
Current	1098	\$1,88,66,500	\$2,41,99,914	\$39,46,625	\$49,34,318	15.10%	14.72%
Charged Off	5333	\$6,55,32,225	\$3,72,84,763	\$87,32,775	\$53,24,211	13.88%	14.00%
Grand Total	38576	\$43,57,57,075	\$47,30,70,933	\$5,39,81,425	\$5,80,74,380	12.05%	13.33%



BANK LOAN REPORT | OVERVIEW



Total Loan Applications

38.6K

MTD

4.3K

MOM

6.9%

Total Funded Amount

\$435.8M

MTD

\$54.0M

MOM

13.0%

Total Received Amount

\$473.1M

MTD

\$58.1M

MOM

15.8%

Average Interest Rate

12.0%

MTD

12.4%

MOM

3.5%

Average DTI

13.3%

MTD

13.7%

MOM

2.7%

Summary

Overview

Details

SELECT MEASURE

Total Received Amount

STATE

All

GRAD

All

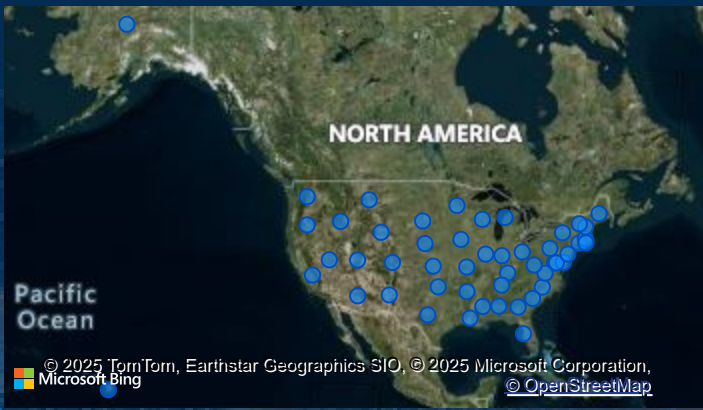
GOOD V BAD LOAN

All

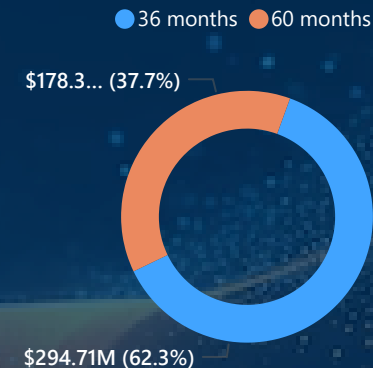
Total Received Amount by Month



Total Loan Applications by State



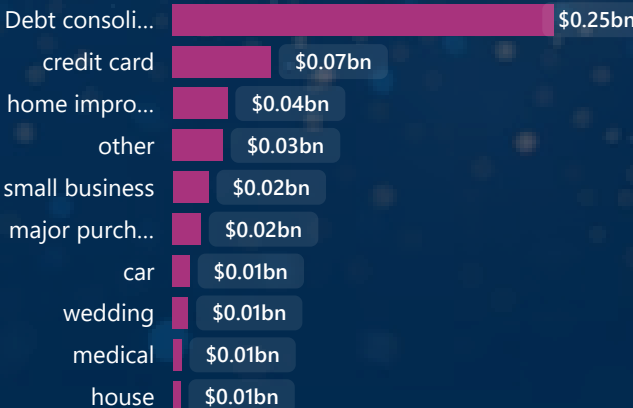
Total Received Amount by Term



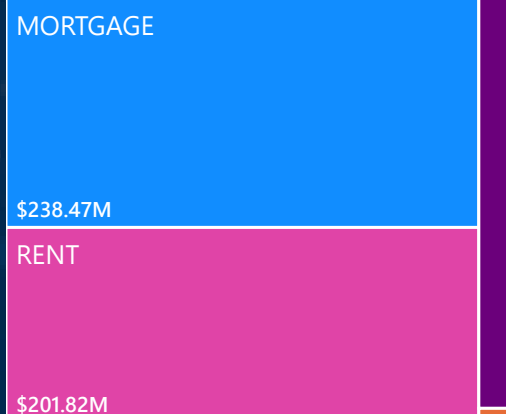
Total Received Amount by Employee Length



Total Received Amount by purpose



Total Received Amount by Home Ownership





BANK LOAN REPORT | DETAILS



Total Loan Applications

38.6K

MTD

4.3K

MOM

6.9%

Total Funded Amount

\$435.8M

MTD

\$54.0M

MOM

13.0%

Total Recevied Amount

\$473.1M

MTD

\$58.1M

MOM

15.8%

Average Interest Rate

12.0%

MTD

12.4%

MOM

3.5%

Average DTI

13.3%

MTD

13.7%

MOM

2.7%

Summary

Overview

Details

SELECT MEASURE

Total Recevied Amount

STATE

All

GRADE

All

GOOD V BAD LOAN

All

Id	Purpose	Home Ownership	Grade	Sub Grade	Issue Date	Funded Amount	Int_rate	Installment	Recevied Amount
1059497	car	MORTGAGE	B	B2	12 December 2021	\$5,000	0.11	162.87	\$5,863
623231	Debt consolidation	MORTGAGE	B	B5	11 December 2021	\$5,000	0.13	167.73	\$5,025
765927	Debt consolidation	RENT	A	A2	11 December 2021	\$8,400	0.07	257.92	\$9,285
822464	Debt consolidation	MORTGAGE	A	A3	11 December 2021	\$8,875	0.08	276.11	\$9,714
863895	Debt consolidation	MORTGAGE	A	A4	11 December 2021	\$18,000	0.08	563.23	\$20,268
872910	wedding	RENT	B	B4	11 December 2021	\$12,000	0.12	269.49	\$16,041
890389	other	RENT	A	A1	11 December 2021	\$3,000	0.06	91.31	\$3,208
896003	Debt consolidation	RENT	G	G3	11 December 2021	\$30,000	0.24	854.71	\$7,626
903197	Debt consolidation	RENT	B	B2	11 December 2021	\$10,000	0.11	325.74	\$11,726
906464	other	OWN	A	A4	11 December 2021	\$25,000	0.08	782.26	\$28,161
909492	Debt consolidation	MORTGAGE	C	C5	11 December 2021	\$15,000	0.16	364.46	\$19,285
929732	credit card	RENT	C	C1	11 December 2021	\$15,000	0.13	345.08	\$8,450
937673	credit card	MORTGAGE	A	A5	11 December 2021	\$13,975	0.09	443.76	\$14,815
940393	Debt consolidation	MORTGAGE	D	D2	11 December 2021	\$19,750	0.17	488.40	\$23,718
952346	Debt consolidation	MORTGAGE	F	F5	11 December 2021	\$28,625	0.22	796.30	\$32,202
965286	Debt consolidation	MORTGAGE	E	E1	11 December 2021	\$35,000	0.19	901.01	\$47,756
972383	other	MORTGAGE	A	A5	11 December 2021	\$4,500	0.09	142.89	\$5,051
972799	small business	MORTGAGE	B	B4	11 December 2021	\$21,000	0.12	471.61	\$24,983
973077	small business	MORTGAGE	B	B3	11 December 2021	\$20,000	0.11	388.61	\$15,000