

[Download PDF](#)

ANALYTICS REPORT

All

Education Field

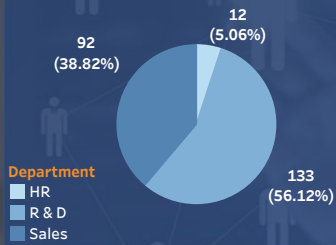
Employee Cou.. 1,470 Attrition Count 237 Attrition Rate 16% Active Employ.. 1,233 Avg. Age 37

Attrition by Gender

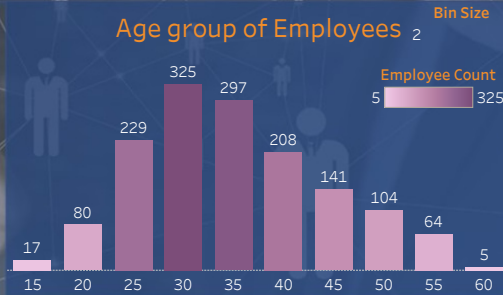
Female 87
Male 150



Department wise Attrition




Age group of Employees



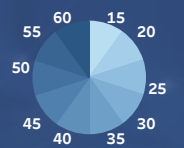
Job Satisfaction Rating

Job Role	Job Satisfaction				Grand T..
	4	3	1	2	
Healthcare Represe..	43	43	26	19	131
Human Resources	13	13	10	16	52
Laboratory Technici..	80	75	56	48	259
Manager	33	27	21	21	102
Manufacturing Direc..	38	49	26	32	145
Research Director	22	27	15	16	80
Research Scientist	95	90	54	53	292
Sales Executive	112	91	69	54	326
Sales Representative	23	27	12	21	83
Grand Total	459	442	289	280	1,470

Education Field wise Attrition



Age Distribution by Attrition



Gender and Age wise Salary Impact

