

1413

Count of Employee

229

Attrition

16.21%

Attrition rate

36.93

Ava Aae

6.52K

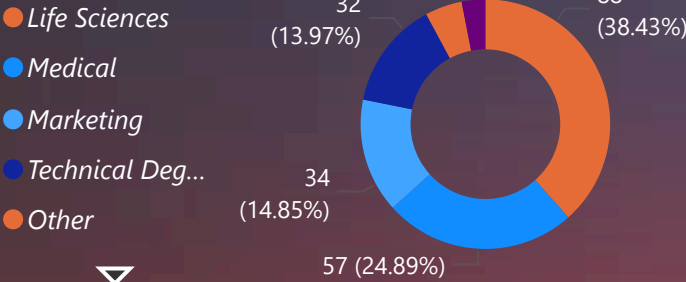
Ava Income

7.04

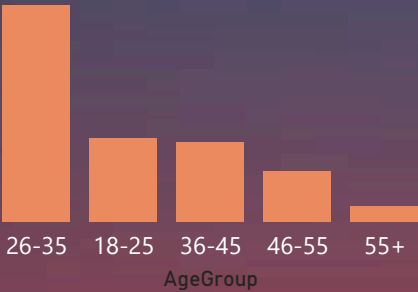
Ava Years

Sum of Attrition count by EducationField

EducationField



Attritions by Age



job satisfactions


JobRole	1	2	3	4	Total
Healthcare Representative	2	2	1	4	9
Human Resources	5	2	3	2	12
Laboratory Technician	18	8	21	13	60
Manager	1	2	1	1	5
Manufacturing Director	2	2	3	2	9
Research Director	0	1	1	0	2
Research Scientist	11	10	14	9	44
Sales Executive	16	9	18	12	55
Sales Representative	7	10	0	7	24

Attritions by gender

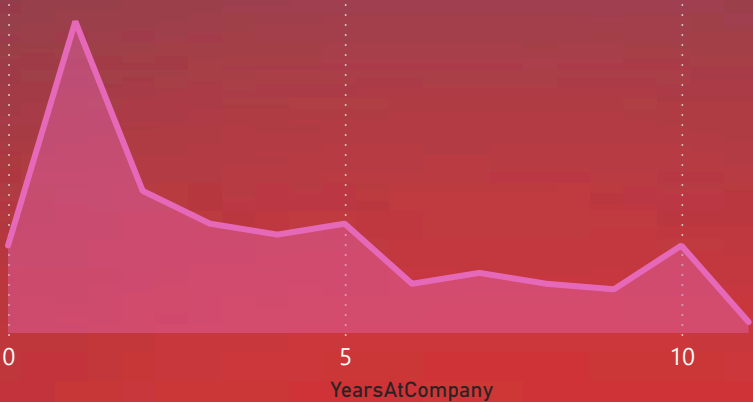
Male Female

Attritions by salary

Gender Female Male



Attritions by years



Attritions by job role

