

Credit Card Transaction Report

Revenue

55M

Total Interest

7.84M

Count

576M

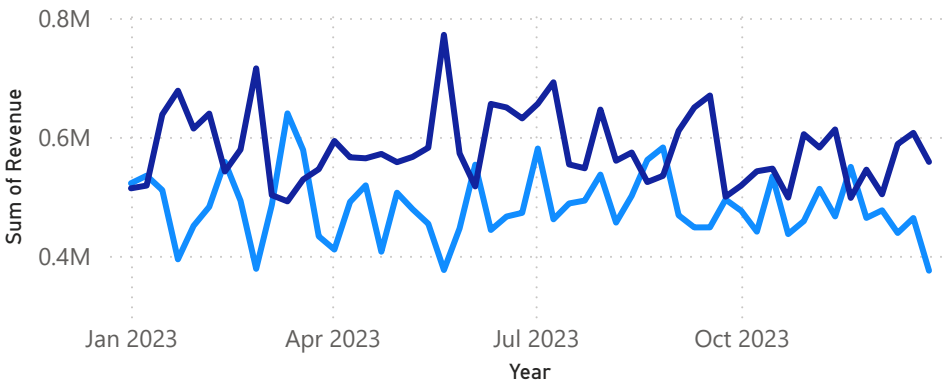
CSS

3.19

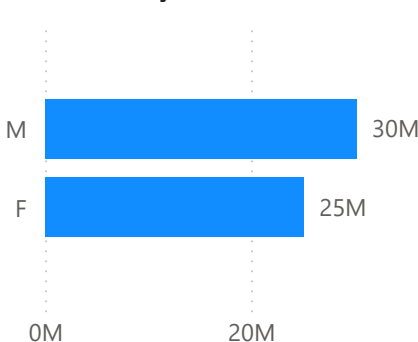
Customer_Job	Sum of Revenue	Sum of Interest_Earned	Sum of Income
Blue-collar	6904279	9,52,800.57	72262158
Businessman	17387832	25,39,390.31	186959919
Govt	8111701	11,60,016.37	88773989
Retirees	4535184	6,30,359.24	48675030
Selfemployeed	8261758	11,19,741.81	75313288
White-collar	10114656	14,41,073.93	103930055
Total	55315410	78,43,382.23	575914439

Sum of Revenue by Year, Month, Day and Gender

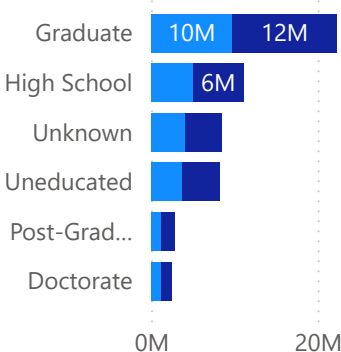
Gender ● F ● M



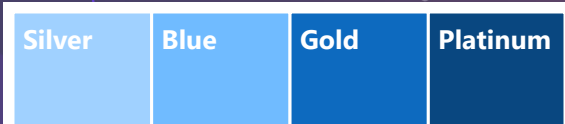


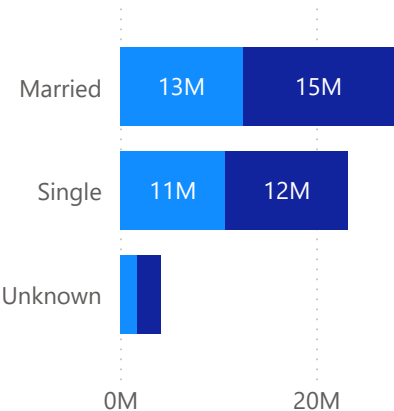
Revenue by Gender



Revenue by Education



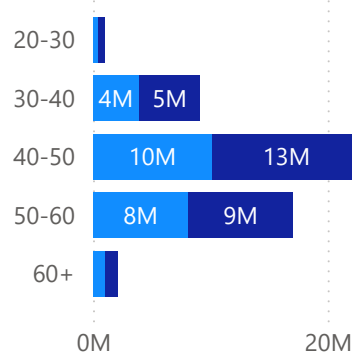
Revenue by Martial Status



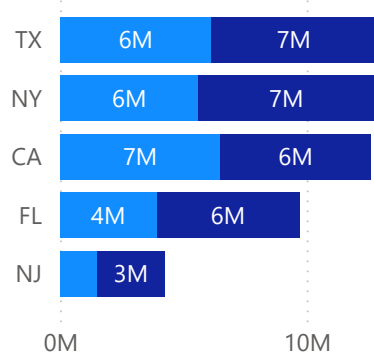
Start Date

All

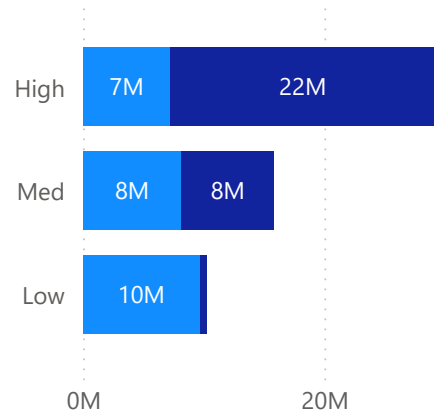
Revenue by Age Group



Top 5 states



Revenue by Income



Revenue by Dependent

