



HR ANALYTIC DASHBOARD



Total Employee

1,470



Male

882
60%



Female

588
40%

Navigation

Home

Action

Details

Not Due

1398

95.1%

Due for Promotion


72

4.9%

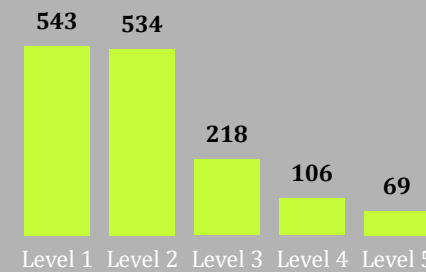
Service Year

Service Year

All



Total Employee by Job Levels



Retreanched

117

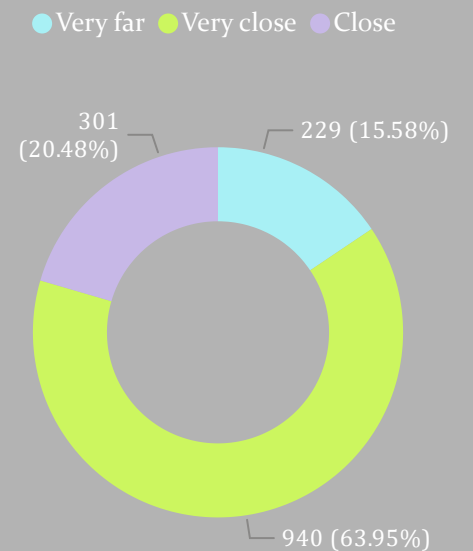
8.0%

On Service

1353

92.0%

Total Employee by Distance Status





HR ANALYTIC DASHBOARD



Total Employee


1,470



Male

882

60%



Female

588

40%

Navigation

Home

Action

Details

Employee_name

All

Employee_name Sum of YearsInCurrentRole

Alexis Q Grose	16
Katie N Kinnison	16
Kristopher Alejos	16
Larry K Mash	16
Margrett M Confer	16
Reinaldo G Castellanos	16
Sherwood K Shire	16
Elvis Veiga	17
Larisa Still	17
Maximina K Frates	17
Tamera Balser	17
Valene Z Woodmansee	18
Walton S Keim	18

Employee_name Sum of MonthlyIncome

Adalberto W Creek	19845
Bud L Lofgren	19717
Garrett S Nolette	19847
Jamel Meaney	19665
Johnie V Centers	19701
Jordan D Phu	19740
Kristle D Figgs	19859
Margrett M Confer	19973
Rosemarie K Fellows	19926
Taylor Thill	19833
Tony Keough	19658
Tressa Q Standard	19943
Valene Z Woodmansee	19999



Navigation

Home

Action

Details

HR ANALYTIC DASHBOARD




Total Employee

1,470



Male

882
60%

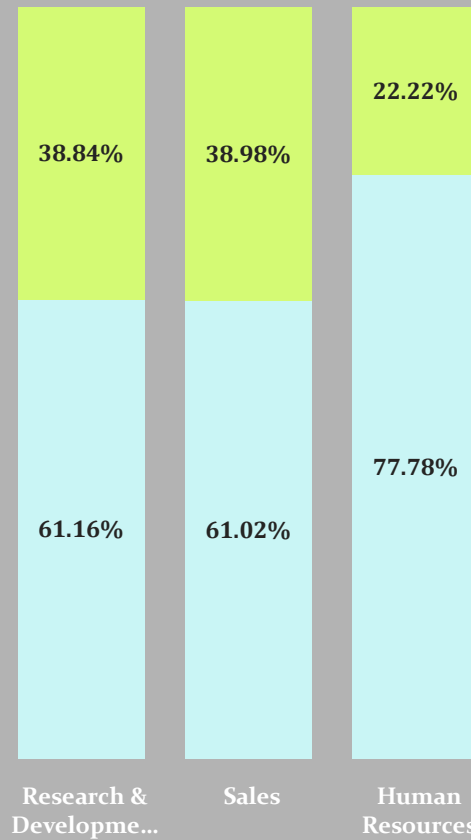


Female

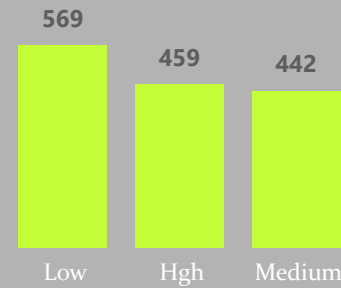
588
40%

Will be retrained and Due for promotion by Department

Will be retrained Due for promotion

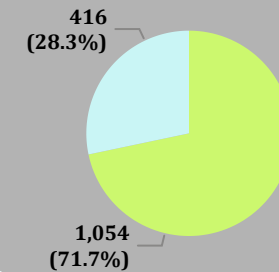


Total Employee by Job satisfaction



Total Employee by OverTime

No Yes



High Rating

15.37%

Low Rating

84.63%

JobRole	Total Employee	Due for promotion	Not due
Sales Executive	326	16	310
Research Scientist	292	3	289
Laboratory Technician	259	3	256
Manufacturing Director	145	4	141
Healthcare Representative	131	16	115
Manager	102	22	80
Sales Representative	83		83
Research Director	80	8	72
Human Resources	52		52
Total	1,470	72	1398