

Credit Card Transaction Report

Q4

Q3

Q2

Q1

Weeks

All

Total Revenue

55.3M

Total Interest

7.8M

Total Txn Amount

44.5M

Total Txn Counts

655.7K

F

M

Medium

Low

High

Silver

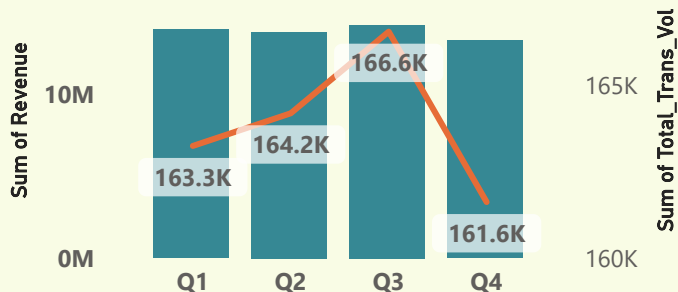
Blue

Gold

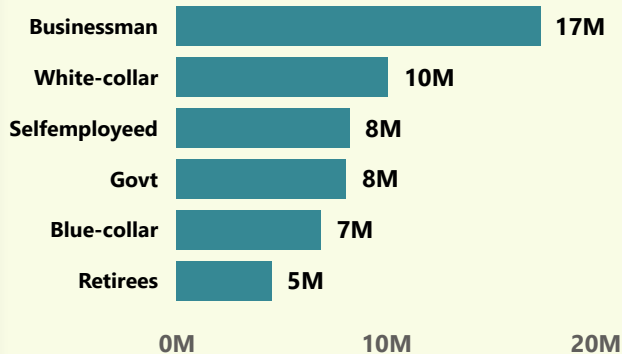
Platinum

QTR Revenue and Total Transactions

Sum of Revenue Sum of Total_Trans_Vol

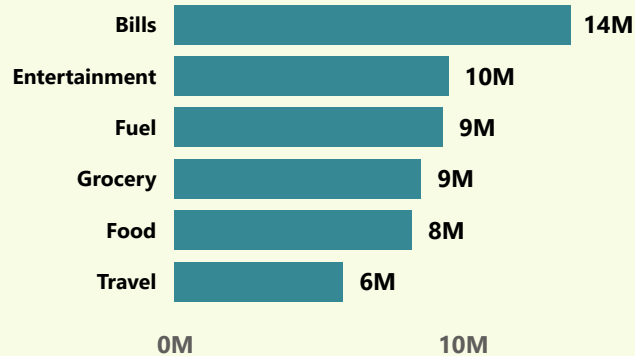


Revenue by Job

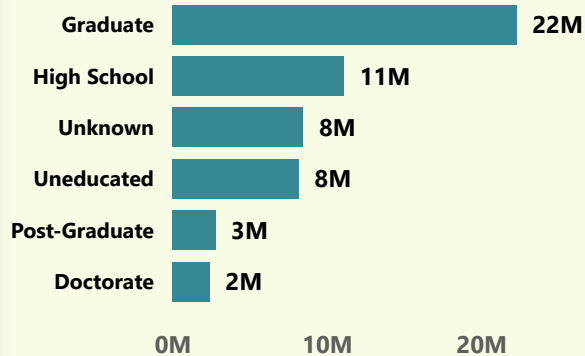


Card_Category	Sum of Revenue	Sum of Interest_Earned	Sum of Annual_Fees
Blue	46139398	6495888	2685635
Gold	2454072	373784	56210
Platinum	1135608	161629	20665
Silver	5586332	812081	187505
Total	55315410	7843382	2950015

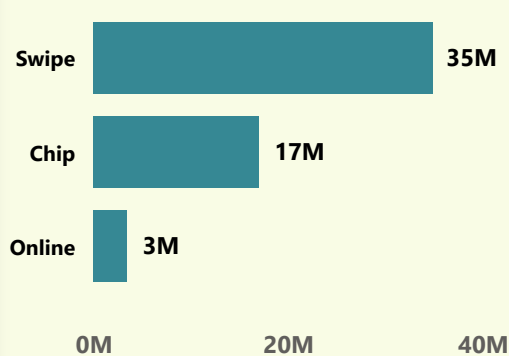
Revenue by Expenditure Type



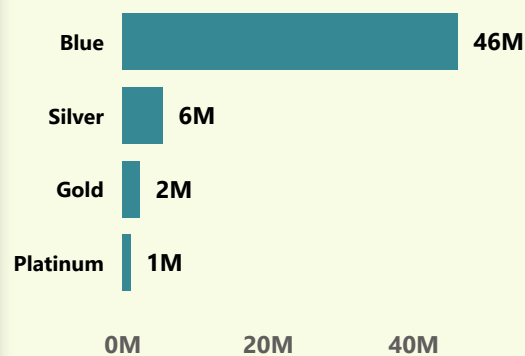
Revenue by Education



Revenue by Use Chip



Revenue by Card Category



Credit Card Customer Report

Q4

Q3

Q2

Q1

Weeks

All

Total Revenue

55.3M

Total Interest

7.8M

Income

575.9M

CSS

3.19

M

30M

F

25M

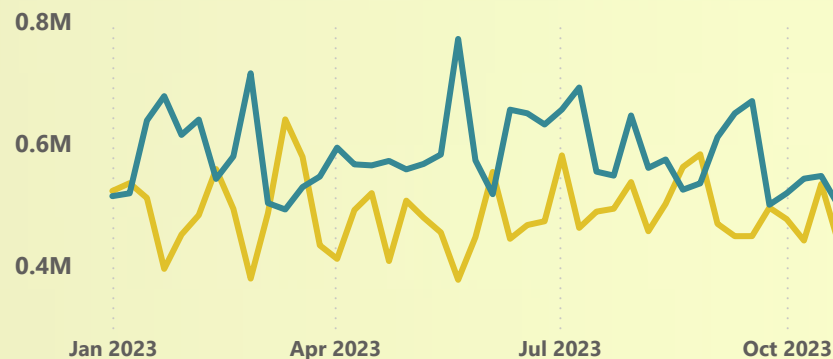
Swipe

Online

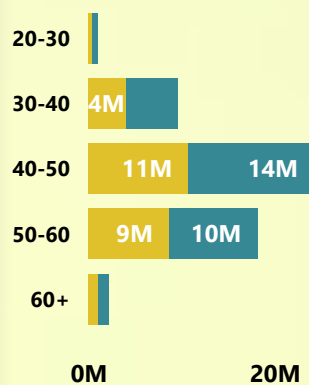
Chip

Revenue vs Gender

Gender ● F ● M



Revenue by Age Group



Silver

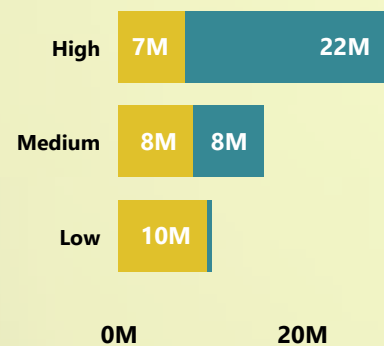
Blue

Gold

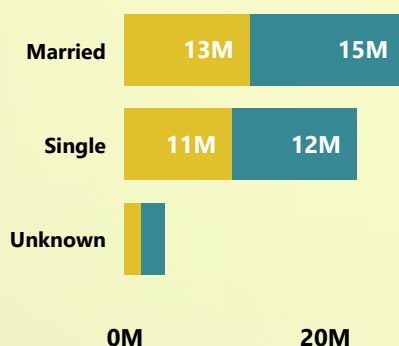
Platinum

Customer_Job	Sum of Revenue	Sum of Income	Sum of Interest_Earned
Businessman	17387832	186959919	2539390
Govt	8111701	88773989	1160016
Selfemployed	8261758	75313288	1119742
White-collar	10114656	103930055	1441074
Total	43875947	454977251	6260222

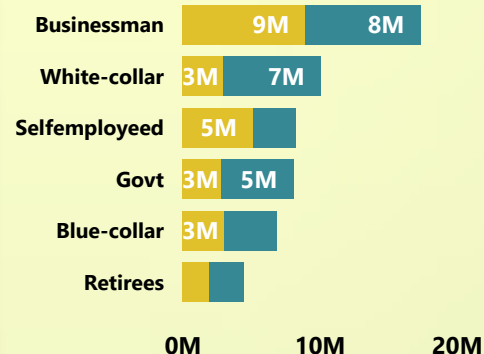
Revenue by Salary Group



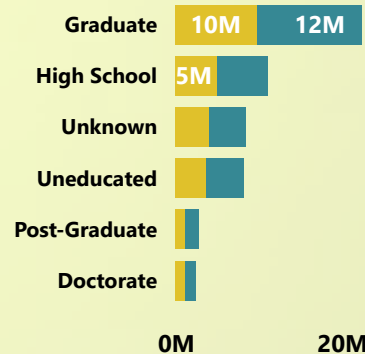
Revenue by Marital Status



Revenue by Job



Revenue by Education



Revenue by State

