

week_num2	Sum of Revenue	Previous_Week_Revenue	Current_Week_Revenue	wow revenue	Sum of Total_Trans_Amt	%GT Sum of Total_Trans_Ct
52	933134	1070439	933134	-12.83%	748677	1.68%
51	1070439	1026549	1070439	4.28%	865275	1.89%
50	1026549	980152	1026549	4.73%	824791	1.86%
49	980152	1008777	980152	-2.84%	791352	1.83%
48	1008777	1047120	1008777	-3.66%	808623	1.87%
47	1047120	1078915	1047120	-2.95%	847375	1.92%
46	1078915	1094927	1078915	-1.46%	865727	1.88%
45	1094927	1063063	1094927	3.00%	883695	1.94%
44	1063063	934631	1063063	13.74%	848559	1.92%
43	934631	1080205	934631	-13.48%	748600	1.87%
42	1080205	982974	1080205	9.89%	869046	1.90%
41	982974	994114	982974	-1.12%	785766	1.87%
40	994114	994114	994114	0.01%	799939	1.94%

Credit Card Transaction Report

Q4

Q3

Q2

Q1

Week_Start_Date

All

Total
Revenue

56M

Total Interest

8M

Transaction
Amount

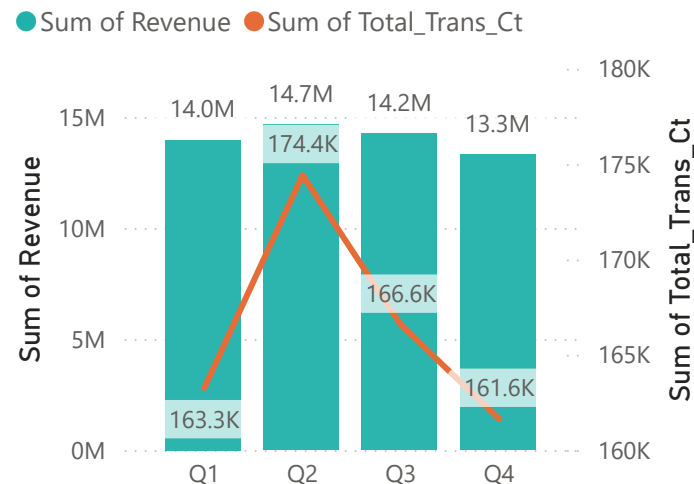
45M

Total
Revenue

666K

Card_Category	Sum of Revenue	Sum of Total_Trans_Amt	Sum of Interest_Earned
Blue	46874576	37547770	65,96,581.08
Gold	2504338	2064325	3,82,813.17
Platinum	1152484	968787	1,62,557.43
Silver	5617164	4611949	8.15.959.77
Total	56148562	45192831	79,57,911.45

QTR Revenue and Total Trans Count



F

M

Silver

Blue

Gold

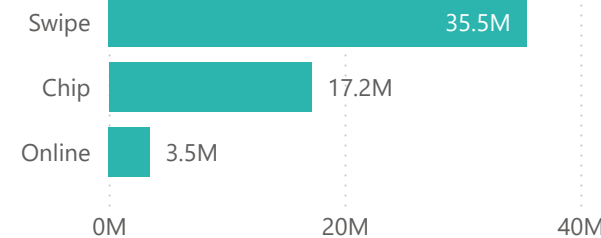
Platinum

Medium

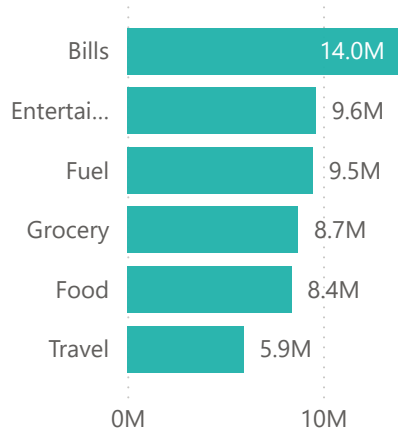
Low

High

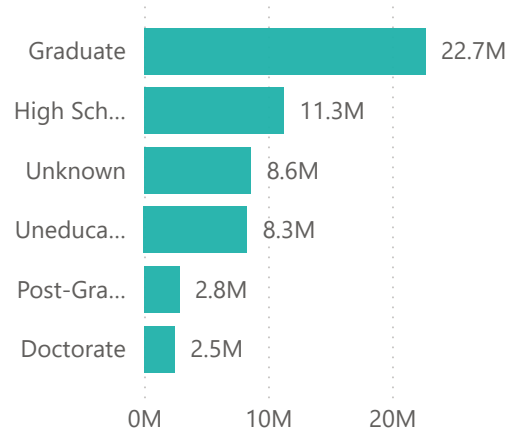
Revenue by Use_Chip



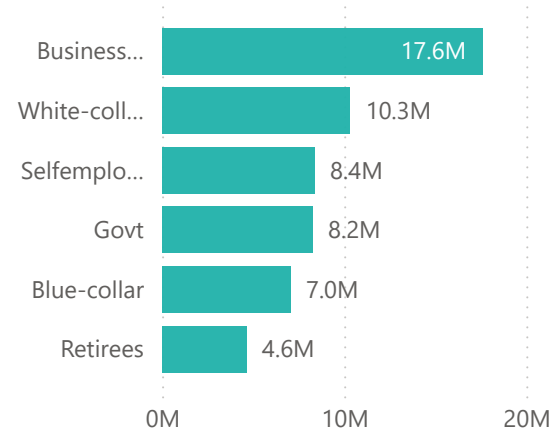
Revenue by Expenditure Type



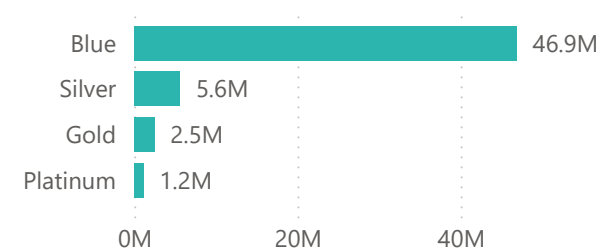
Revenue by Education Level



Revenue by Job Level



Revenue by Card Category



Credit Card Customer Report

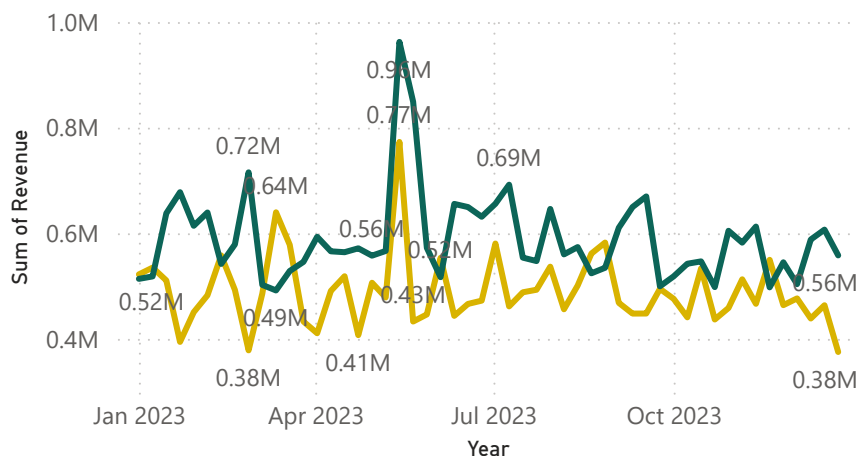
Total Revenue
56M

Total Interest
8M

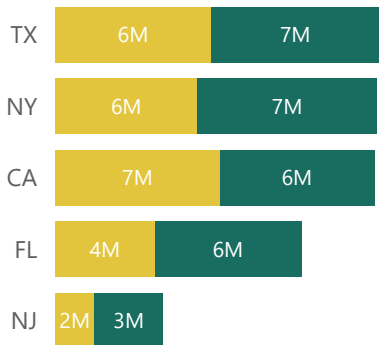
Total Income
576M

CSS
3.19

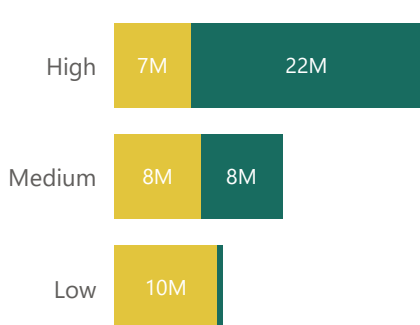
Revenue vs. Gender



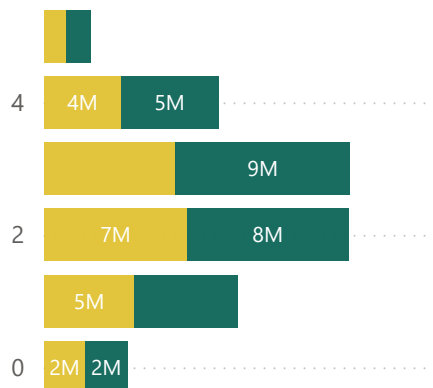
Top 5 States



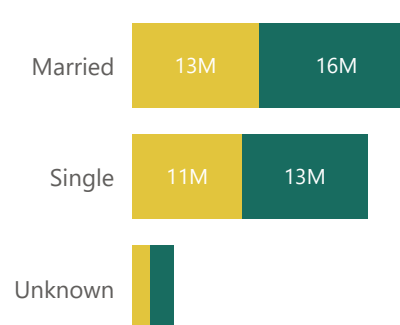
Salary Group



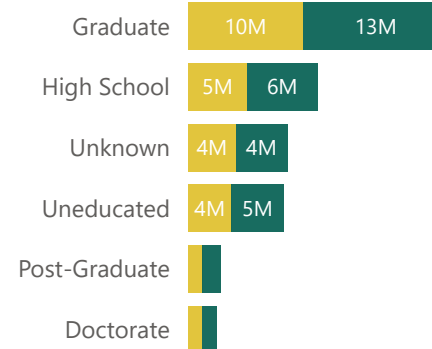
Dependent Count



Marital Status



Education Level



Q4

Q3

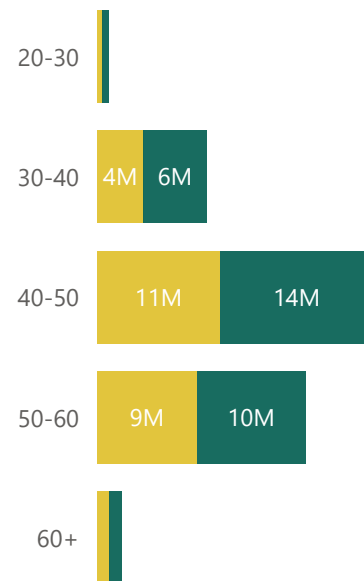
Q2

Q1

Week_Start_Date

All

Age Group



M

30.7M

F

25.5M

Silver

Blue

Gold

Platinum

Swipe

Online

Chip

Customer_Job	Sum of Revenue	Sum of Total_Trans_Amt	Sum of Income
Blue-collar	7032624	5592451	72262158
Businessman	17582931	14445055	186959919
Govt	8246440	6615289	88773989
Retirees	4622270	3692694	48675030
Selfemployed	8359353	6470529	75313288
White-collar	10304945	8376813	103930055
Total	56148562	45192831	575914439