

## Sheet 2

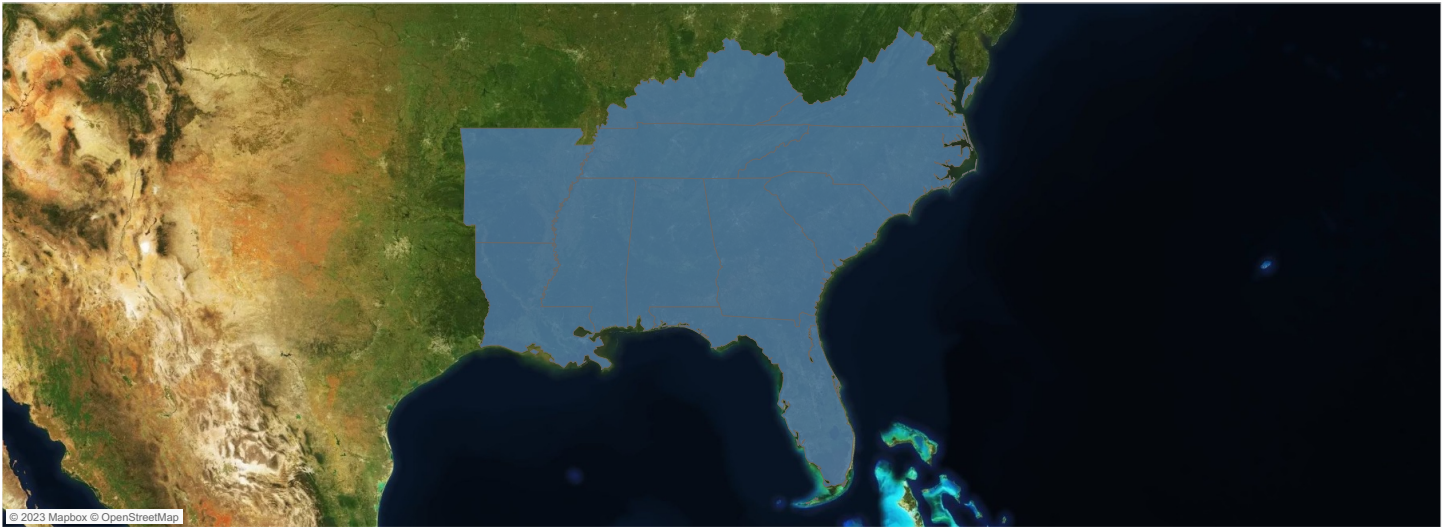
First Date Of Sales:1/6/2014  
Total Sales:391,722  
Average Sales Per Order476.5  
Total orders:822  
Total Customers:512  
Total Products Sold:1,057

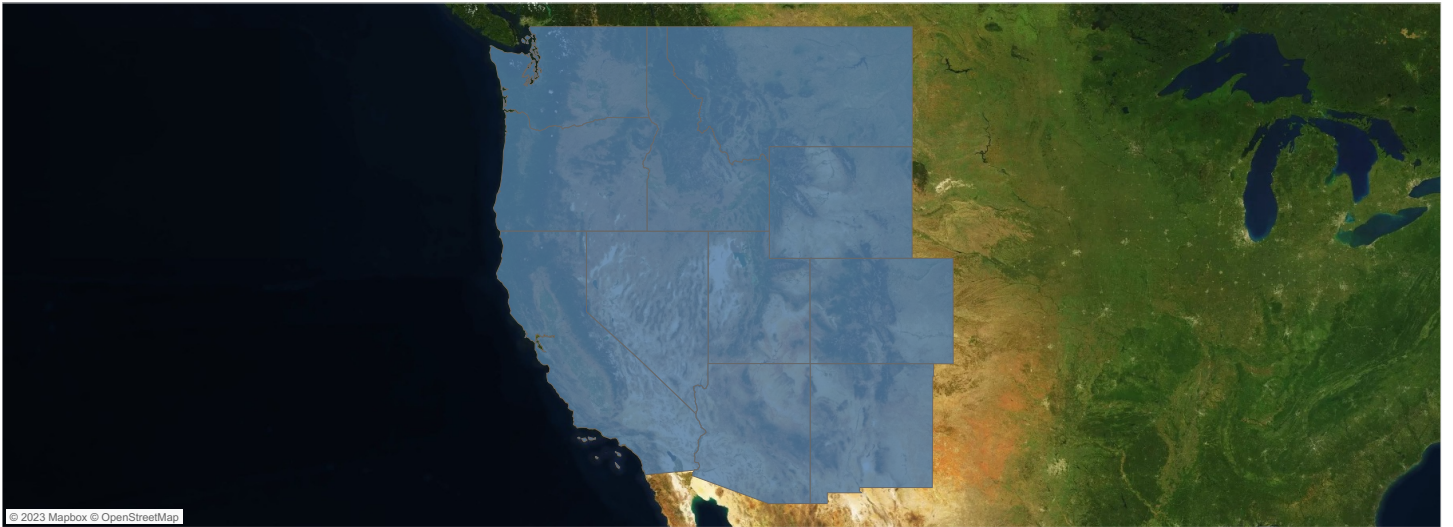


## Sheet 2 (2)

First Date Of Sales:1/6/2014  
Total Sales:725,458  
Average Sales Per Order450.3  
Total orders:1,611  
Total Customers:686  
Total Products Sold:1,509








Sheet 4


Sub-Catego..	Sales	Min. Sales	Max. Sales
Accessories	27,277	2	2,250
Appliances	19,525	5	2,105
Art	4,656	1	266
Binders	37,030	1	6,355
Bookcases	10,899	62	1,629
Chairs	45,176	34	2,804
Copiers	9,300	480	3,000
Envelopes	3,346	3	311
Fasteners	503	2	55
Furnishings	17,307	3	1,197
Labels	2,353	3	492
Machines	53,891	33	22,638
Paper	14,151	3	629
Phones	58,304	8	4,368
Storage	35,768	4	1,802
Supplies	8,319	3	4,164
Tables	43,916	80	4,298


Sheet 4 (2)

Sub-Catego..	Sales	Min. Sales	Max. Sales
Accessories	61,114	1	3,347
Appliances	30,236	3	2,518
Art	9,212	1	1,113
Binders	55,961	1	5,084
Bookcases	36,004	49	3,407
Chairs	101,781	41	2,804
Copiers	49,749	300	14,000
Envelopes	4,118	4	420
Fasteners	923	2	93
Furnishings	30,073	3	1,049
Labels	5,079	3	786
Machines	42,444	12	4,800
Paper	26,664	4	734
Phones	98,684	6	4,159
Storage	70,533	6	1,856
Supplies	18,127	6	8,188
Tables	84,755	24	3,611









[REDACTED]