

# ROAD ACCIDENT ANALYSIS

Road Surface Conditions

All

Weather Conditions

All

Total Current Year Casualties

74.5K

-14.9%

Total Current Year Accident

50.4K

-14.6%

Current Year Fatal Casualties

2.0K

-25.9%

Current Year Serious Casualties

12.8K

-14.9%

Current Year Slight Casualties

59.6K

-14.9%

Casualties By Vehicle Type



Agricultural

172



Bike

5506



Bus

2025



Car

60084



Others

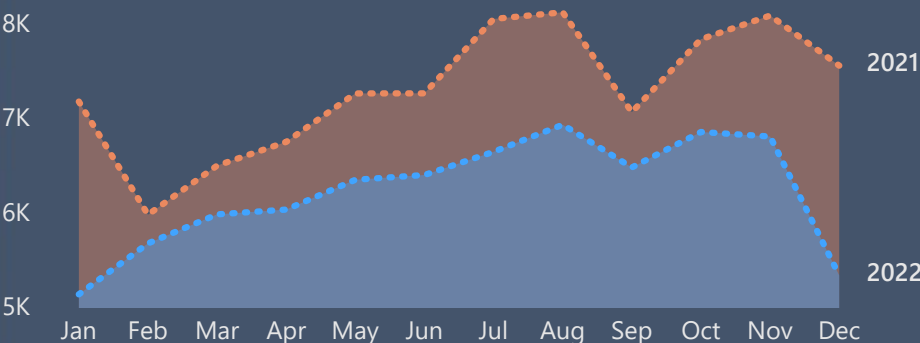
534



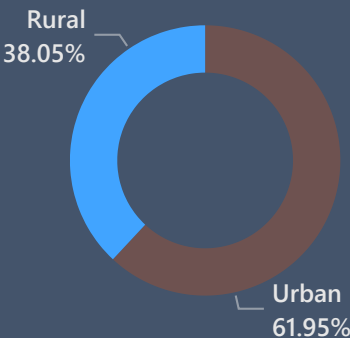
Van

6165

Current Year Casualties Vs Previous Year Casualties Monthly Trend



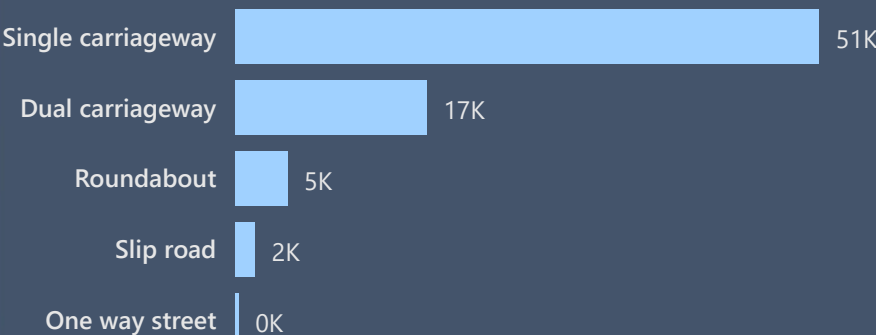
Casualties By Urban / Rural



Casualties By Location



Casualties By Road Type



Casualties By Light Condition

