



HOSPITALITY DASHBOARD

Filter by city ▼ Filter by Room type ▼ Filter by Room cat... ▼

All ▼

All ▼

All ▼

May 22

Jun 22

Jul 22

W 19

W 20

W 21

W 22

W 23

W 24

W 25

W 26

W 27

W 28

W 29

W 30

W 31

Revenue

1.69bn

0.00

RevPar

7337

0.00

DSRN

2528

0.00

Occupancy%

58%

0.00

ADR

12.70K

0.00

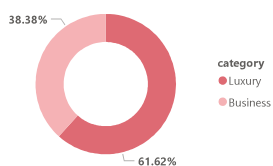
Realisation%

70%

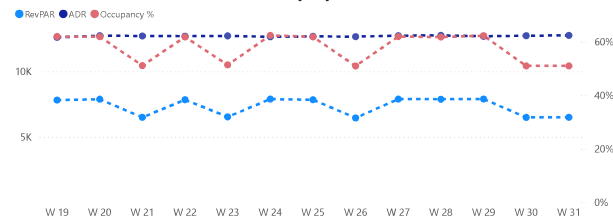
0.00

| | RevPAR | Occupancy % | ADR | Realisation % |
|---------|--------|-------------|-------|---------------|
| Weekend | 7972 | 63% | 12725 | 71% |
| Weekday | 7083 | 56% | 12682 | 70% |
| Total | 7337 | 58% | 12696 | 70% |

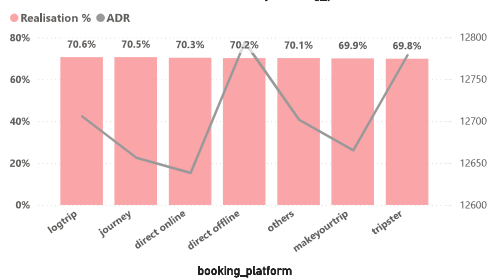
% Revenue by category



Trend By Key Matrix



Realisation % and ADR by booking_platform



Property By Key Matrix

| property_id | property_name | city | Revenue | RevPAR | Occupancy % | ADR | DSRN | DBRN | DURN | Realisation % | Cancellation % | Average Rating |
|-------------|---------------|-----------|---------|--------|-------------|-------|------|------|---------|---------------|----------------|----------------|
| 19558 | Atliq Grands | Bangalore | 54M | 5527 | 44% | 12468 | 107 | 47 | 3323% | 70% | 24% | 2.37 |
| 17564 | Atliq Seasons | Mumbai | 65M | 7397 | 45% | 16597 | 97 | 43 | 3052% | 71% | 25% | 2.30 |
| 18559 | Atliq Exotica | Hyderabad | 47M | 4061 | 45% | 9111 | 128 | 57 | 4026% | 71% | 24% | 2.33 |
| 17562 | Atliq Bay | Mumbai | 51M | 6803 | 45% | 15167 | 83 | 37 | 2591% | 70% | 25% | 2.37 |
| 18563 | Atliq Palace | Hyderabad | 44M | 5014 | 53% | 9480 | 97 | 51 | 3569% | 70% | 26% | 3.07 |
| 17560 | Atliq City | Mumbai | 87M | 7763 | 53% | 14629 | 123 | 65 | 4537% | 70% | 25% | 3.04 |
| 19561 | Atliq Blu | Bangalore | 72M | 6774 | 53% | 12722 | 117 | 62 | 4348% | 70% | 25% | 3.08 |
| 18558 | Atliq Grands | Hyderabad | 46M | 5514 | 53% | 10331 | 91 | 49 | 3387% | 70% | 25% | 3.06 |
| 16562 | Atliq Bay | Delhi | 56M | 6254 | 53% | 11712 | 98 | 52 | 3629% | 69% | 25% | 3.07 |
| 19563 | Atliq Palace | Bangalore | 58M | 6768 | 53% | 12670 | 110 | 59 | 4084% | 69% | 25% | 3.02 |
| 17558 | Atliq Grands | Mumbai | 74M | 7953 | 54% | 14839 | 102 | 55 | 3822% | 70% | 26% | 3.05 |
| 16560 | Atliq City | Delhi | 54M | 6281 | 54% | 11714 | 95 | 51 | 3626% | 71% | 24% | 3.01 |
| 19559 | Atliq Exotica | Bangalore | 59M | 6851 | 54% | 12751 | 95 | 51 | 3612% | 71% | 25% | 3.04 |
| Total | | | 1688M | 7337 | 58% | 12696 | 2528 | 1461 | 102464% | 70% | 25% | 3.62 |