

Credit Card Transaction Report

Q4 Q3 Q2 Q1

Low Medi... High

week_start_date
All

Revenue

57M

Trans Amount

46M

Total Interest

8M

Trans Count

667K

F

M

Gold

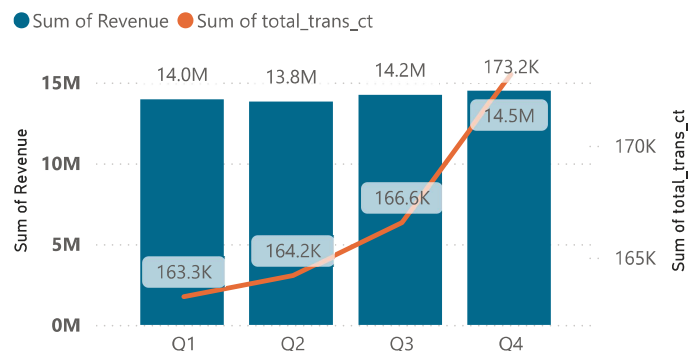
Silver

Blue

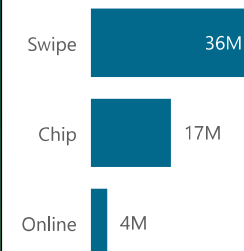
Platinum

card_category	Sum of Revenue	Sum of total_trans_amt	Sum of interest_earned
Blue	47188612	37840749	6614173
Gold	2533682	2091362	384755
Platinum	1135608	953314	161629
Silver	5659109	4647596	821923
Total	56517011	45533021	7982480

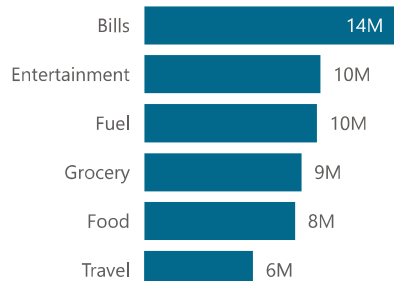
QTR Revenue and Total Trans Count



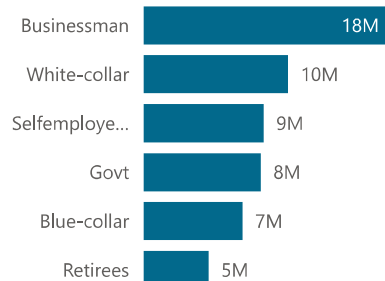
Revenue by Expenditure_type



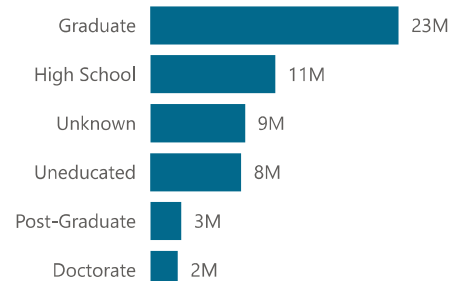
Revenue by Expenditure_type



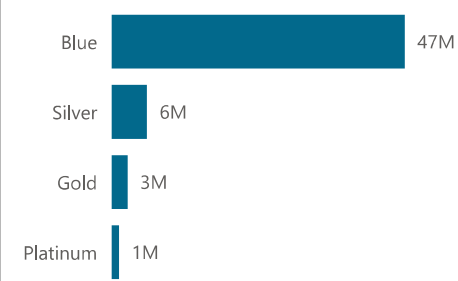
Revenue by Customer_Job



Revenue by Education



Revenue by Expenditure_type



Credit Card Customer Report

Q4

Q3

Q2

Q1

M
31M

F
26M

week_start_date
All

Revenue
57M

Income
588M

Total Interest
8M

CCS
3.19

Gold

Silver

Blue

Platinum

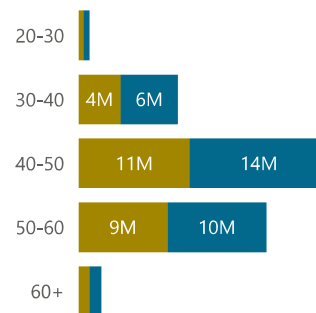
Swipe

Online

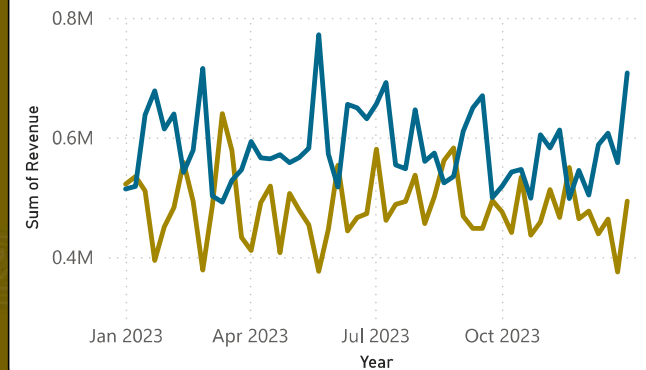
Chip

customer_job	Sum of income	Sum of Revenue	Sum of interest_earned
Blue-collar	73516911	7040606	967751
Businessman	190350431	17697472	2584604
Govt	90834727	8335534	1182231
Retirees	49619308	4617448	641692
Selfemployeed	77659931	8542826	1141510
White-collar	105618475	10283124	1464691
Total	587599783	56517011	7982480

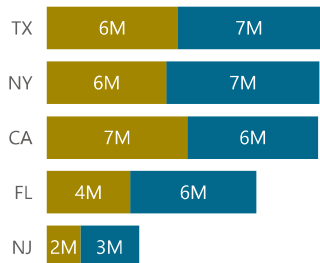
Revenue by Age Groups



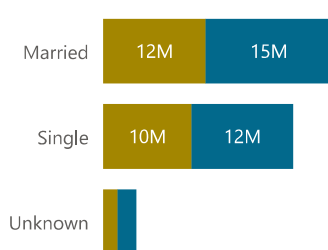
Revenue by Weeks



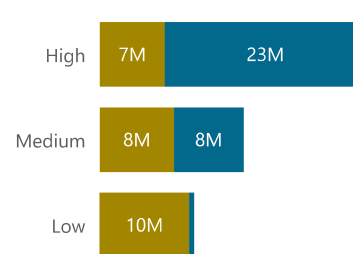
Revenue by Top 5 States



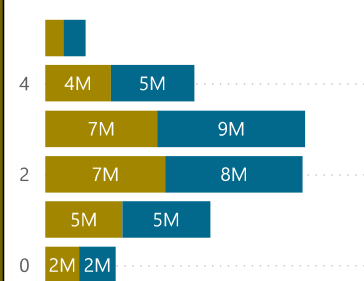
Revenue by Marital Status



Revenue by Income Group



Revenue by Customer Dependents



Revenue by Education

