

# Credit Card Transaction Report

week\_start\_date

All

Q4

Q3

Q2

Q1

MediumIncome

LowIncome

HighIncome

Gold

Silver

Blue

Platinum

F

M

Revenue

57M

Total Interest

8M

TXN Amt

46M

TXN Count

667.2K

card_category	Sum of Revenue	Sum of total_trans_amt	Sum of interest_earned
---------------	----------------	------------------------	------------------------

Platinum	1135608	953314	161629
----------	---------	--------	--------

Gold	2533682	2091362	384755
------	---------	---------	--------

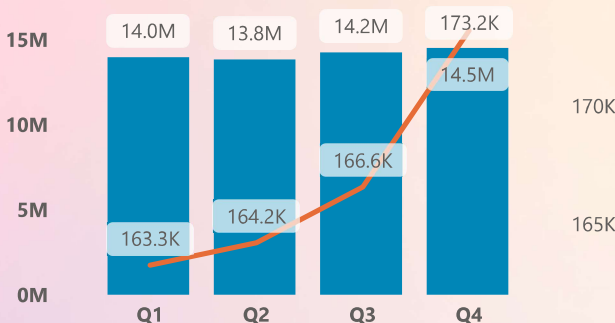
Silver	5659109	4647596	821923
--------	---------	---------	--------

Blue	47188612	37840749	6614173
------	----------	----------	---------

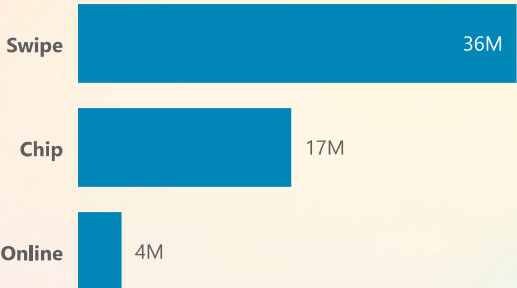
Total	56517011	45533021	7982480
-------	----------	----------	---------

QTR Revenue & Total trans count

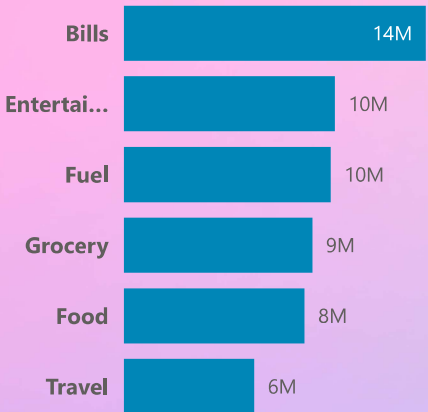
Sum of Revenue Sum of total\_trans\_ct



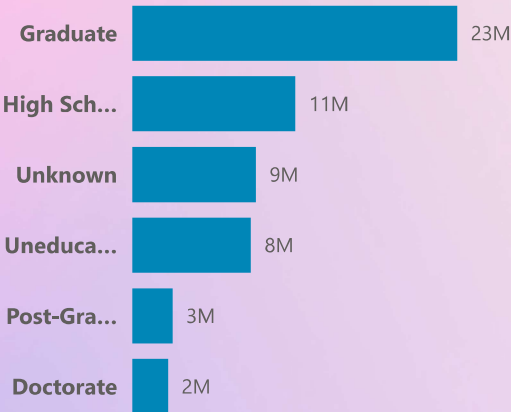
Revenue by Expenditure type



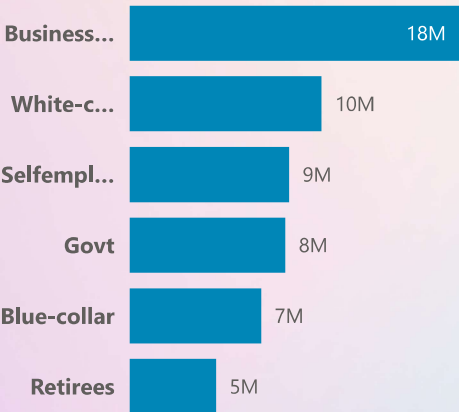
Revenue by Expenditure type



Revenue by Qualification



Revenue by Job



Revenue by Card Type

