

Credit Card Transaction Report

Revenue

55M

Interest

8M

Count

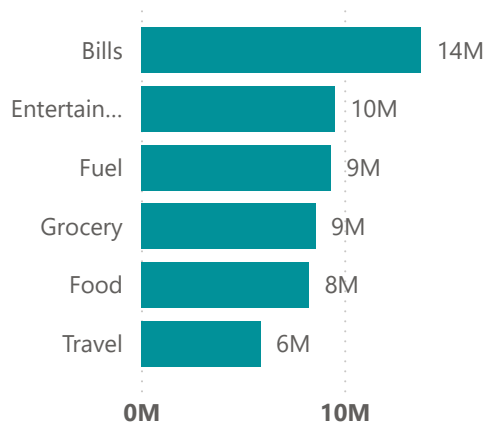
656K

Amount

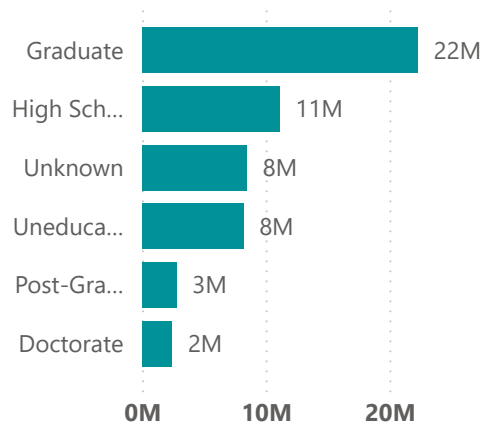
45M

Card_Category	Sum of Revenue	Sum of Total_Trans_Amt	Sum of Interest_Earned
Platinum	11,35,608.05	953314	161629
Gold	24,54,072.16	2024078	373784
Silver	55,86,332.28	4586746	812081
Blue	4,61,39,397.74	36957875	6495888
Total	5,53,15,410.23	44522013	7843382

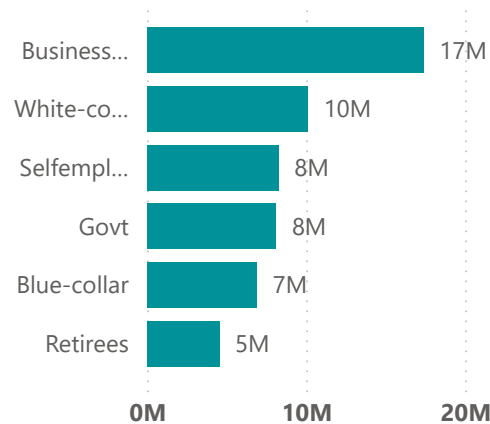
Revenue by Expenditure Type



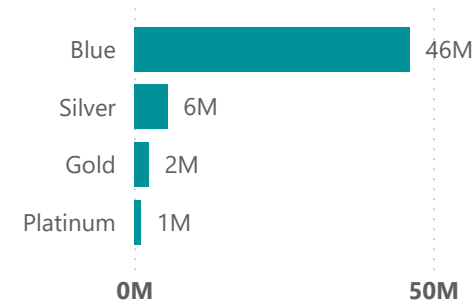
Revenue by Expenditure Type



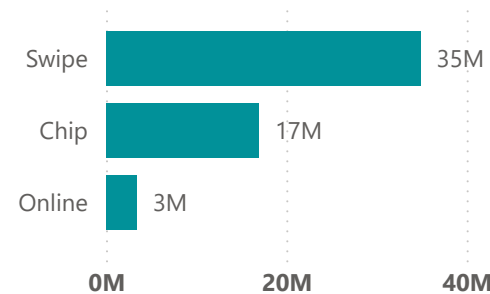
Revenue by Expenditure Type



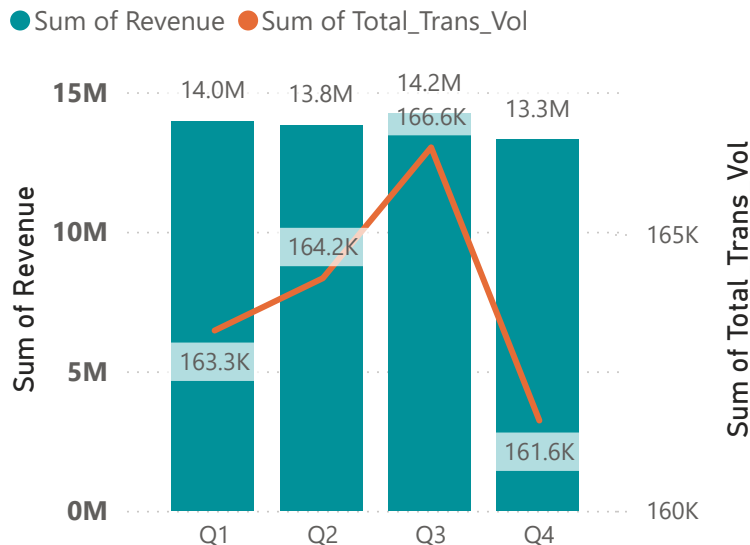
Revenue by Card Category



Revenue by Expenditure Type



QTR Revenue and Total trans count



Q4

Q3

Q2

Q1

Week_Start_Date

All

F

M

Silver

Blue

Gold

Platin...

Med

Low

High

Credit Card Customer Report

Revenue

55M

Interest

8M

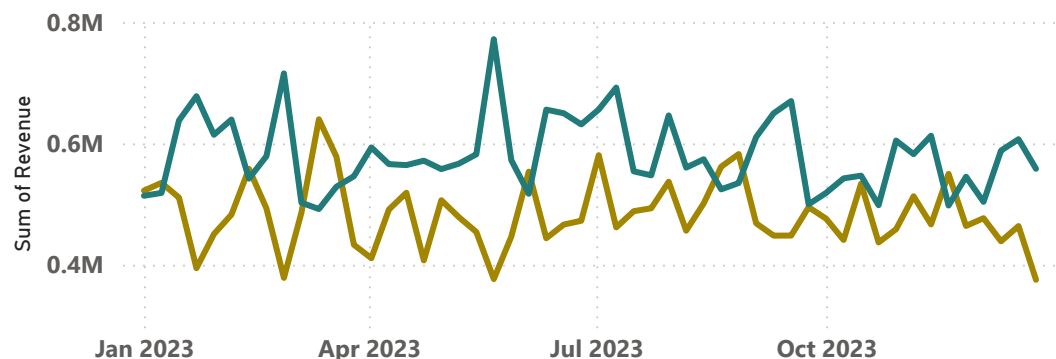
Income

576M

CSS

3.19

Revenue by Week



Q4

Q3

Q2

Q1

Week_Start_Date

All

Swipe

Online

Chip

Silver

Blue

Gold

Platin...

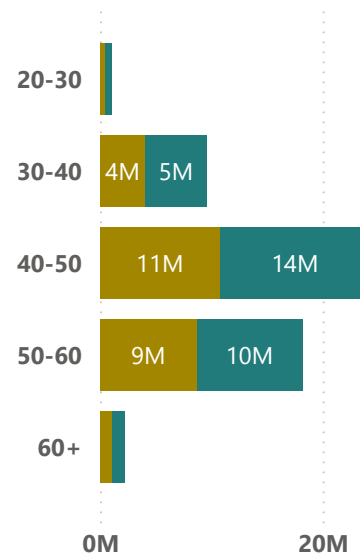
M

30.22M

F

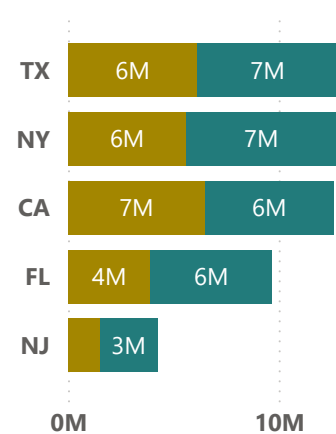
25.09M

Revenue by Age Group

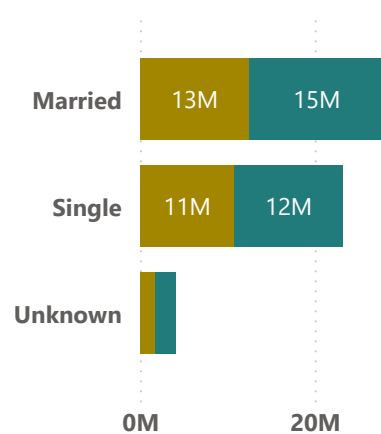


Customer_Job	Sum of Revenue	Sum of Income	Sum of Interest_Earn
Blue-collar	69,04,278.57	72262158	9528
Businessman	1,73,87,832.31	186959919	25393
Govt	81,11,701.37	88773989	11600
Retirees	45,35,184.24	48675030	6303
Selfemployeed	82,61,757.81	75313288	11197
White-collar	1,01,14,655.93	103930055	14410
Total	5,53,15,410.23	575914439	78433

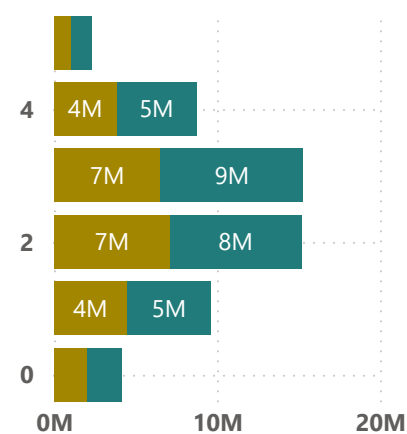
Top 5 States



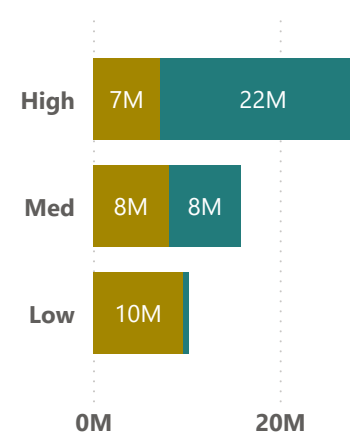
Revenue by Marital Status



Revenue by Dependent



Revenue by Income



Revenue by Education Level

