

Superstore Sales Dashboard

632.63K

Total Sales

1358

Order Count

₹ 85.8K

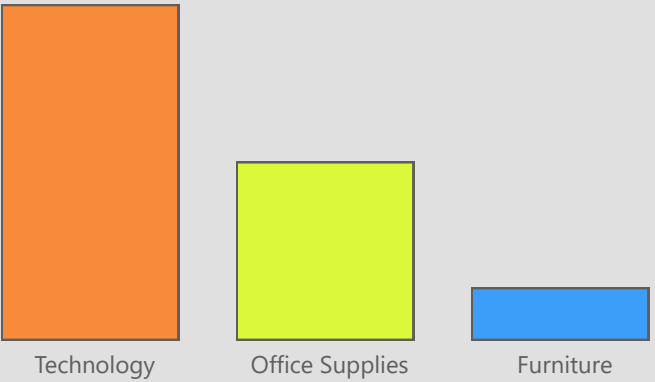
Total Profit

- ☐ Consumer
- ☐ Corporate
- ☐ Home Office

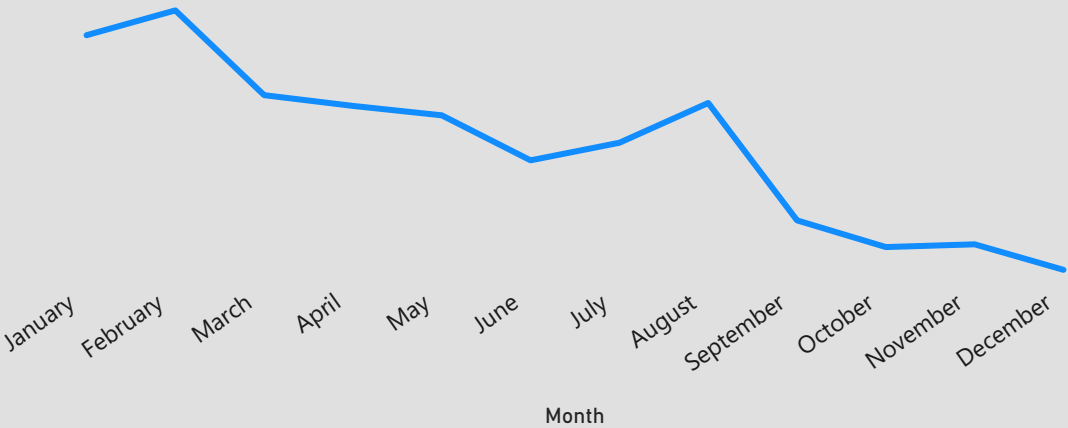
- ☐ Central
- ☐ East
- ☐ South
- ☐ West

- ☐ First Class
- ☐ Same Day
- ☐ Second Class
- ☐ Standard Class

Profit by Category



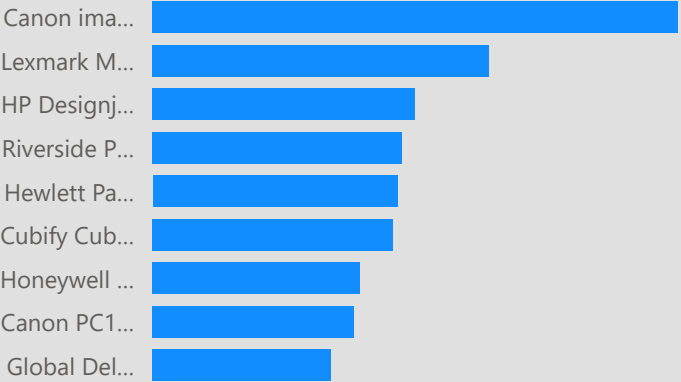
Sales trend by Month



- ☐ Furniture
- ☐ Office Supplies
- ☐ Technology

- ☐ 2014
- ☐ 2015
- ☐ 2016
- ☐ 2017

Top 10 product by sales



Sales by Region



Sales by Segment

