

YEAR

2012

2013

2014

2015

Sales

\$12.6...

Quantity

178.3...

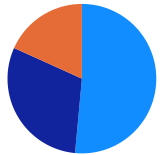
Avg Delivery Days

4

Returned Orders

1079

Sum of Sales by Segment

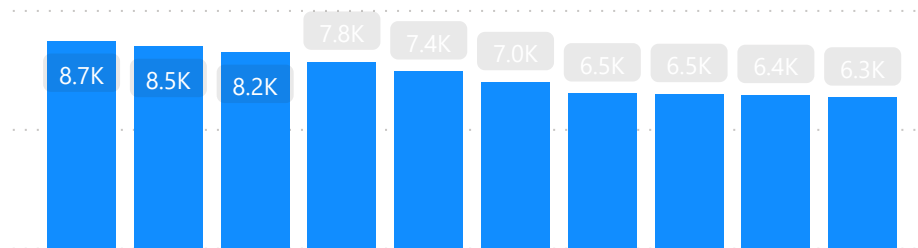


Sum of Sales by Market



TOP 10 Customers

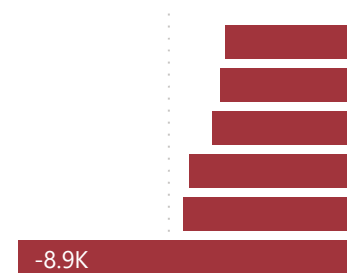
Sum of Profit



Customer Name

TOP 6 Loss Products

Product Name



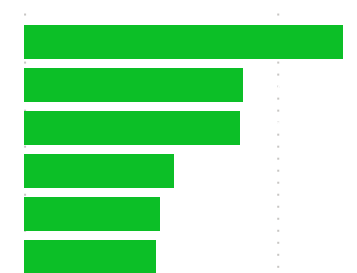
Sum of Profit

Region



TOP 6 Profit Products

Product Name



Sum of Profit