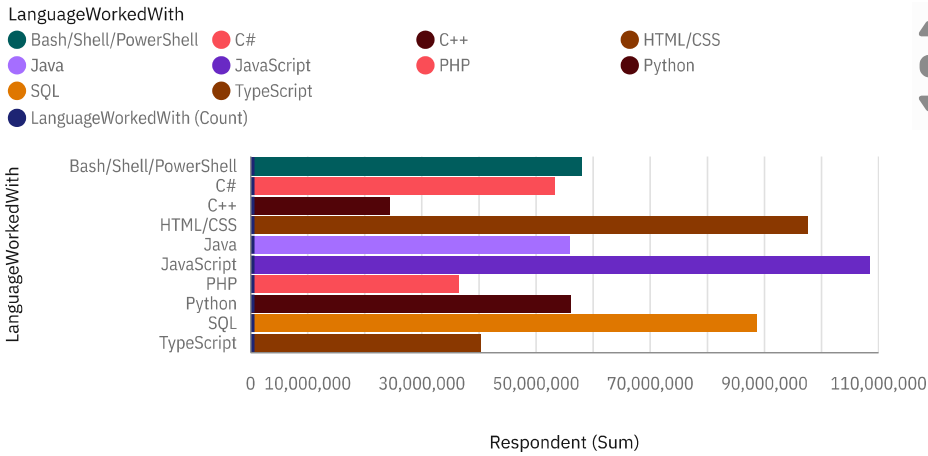
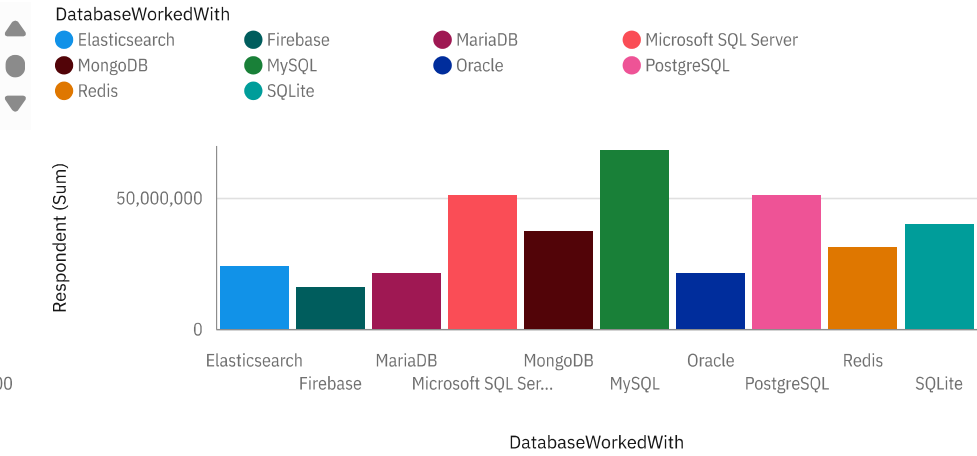


Current Technology Usage

Top 10 LanguageWorkedWith



1 Top10 DatabaseWorkedWith

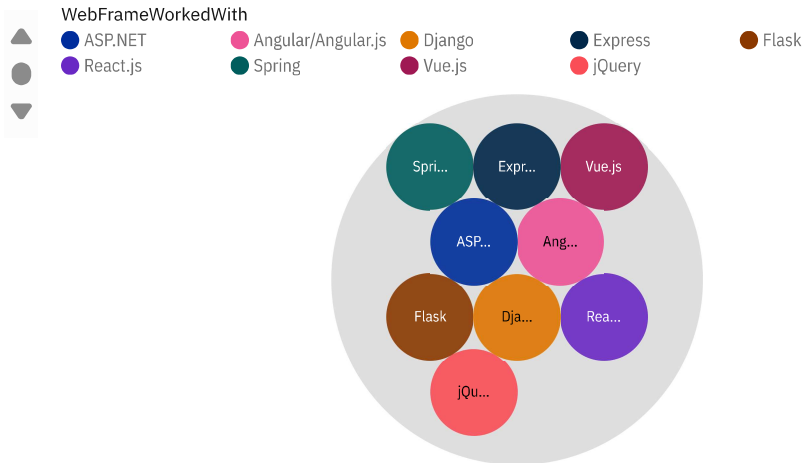


2

PlatformWorkedWith



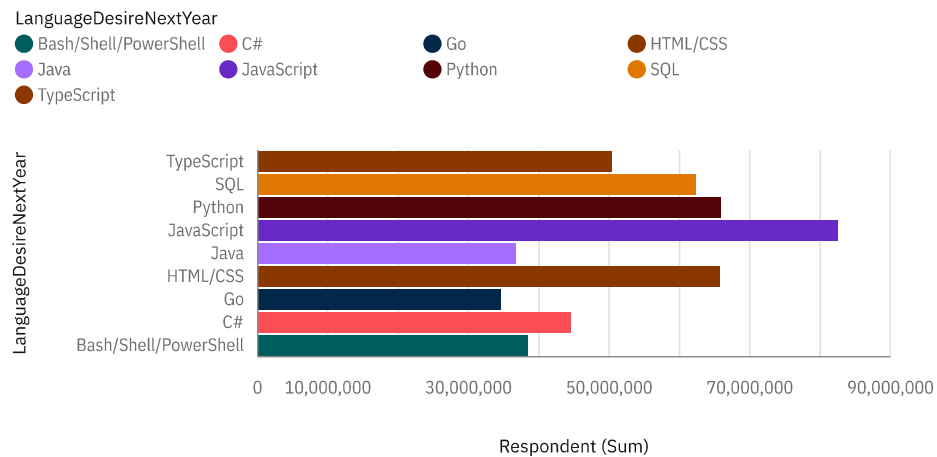
Top 10 WebFrameWorkedWith



3

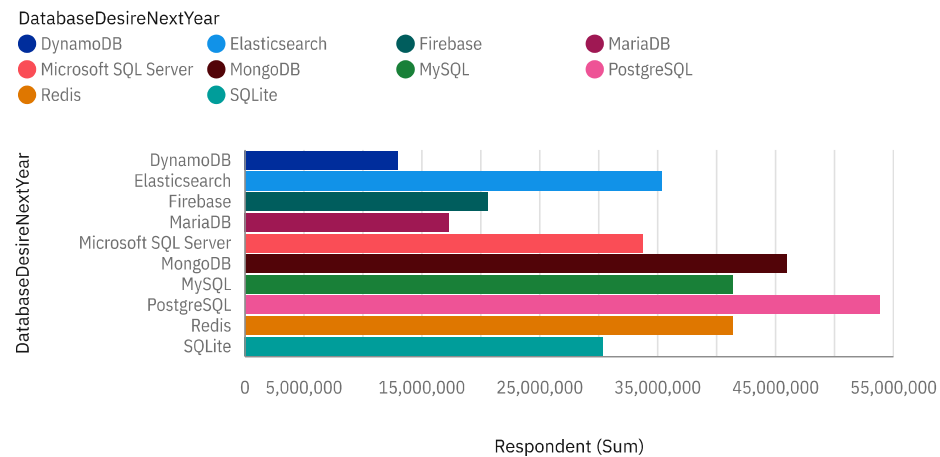
Future Technology Trend

Top10 LanguageDesireNextYear

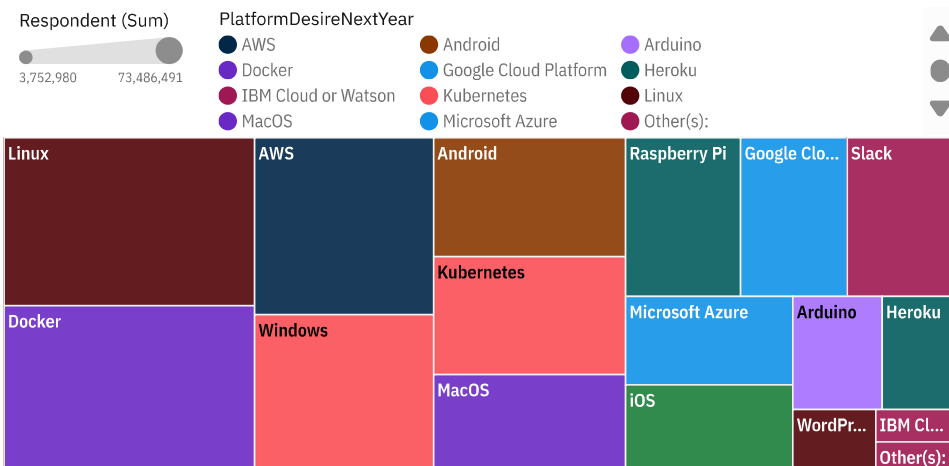


4 Top 10 DatabaseNextYear

5

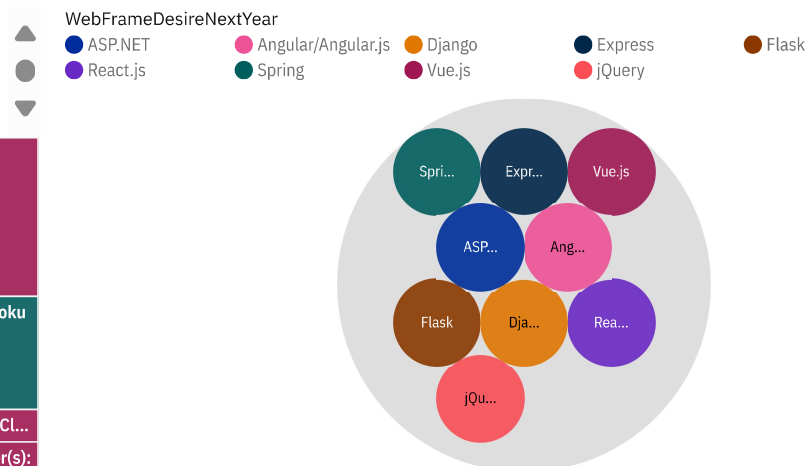


PlatformDesireNextYear



6 Top 10 WebFrameDesireNextYear

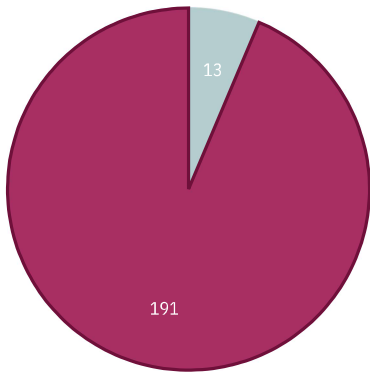
7



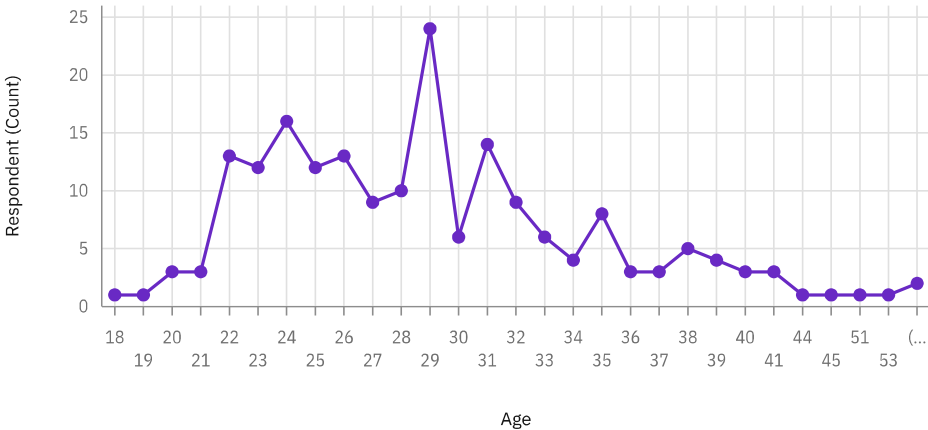
Demographics

Total Respondent vs Gender

Gender
● Woman ● Man



Total Respondent vs Age



8 Total Respondent in Country

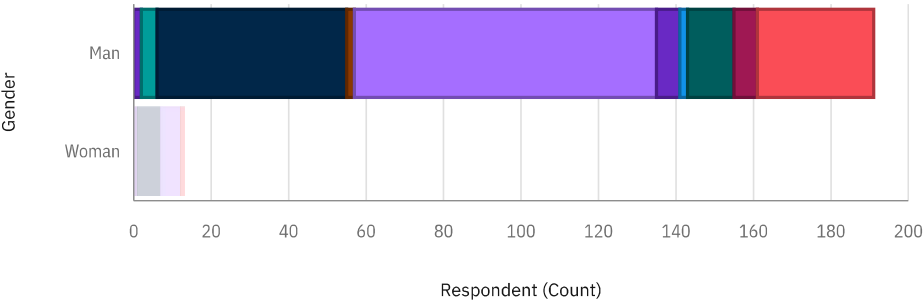
Respondent (Count)
1 2,805



9

10 Total Respondent by Gender and EdLevel

EdLevel
● (no value) ● Associate degree ● Bachelor's degree (BA, BS, B.Eng....
● I never completed any formal edu... ● Master's degree (MA, MS, M.Eng.,...
● Primary/elementary school ● Professional degree (JD, MD, etc.) ● Other doctoral degree (Ph.D, Ed.D...
● Some college/university study wit... ● Secondary school (e.g. American ...



11

Filter(s) applied to the visualization(s):**Widget 1**

LanguageWorkedWith Top 10

Widget 2

DatabaseWorkedWith Top 10

Widget 3

WebFrameWorkedWith Top 10 by Respondent

Widget 4

LanguageDesireNextYear Top 10 by Respondent

Widget 5

DatabaseDesireNextYear Top 10

Widget 6

PlatformDesireNextYear Includes: AWS, Android, Arduino, Docker, Google Cloud Platform, Heroku, iOS, WordPress, Windows, Slack, Raspberry Pi, Other(s):, Microsoft Azure, MacOS, Linux, Kubernetes, IBM Cloud or Watson

Widget 7

WebFrameDesireNextYear Top 10 by Respondent

Widget 8

Gender Includes: Man

Country Includes: Russian Federation

Gender Includes: Man, Woman

Widget 9

Gender Includes: Man

Country Includes: Russian Federation

Gender Includes: Man, Woman

Widget 10

Gender Includes: Man

Country Includes: Russian Federation

Gender Includes: Man, Woman

Widget 11

Gender Includes: Man

Country Includes: Russian Federation

Gender Includes: Man, Woman