

# HR Analytics Dashboard

Human Resources

Research &  
Development

Sales

Count of Employee

1473

Attrition Count

237

Attrition Rate

16.1%

Average Age

37

Average Income Monthly

6.5K

Avg Duration

7.0

## Gender Distribution

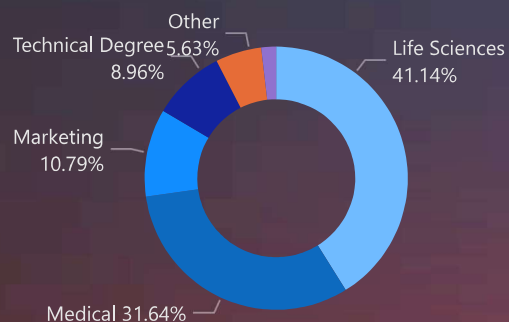
Male

Female

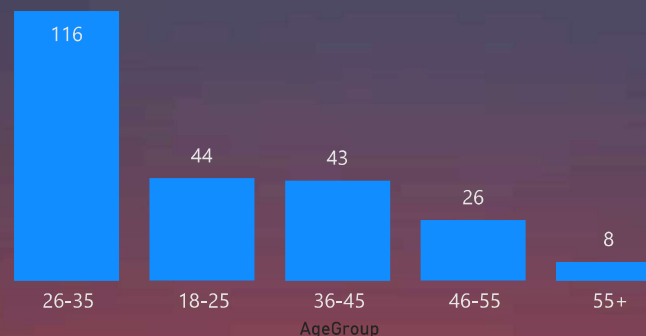
150

87

## Attrition by Education



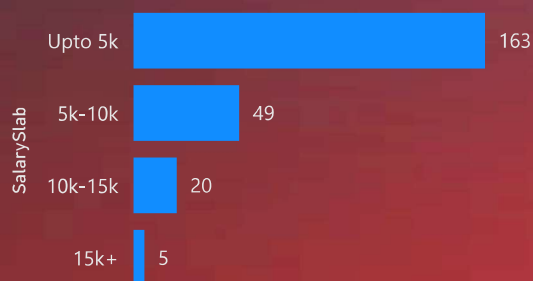
## Attrition by Age



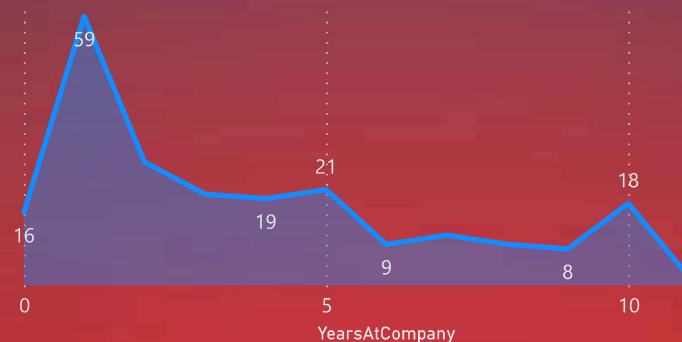
## Job Role

	1	2	3	4	Total
Healthcare Representative	2	2	1	4	9
Human Resources	5	2	3	2	12
Laboratory Technician	20	8	21	13	62
Manager	1	2	1	1	5
Manufacturing Director	2	2	4	2	10
Research Director	0	1	1	0	2
Research Scientist	13	10	15	9	47
Sales Executive	16	9	18	14	57
Sales Representative	7	10	9	7	33
Total	66	46	73	52	237

## Attrition by Salary



## Attrition by Year



## Attrition by Salary

