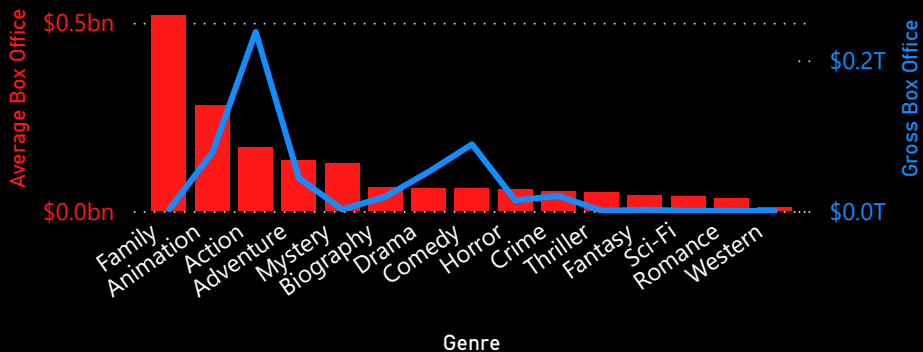


MOVIE PROFITABILITY ANALYSIS DASHBOARD

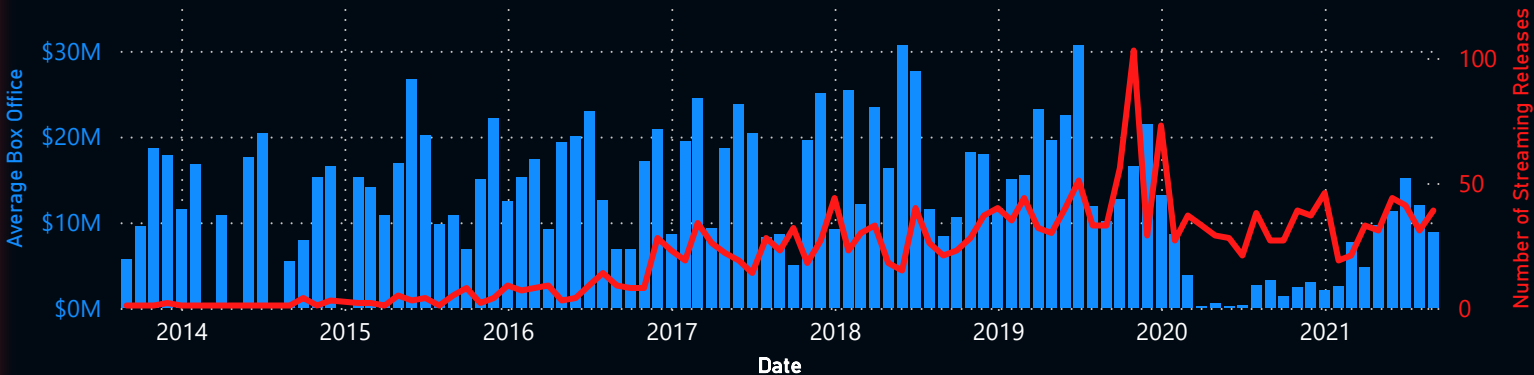
Box Office by Genre

● Sum of AverageCollection ● Sum of GrossCollection

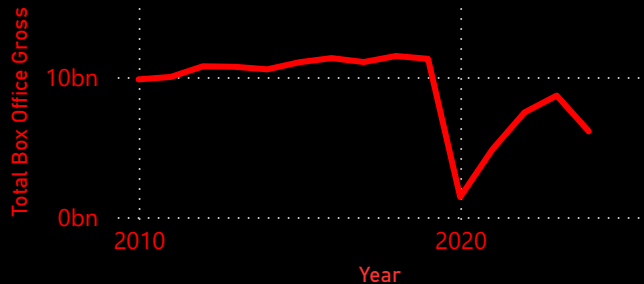


Average Box Office vs Number of Streaming Releases by Date

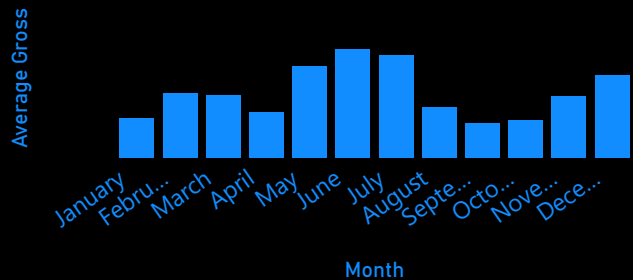
● Sum of avg_boxoffice ● Sum of Num Streaming Releases



Total Box Office Gross by Year



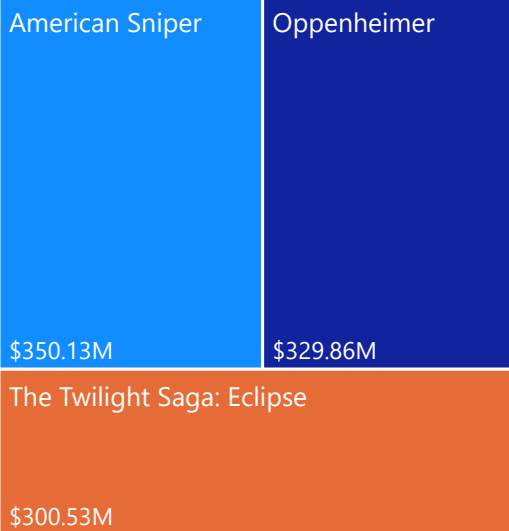
Average Box Office by Month



Genre

Drama

Top Grossing Movies of Genre



Directors by Rating and Revenue

Director	Average Rating	Total Revenue
Steven Spielberg	7.44	\$9,629,049,336
Anthony Russo	7.58	\$6,844,249,128
Peter Jackson	7.75	\$6,618,045,694
Michael Bay	6.48	\$6,451,692,664
James Cameron	7.87	\$6,248,088,536
Christopher Nolan	8.16	\$5,153,548,050
David Yates	7.20	\$5,044,548,416
J.J. Abrams	7.30	\$4,659,375,408
Tim Burton	6.98	\$4,456,348,895
Ron Howard	6.83	\$4,388,092,584
Jon Favreau	6.90	\$4,364,675,885
Robert Zemeckis	7.24	\$4,286,713,811
Ridley Scott	6.93	\$4,006,715,636
Chris Columbus	6.64	\$3,969,413,404

Maximum Increase by Genre

