



# AMAZON SALES DASHBOARD

REVENUE

PROFIT

Country



All



Total Profit

44.17M

Total Orders

100

Total Cost

93.18M

Total Revenue

137.35M

Total Unit Sold

513K

Weektype



All



Item Type



All



Month



All



Year



All



Quarter

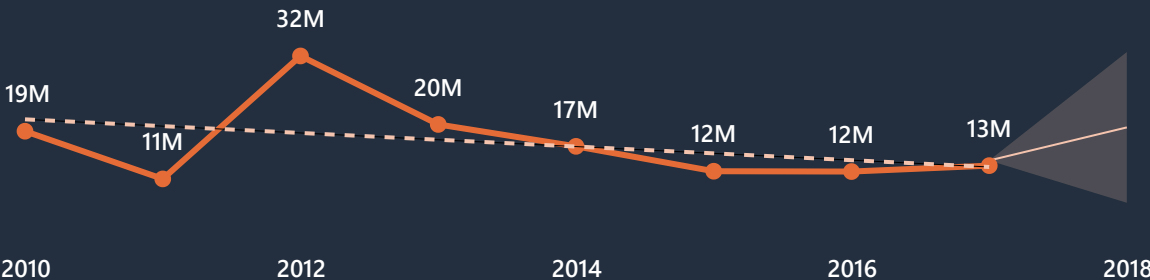


All

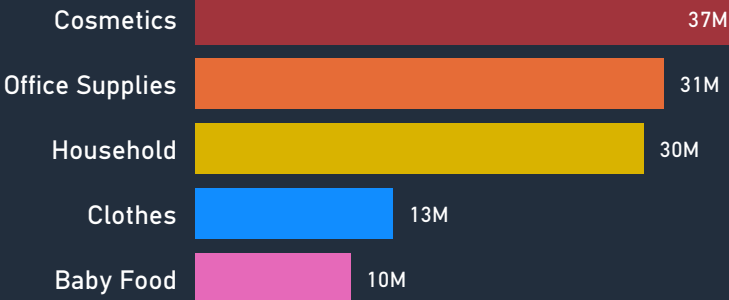


## Revenue by Date

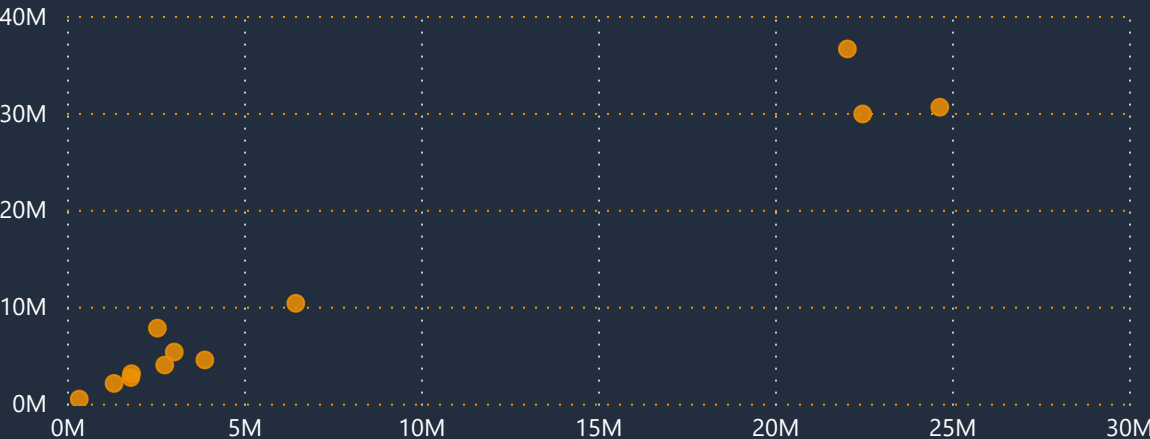
### Total Revenue by Year



## Top 5 Item by Revenue



## Total Cost and Total Revenue by Item Type



## Total Revenue by Country



# AMAZON SALES DASHBOARD

REVENUE

PROFIT

Total Profit

44.17M

Country

All

Region

All

Year

All

Quarter

All

Month

All

Country

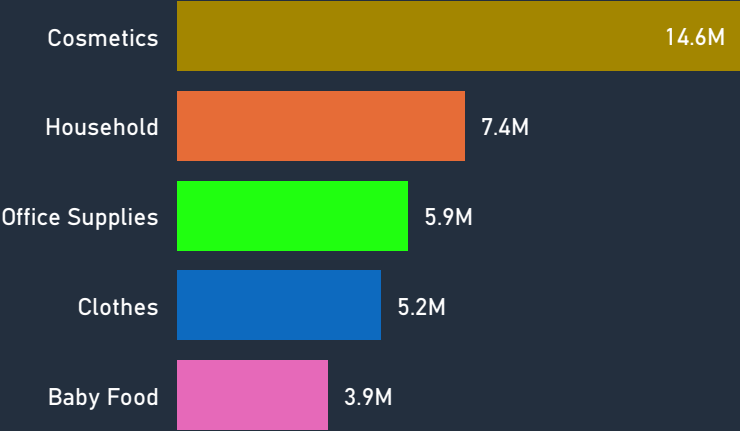
Sum of Total Revenue

Sum of Total Profit

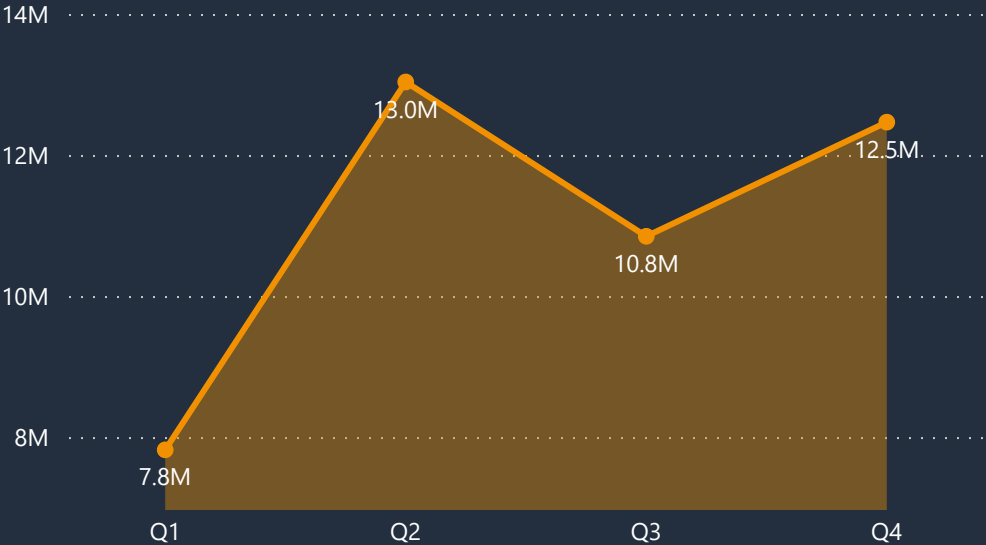
Profit Margin

Zambia	6,23,289.30	2,25,246.90	0.36
United Kingdom	1,88,452.14	46,735.86	0.25
Tuvalu	25,33,654.00	9,51,410.50	0.38
Turkmenistan	58,22,036.20	12,67,258.40	0.22
The Gambia	54,49,517.95	13,85,883.27	0.25
Syria	35,304.72	9,119.44	0.26
Switzerland	38,08,901.49	15,12,729.45	0.40
Sri Lanka	30,39,414.40	12,08,744.24	0.40
Spain	30,15,902.51	7,47,939.49	0.25
South Sudan	1,73,676.25	53,252.50	0.31
Solomon Islands	7,59,202.72	2,85,087.64	0.38
Slovenia	2,21,117.00	72,975.60	0.33
Slovakia	26,344.26	10,795.23	0.41
Total	13,73,48,768.31	4,41,68,198.40	0.32

Top 5 Items by Total Profit



Total Profit by Quarter



Profit Margin and Total Profit by Item Type

