

Credit Card Transaction Report

Total Revenue

55M

Total Amount

45M

Total Interest

8M

Total Count

656K

Card_Category	Sum of Revenue	Sum of Total_Trans_Amt	Sum of Interest_Earned
Blue	46139398	36957875	6495888
Silver	5586332	4586746	812081
Gold	2454072	2024078	373784
Platinum	1135608	953314	161629
Total	55315410	44522013	7843382

Q4

Q3

Q2

Q1

Week_Start_Date

All

Silver

Blue

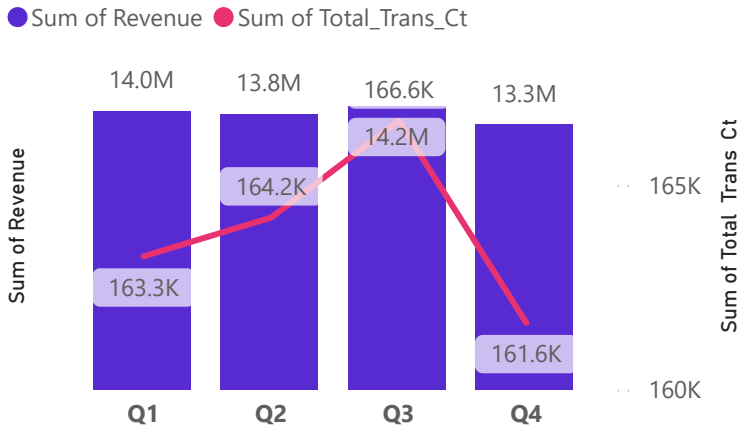
Gold

Platinum

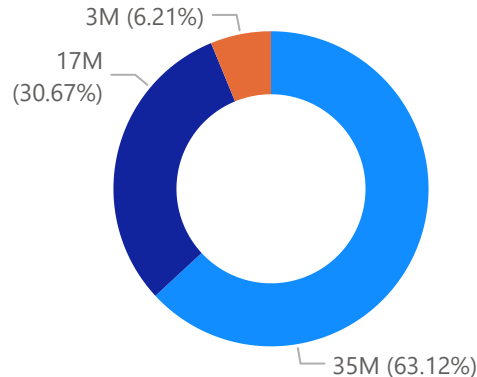
F

M

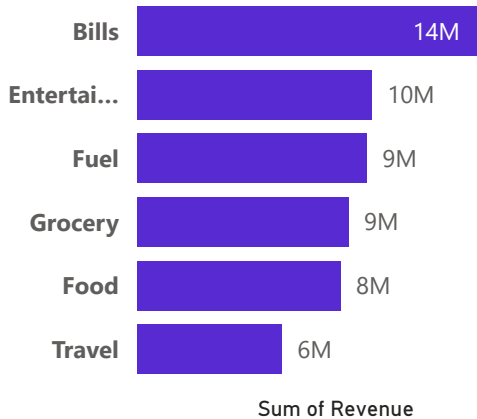
QTR Revenue and Transaction Count



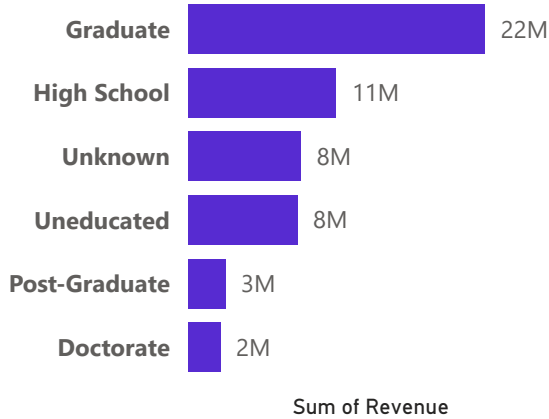
Revenue by Use Chip



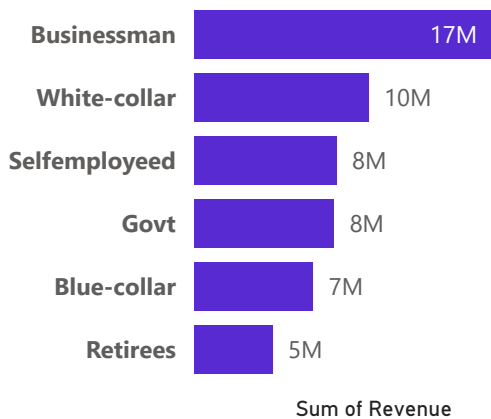
Revenue by Expenditure Type



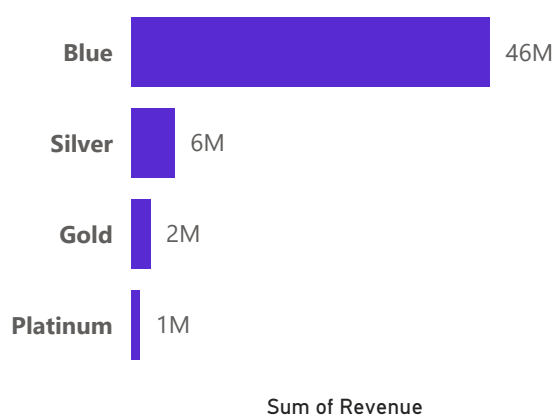
Revenue by Education



Revenue by Customer job



Revenue by Card Category



Credit Card Customer Report

Total Revenue

55M

Total Interest

8M

Total Income

576M

CSS

3.19

Q4

Q3

Q2

Q1

Week_Start_Date

All

Silver

Blue

Gold

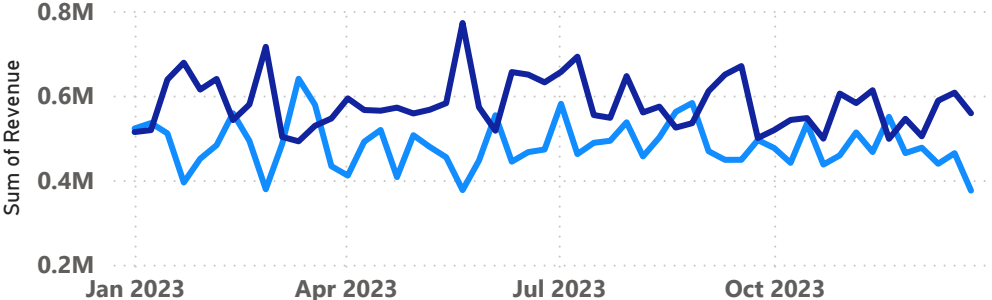
Platinum

M

F

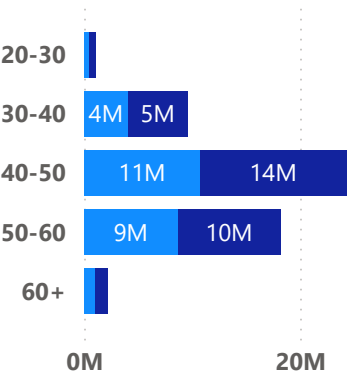
Total Revenue by Gender

Gender F M



Revenue by Age Group

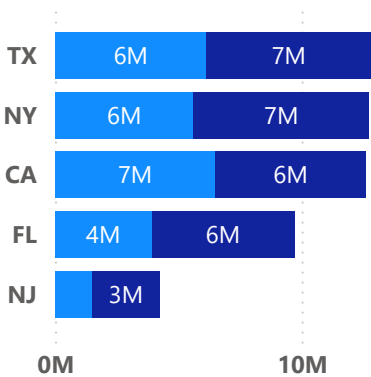
Gender F M



Customer_Job	Sum of Revenue	Sum of Interest_Earned	Sum of Income
Blue-collar	6904279	952801	72262158
Businessman	17387832	2539390	186959919
Govt	8111701	1160016	88773989
Retirees	4535184	630359	48675030
Selfemployed	8261758	1119742	75313288
White-collar	10114656	1441074	103930055
Total	55315410	7843382	575914439

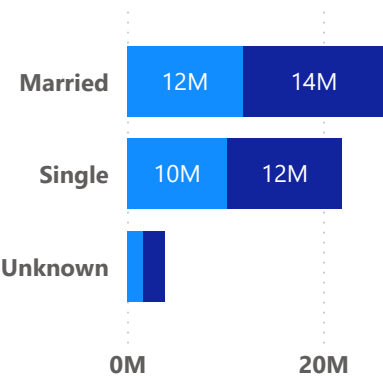
Top 5 States Revenue

Gender F M



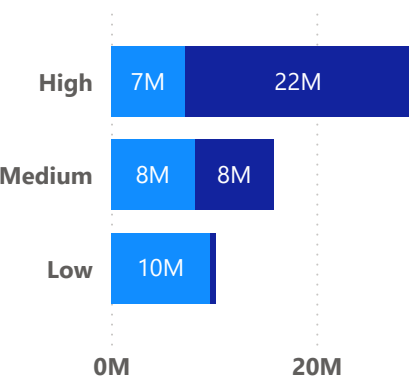
Marital Status

Gender F M



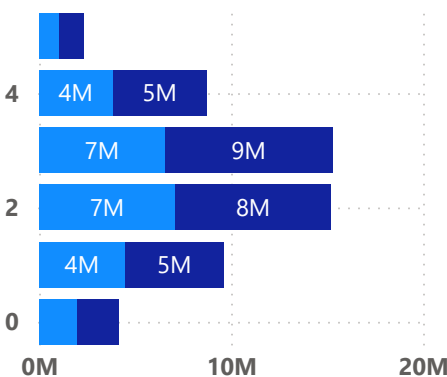
Revenue by Income

Gender F M



Dependent Count

Gender F M



Revenue by Education

Gender F M

