

Power BI Project

Virat Kohli Cricket Data Analysis

Problem 1: Analysis of Virat's top five-ground performance in 2021?

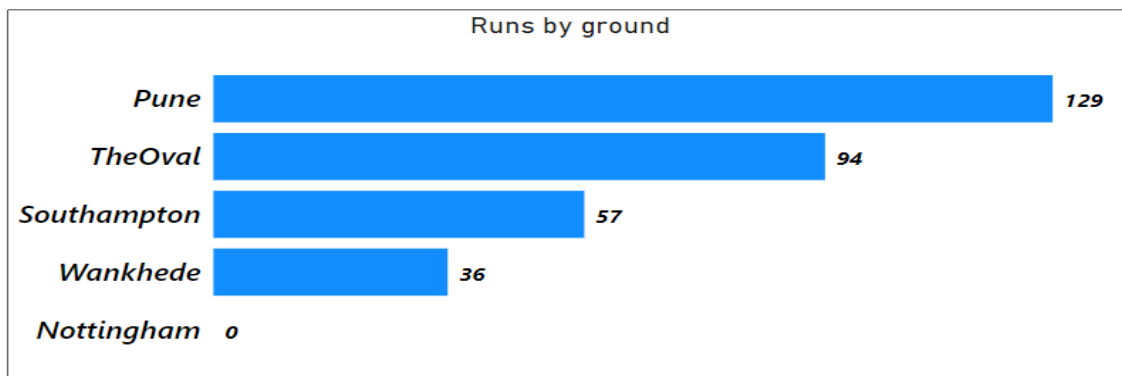
Problem 2: What were Virat Kohli's standout performances against Australia, England, South Africa, Pakistan, West Indies, and New Zealand in the years 2016, 2017, and 2018?

Problem 3: What was the total number of runs scored by Virat Kohli in the year 2018, and what were his batting averages in ODI, Test, and T20 formats for the same year?

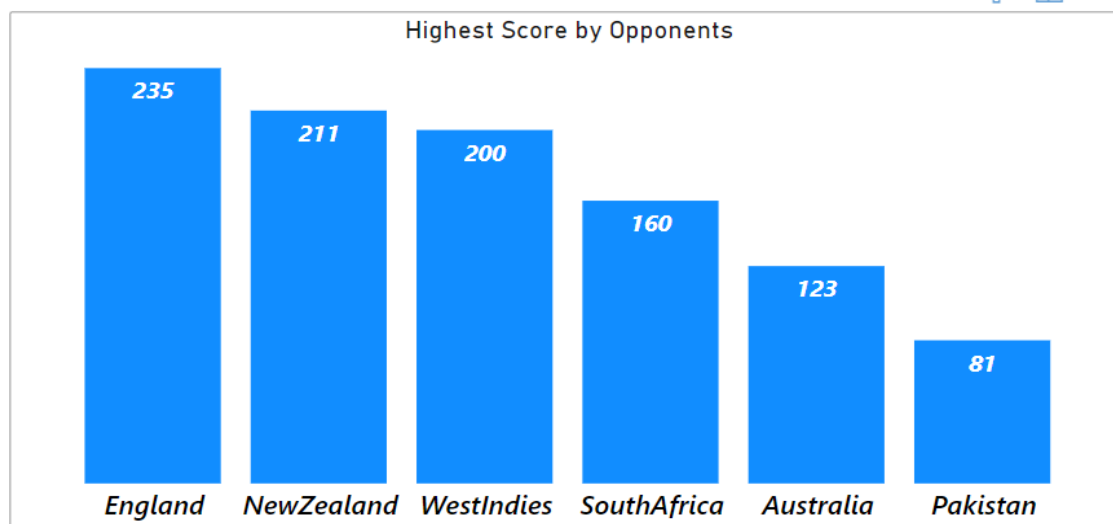
Problem 4: How many centuries and fifties did Virat Kohli score, and what are his total runs against opponents, excluding countries where he did not score at least 50 runs?

Solutions

Problem 1: Analysis of Virat's top five-ground performance in 2021?



Problem 2: What were Virat Kohli's standout performances against Australia, England, South Africa, Pakistan, West Indies, and New Zealand in the years 2016, 2017, and 2018?



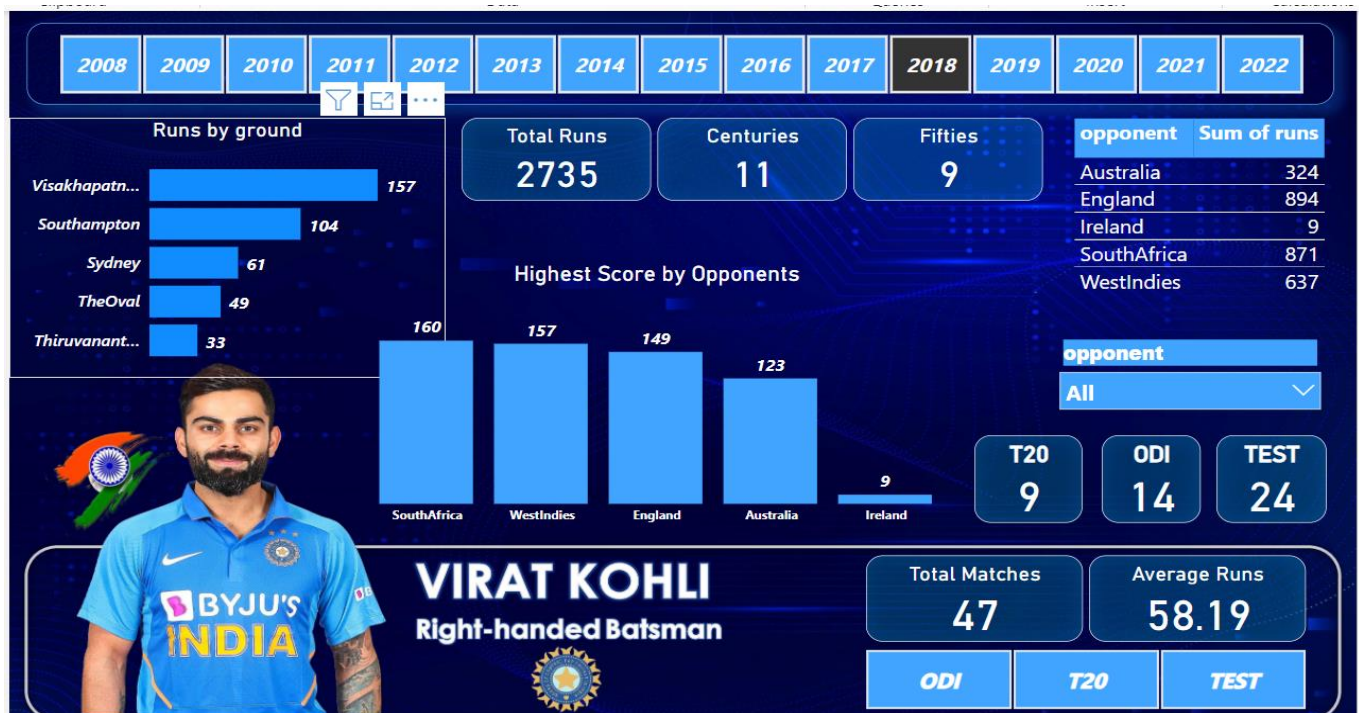
Problem 3: What was the total number of runs scored by Virat Kohli in the year 2018, and what were his batting averages in ODI, Test, and T20 formats for the same year?

Total Runs	ODI Avg.	TEST Avg.	T20 Avg.
2735	85.86	55.08	23.44

Problem 4: How many centuries and fifties did Virat Kohli score, and what are his total runs against opponents, excluding countries where he did not score at least 50 runs?

opponent	Centuries	Fifties	Total Runs
Afghanistan		2	117
Australia	15	22	4483
Bangladesh	5	4	1201
England	8	22	3903
NewZealand	8	13	2555
Pakistan	2	5	847
SouthAfrica	7	14	2893
SriLanka	13	17	3644
WestIndies	11	22	3653
Zimbabwe	1	1	279
Total	70	122	23575

Power BI Dashboard



For comprehensive details, we invite you to explore our [GitHub repository](#)