

Credit Card Transaction Report

Q4

Q3

Q2

Q1

Week_Start_Date

All

F

M

Silver

Blue

Gold

Platinum

Med

Low

High

Revenue

55M

Total Interst

8M

Amount

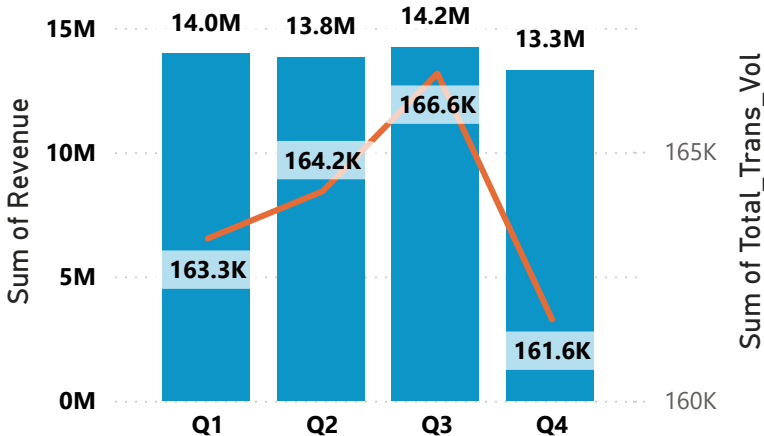
45M

Count

656K

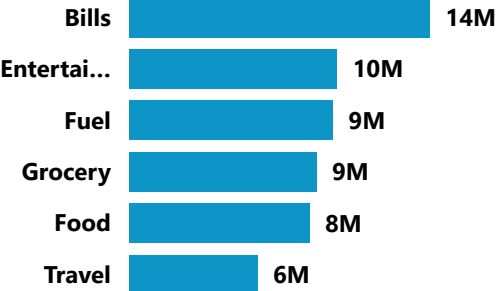
QTR Revenue and total trans count

Sum of Revenue Sum of Total_Trans_Vol

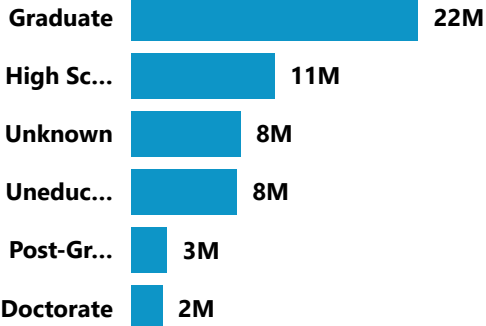


Card_Category	Sum of Revenue	Sum of Total_Trans_Amt	Sum of Interest_Earned
Blue	4,61,39,397.74	36957875	64,95,887.74
Silver	55,86,332.28	4586746	8,12,081.28
Gold	24,54,072.16	2024078	3,73,784.16
Platinum	11,35,608.05	953314	1,61,629.05
Total	5,53,15,410.23	44522013	78,43,382.23

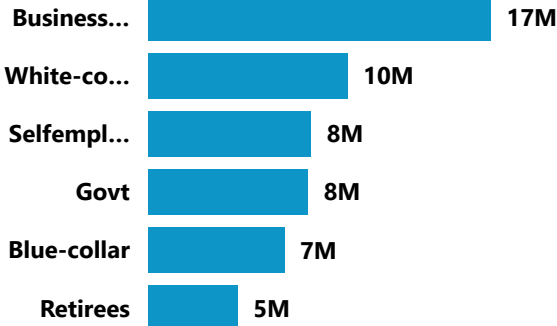
Revenue by Expenditure Type



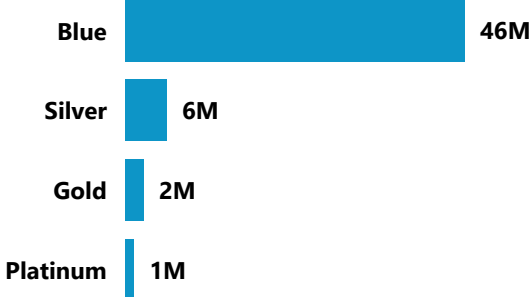
Revenue by Education Level



Revenue by Customer Job



Revenue by Card Category



Revenue by Card use chip

