

# HR ANALYTICS DASHBOARD

Count of Emplyee

1470

Attrition

237

Attrition Rate

16%

Avg Age

36.92


Avg Salary

6.5K

Avg Years

7.01

Attrition by Gender

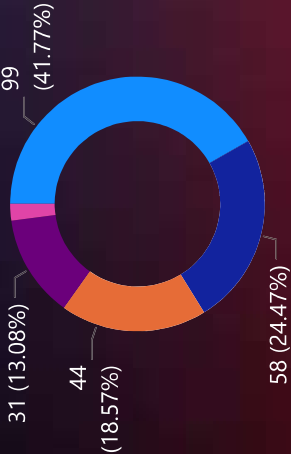


Human Resources

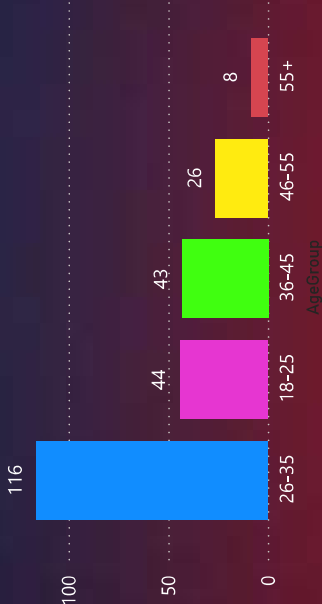
Research & Development

Sales

Attrition by Education



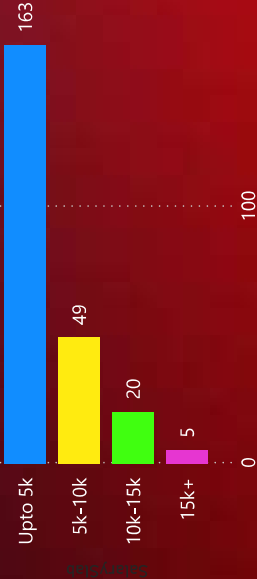
Attrition by Age



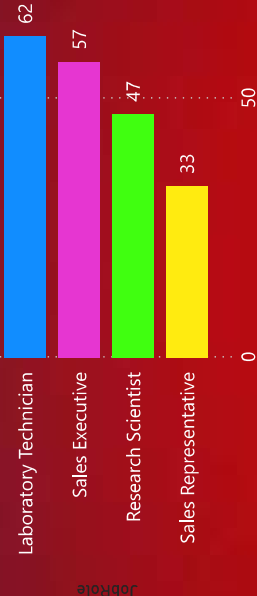
JobRole

|                        | 1  | 2  | 3  | 4  | Total |
|------------------------|----|----|----|----|-------|
| Laboratory Technician  | 20 | 8  | 21 | 13 | 62    |
| Sales Executive        | 16 | 9  | 18 | 14 | 57    |
| Research Scientist     | 13 | 10 | 15 | 9  | 47    |
| Sales Representative   | 7  | 10 | 9  | 7  | 33    |
| Human Resources        | 5  | 2  | 3  | 2  | 12    |
| Manufacturing Director | 2  | 2  | 4  | 2  | 10    |
| Total                  | 66 | 46 | 73 | 52 | 237   |

Attrition by Salary



Attrition by Job Role



Attrition by Years

