

SALES REPORT

Map

Sales analysis

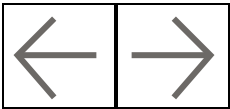
Region analysis

Ship





Sales Report



City ▼

All ▼

03.01.2018

30.12.2021

Category ▼

All ▼

2297,4K

Sum of Sales

598,6K

Sum of Profit

0,26

Profit ratio

59,90

Profit per order

229,87

Sales per customer

0,16

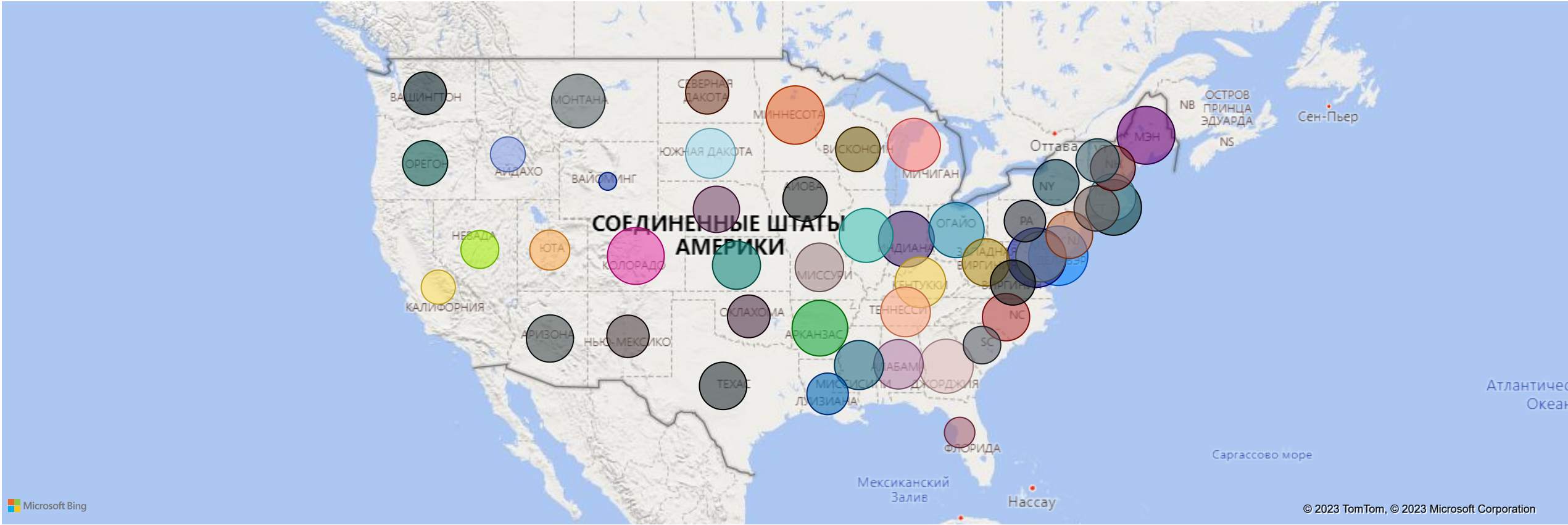
Average of Discount

37,873K

Sum of Quantity

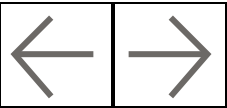
Profit ratio by State

State ● Delaware ● District of ... ● Minnesota ● Maine ● Colorado ● Indiana ● Arkansas ● Rhode Island ● Ohio ● Georgia ● Illinois ● Montana ● Michigan ● Kentucky ● Maryland ● South Da... ● Tennessee ▶





Sales Report



City

All

03.01.2018

30.12.2021

Category

All

2297,4K

Sum of Sales

598,6K

Sum of Profit

0,26

Profit ratio

59,90

Profit per order

229,87

Sales per customer

0,16

Average of Discount

37,873K

Sum of Quantity

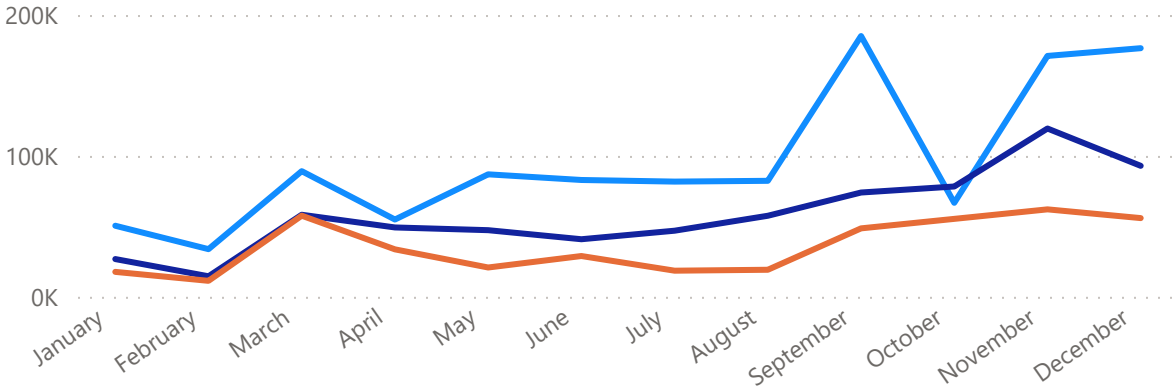
Sales by Month and Segment

Segment

Consumer

Corporate

Home Office



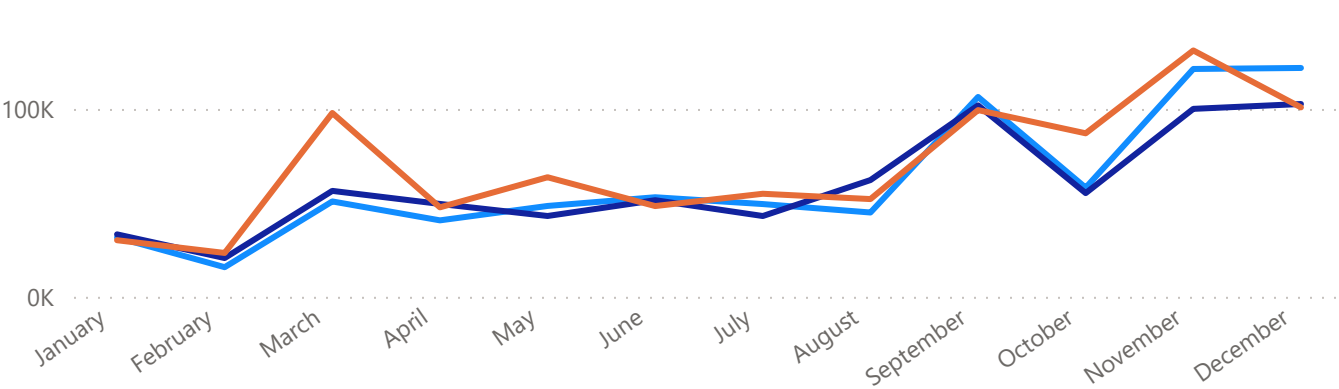
Sales by Month and Category

Category

Furniture

Office Supplies

Technology



Category

Product Name

"While you Were Out" Message Book, One Form per Page

#10- 4 1/8" x 9 1/2" Recycled Envelopes

#10- 4 1/8" x 9 1/2" Security-Tint Envelopes

#10 Gummed Flap White Envelopes, 100/Box

#10 Self-Seal White Envelopes

#10 White Business Envelopes, 4 1/8 x 9 1/2

#10-4 1/8" x 9 1/2" Premium Diaqonal Seam Envelopes

Total

Furniture

Sales

Profit

Office Supplies

Sales

Profit

Technology

Sales

Profit

Total

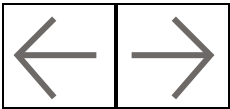
Sales

Profit

25	10	25	10
285	115	285	115
146	64	146	64
42	17	42	17
109	52	109	52
489	224	489	224
176	63	176	63
742006	140296	719127	235748
836221	222579	2297354	598623



Sales Report



City

All

03.01.2018



30.12.2021



Category

All

2297,4K

Sum of Sales

598,6K

Sum of Profit

0,26

Profit ratio

59,90

Profit per order

229,87

Sales per customer

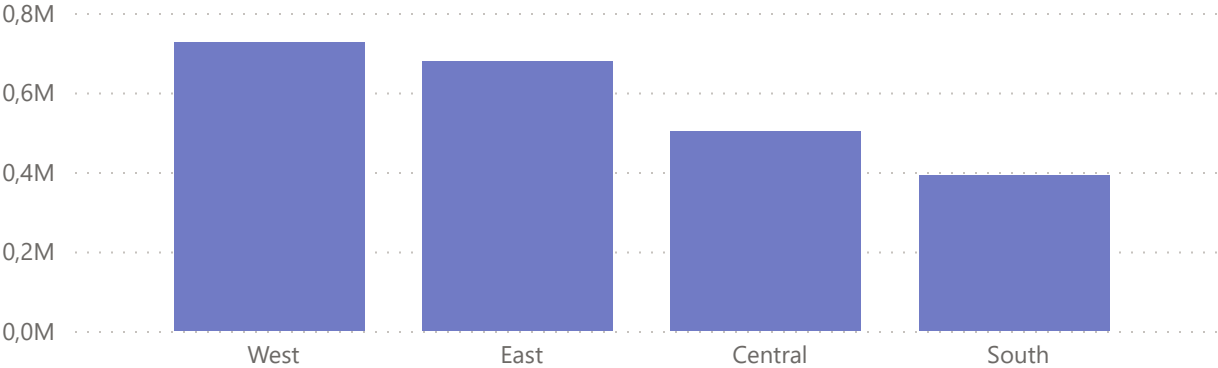
0,16

Average of Discount

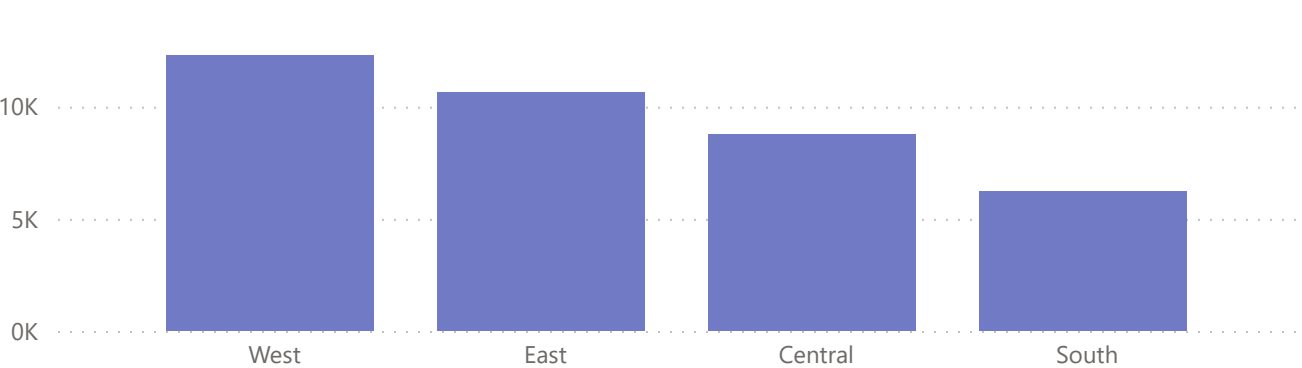
37,873K

Sum of Quantity

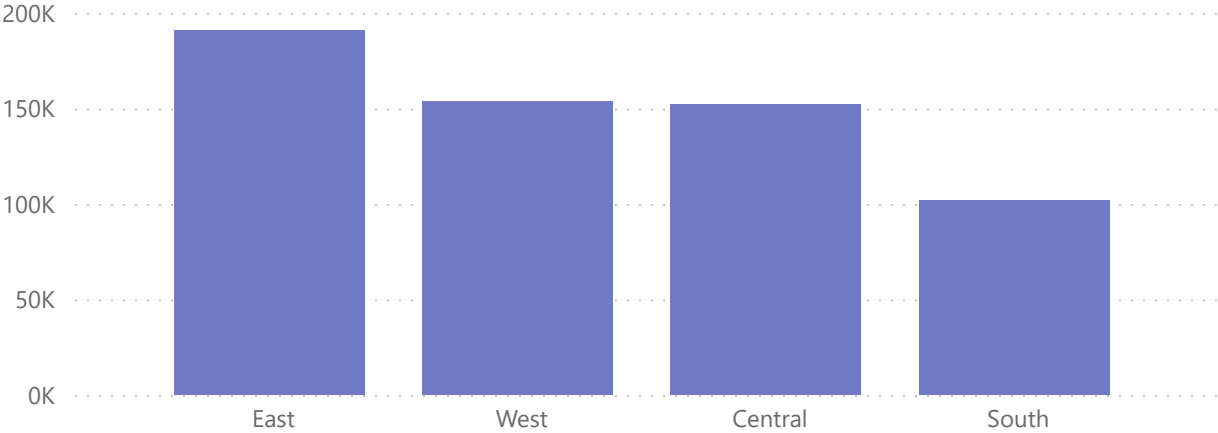
Sales by Region



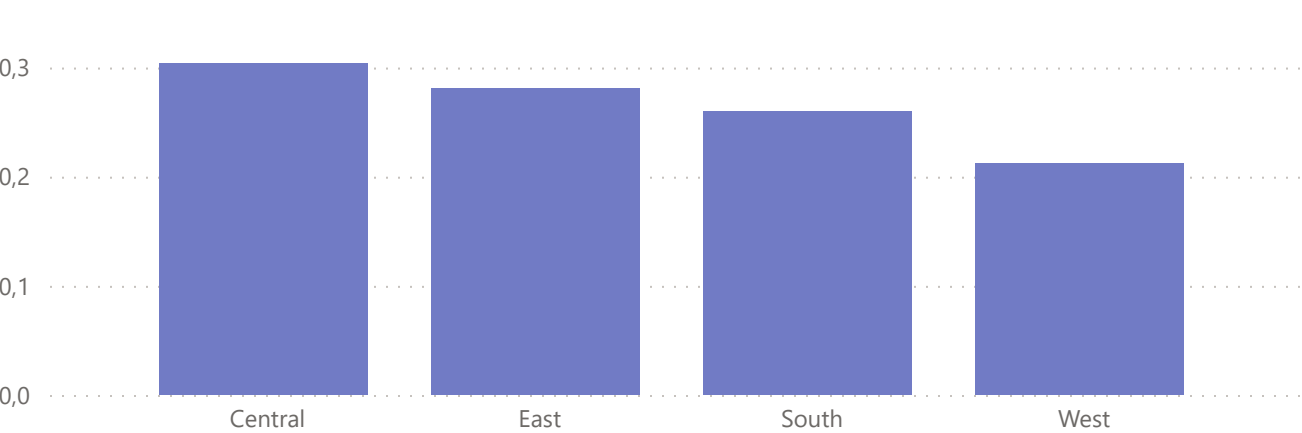
Quantity by Region



Profit by Region




Profit ratio by Region





Sales Report



City

All

03.01.2018



30.12.2021



Category

All

2297,4K

Sum of Sales

598,6K

Sum of Profit

0,26

Profit ratio

59,90

Profit per order

229,87

Sales per customer

0,16

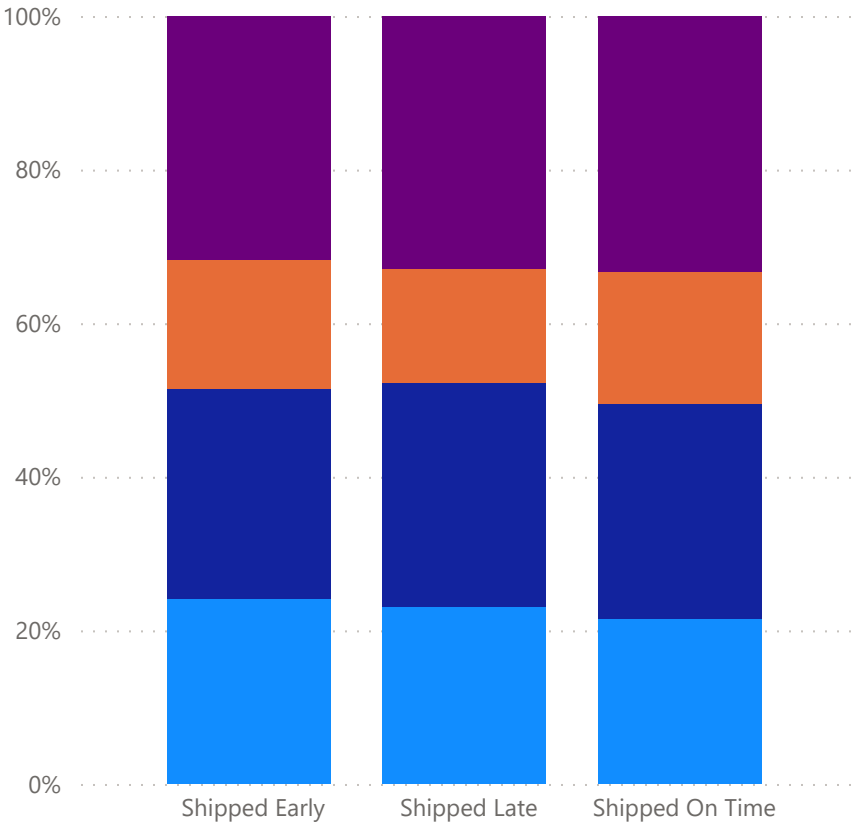
Average of Discount

37,873K

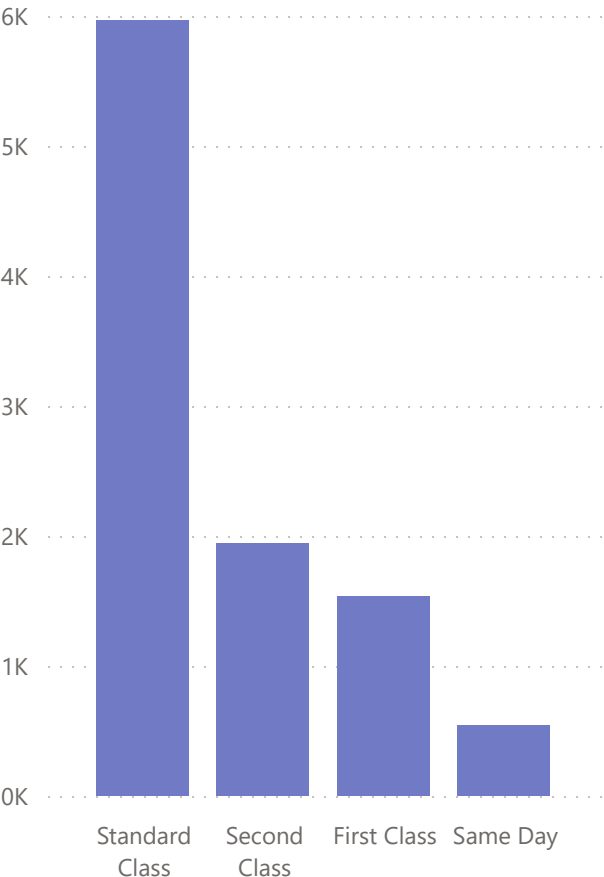
Sum of Quantity

Quantity by Ship Status and Region

Region Central East South West



Count of Order by Ship Mode



Sales by Customer Name

