

BANK LOAN REPORT | SUMMARY



SUMMARY

OVERVIEW

DETAILS

Purpose
All

Grade
All

Verification Status
All

Total Loan Applications

38.6K

MTD

4.3K

MOM

6.9%

Total Funded Amount

\$435.8M

MTD

\$54.0M

MOM

13.0%

Total Amount Received

\$473.1M

MTD

\$58.1M

MOM

15.8%

Avg Interest Rate

12.0%

MTD

12.4%

MOM

3.5%

Avg DTI

13.3%

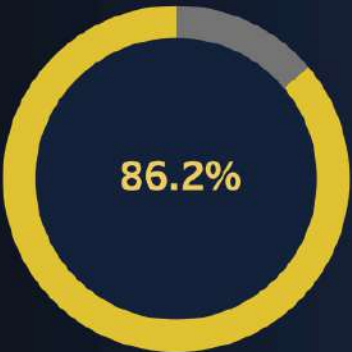
MTD

13.7%

MOM

2.7%

GOOD LOAN ISSUED



Good Loan Application

33.2K

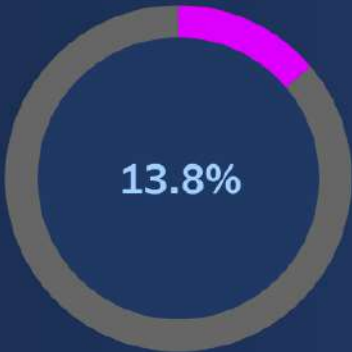
Good Loan Funded Amount

\$370.2M

Good Loan Amount Received

\$435.8M

BAD LOAN ISSUED



Bad Loan Application

5.3K

Bad Loan Funded Amount

\$65.5M

Bad Loan Amount Received

\$37.3M

Loan Status

Loan Status	Total Loan Applications	Total Amount Received	Total Funded Amount	MTD Total Funded Amount	MTD Total Amount Received	Avg Int Rate	Avg DTI
Charged Off	5,333	\$37.3M	\$65.5M	\$8.7M	\$5.3M	13.88%	14.00%
Current	1,098	\$24.2M	\$18.9M	\$3.9M	\$4.9M	15.10%	14.72%
Fully Paid	32,145	\$411.6M	\$351.4M	\$41.3M	\$47.8M	11.64%	13.17%
Grand Total	38,576	\$473.1M	\$435.8M	\$54.0M	\$58.1M	12.05%	13.33%

BANK LOAN REPORT | OVERVIEW



SUMMARY

OVERVIEW

DETAILS

Select Measure
Total Loan Applications

Purpose
All

Grade
All

Verification Status
All

Total Loan Applications

38.6K

MTD

4.3K

MOM

6.9%

Total Funded Amount

\$435.8M

MTD

\$54.0M

MOM

13.0%

Total Amount Received

\$473.1M

MTD

\$58.1M

MOM

15.8%

Avg Interest Rate

12.0%

MTD

12.4%

MOM

3.5%

Avg DTI

13.3%

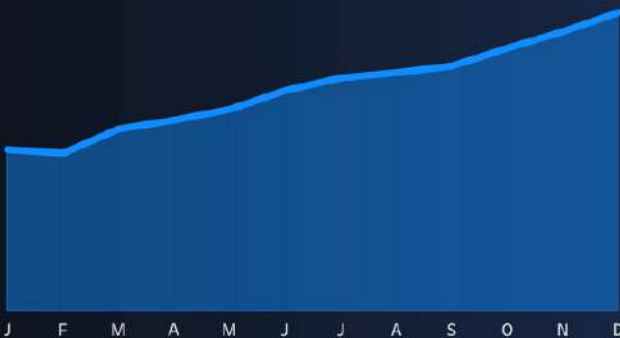
MTD

13.7%

MOM

2.7%

Total Loan Applications by Month



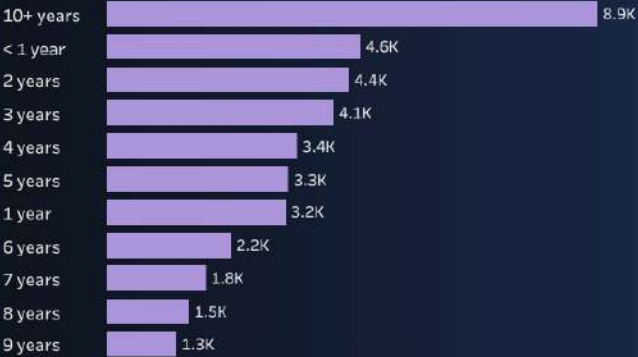
Total Loan Applications by State



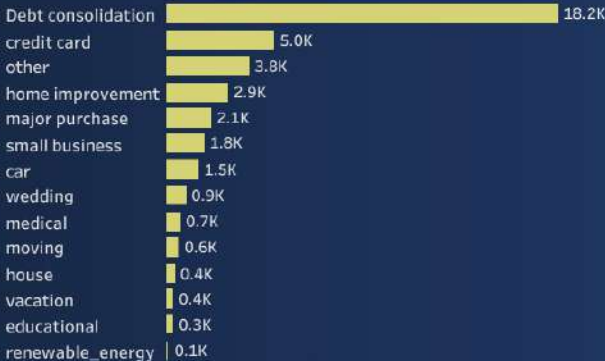
Total Loan Applications by Term




Total Loan Applications by Emp Length



Total Loan Applications by Purpose



Total Loan Applications by Home Ownership



BANK LOAN REPORT | OVERVIEW



Total Loan Applications

38.6K

MTD

4.3K

MOM

6.9%

Total Funded Amount

\$435.8M

MTD

\$54.0M

MOM

13.0%

Total Amount Received

\$473.1M

MTD

\$58.1M

MOM

15.8%

Avg Interest Rate

12.0%

MTD

12.4%

MOM

3.5%

Avg DTI

13.3%

MTD

13.7%

MOM

2.7%

SUMMARY

OVERVIEW

DETAILS

Select Measure

Total Loan Applications

Purpose

All

Grade

All

Verification Status

All

Id	Purpose	Home Ownership	Grade	Sub Grade	Issue Date	Loan Amount	Int Rate	Installment	Total Payment
54734	Debt consolidation	RENT	B	B4	8/9/2021	25,000	0	829	29,330
55742	credit card	RENT	B	B5	5/8/2021	7,000	0	228	8,216
57245	Debt consolidation	OWN	C	C2	3/10/2021	1,200	0	41	1,458
57416	Debt consolidation	RENT	C	C3	11/9/2021	10,800	0	367	13,208
58915	Debt consolidation	RENT	B	B3	4/8/2021	7,500	0	162	5,844
59006	credit card	MORTGAGE	C	C5	9/9/2021	3,000	0	103	3,705
61390	credit card	MORTGAGE	A	A5	2/10/2021	4,000	0	125	4,452
61419	Debt consolidation	RENT	D	D2	2/10/2021	5,600	0	194	6,475
62102	Debt consolidation	RENT	B	B1	4/10/2021	3,200	0	103	3,414
65426	car	MORTGAGE	B	B1	8/9/2021	4,000	0	131	2,755
65640	home improvement	MORTGAGE	C	C2	5/8/2021	5,000	0	87	3,154
66431	Debt consolidation	RENT	B	B5	2/9/2021	2,525	0	84	3,028
66749	Debt consolidation	MORTGAGE	C	C4	12/8/2021	10,625	0	360	12,975
66943	Debt consolidation	RENT	B	B4	8/10/2021	2,800	0	62	3,144
66964	Debt consolidation	MORTGAGE	D	D3	6/8/2021	7,500	0	254	9,129
67503	Debt consolidation	MORTGAGE	A	A4	10/9/2021	10,000	0	316	11,280
68163	small business	MORTGAGE	A	A3	2/10/2021	3,000	0	93	3,342
68381	Debt consolidation	RENT	A	A5	3/8/2021	6,625	0	210	7,542
68817	major purchase	MORTGAGE	C	C1	3/8/2021	10,000	0	328	11,709
68926	moving	RENT	D	D2	8/8/2021	2,300	0	78	2,797
69001	credit card	MORTGAGE	A	A5	9/9/2021	15,000	0	477	17,136
69124	Debt consolidation	MORTGAGE	B	B4	3/8/2021	18,000	0	584	21,028