

# Credit Card Transaction Report

Total  
Revenue  
**55.3M**

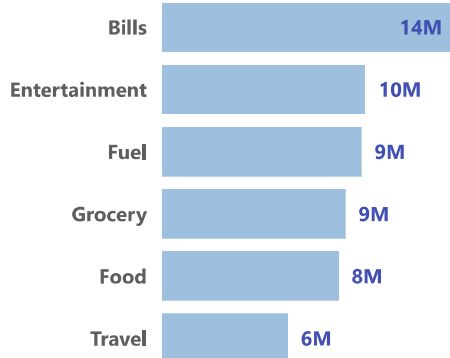
Total  
Interest  
**7.8M**

Transacation  
Amount  
**44.5M**

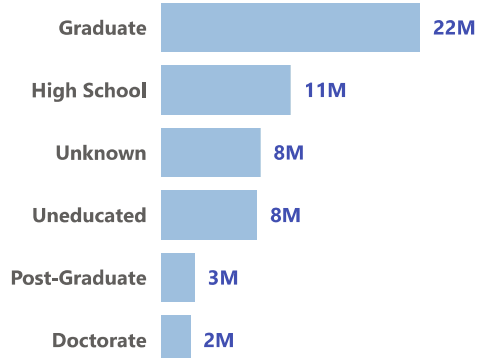
transaction  
Count  
**656K**

Card_Category	Sum of Revenue	Sum of Total_Trans_Amt	Sum of Interest_Earned
Blue	46139398	36957875	6495888
Silver	5586332	4586746	812081
Gold	2454072	2024078	373784
Platinum	1135608	953314	161629
Total	55315410	44522013	7843382

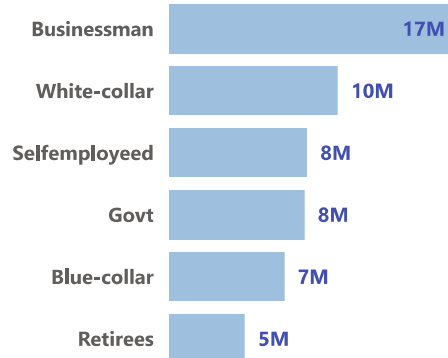
## Revenue by Exp Type



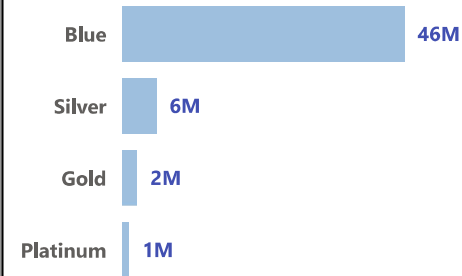
## Revenue by Education\_Level



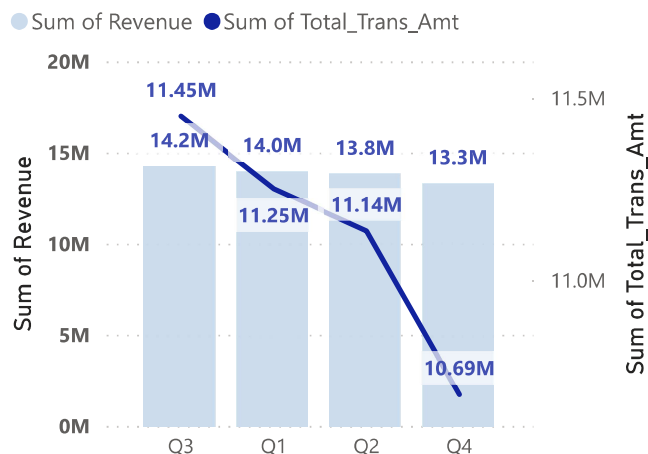
## Revenue by customer Job



## Revenue by Card



## QTR Revenue and Total Trans Count



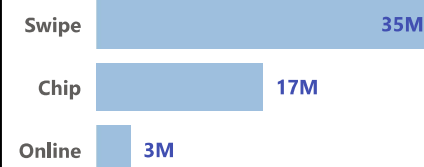
Week\_Start\_Date  
All

F M

Silver Blue Gold Platin...

Med Low High

## Revenue by use Chip



# Credit Card Customer Report

Total  
Revenue  
**55.3M**

Total  
Interest  
**7.8M**

Income  
**576M**

CSS  
**3.19**



Week\_Start\_Date  
All

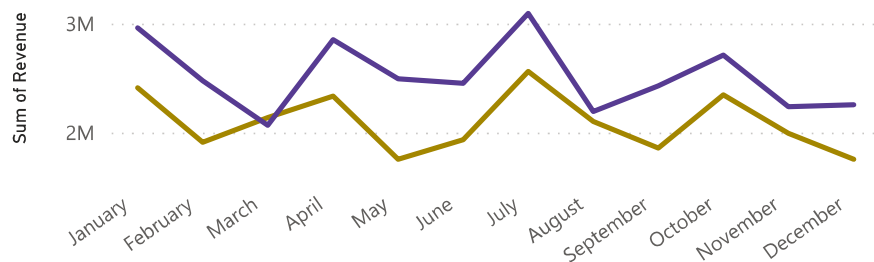


F M

Swipe Online Chip

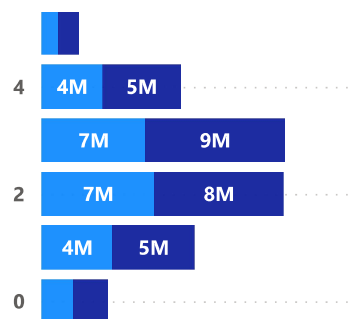
Revenue by Month

Gender ● F ● M



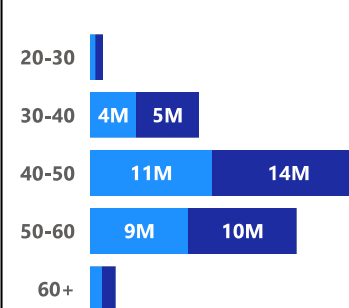
Revenue by Dependent

Gen... ● F ● M



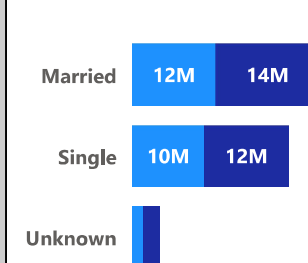
Revenue by AgeGroup

Gender ● F ● M



Revenue by Marital Status

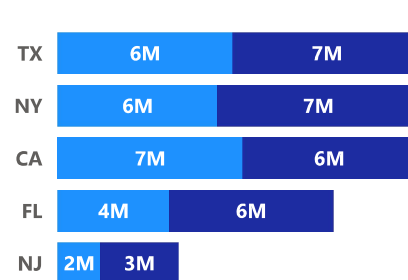
Gen... ● F ● M



Customer_Job	Sum of Revenue	Sum of Interest_Earned	Sum of Income
Businessman	17387832	2539390	186959919
White-collar	10114656	1441074	103930055
Selfemployed	8261758	1119742	75313288
Govt	8111701	1160016	88773989
Blue-collar	6904279	952801	72262158
Retirees	4535184	630359	48675030
<b>Total</b>	<b>55315410</b>	<b>7843382</b>	<b>575914439</b>

Revenue by Top 5 State

Gender ● F ● M



Revenue by IncomeGroup

