

FILTER PANEL

Outlet Location Ty... ▾

All ▾

Outlet Size ▾

All ▾

Item Type ▾

All ▾

**\$1.00M**

TOTAL SALES



**\$141**

AVG SALES



**7060**

NO OF ITEMS



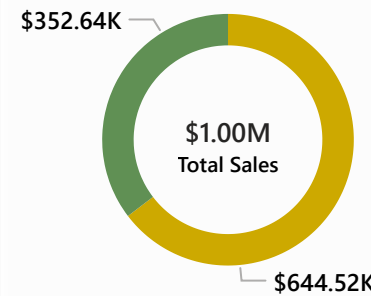
**3.9**

AVG RATING



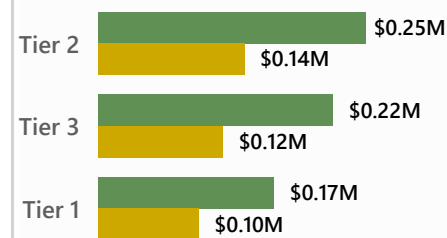
FAT CONTENT

Low Fat Regular

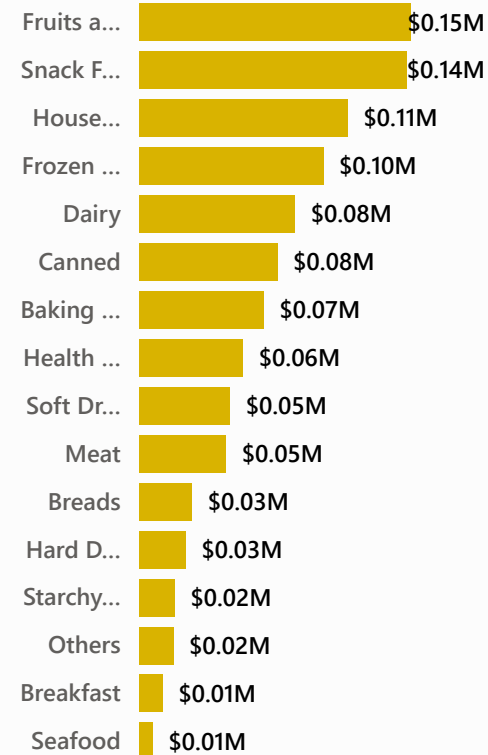


FAT BY OUTLET

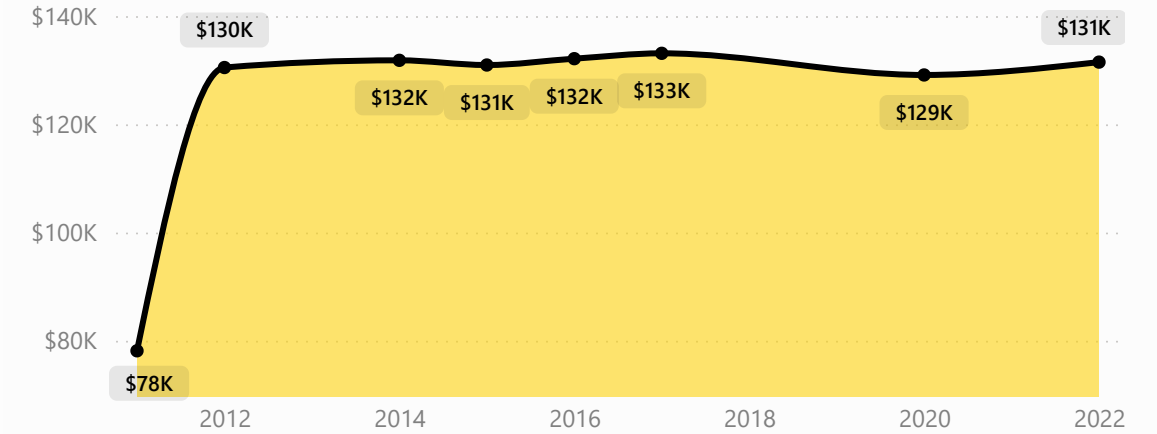
Low Fat Regular



ITEM TYPES

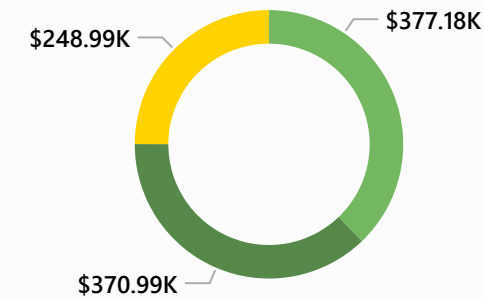


OUTLET ESTABLISHMENT

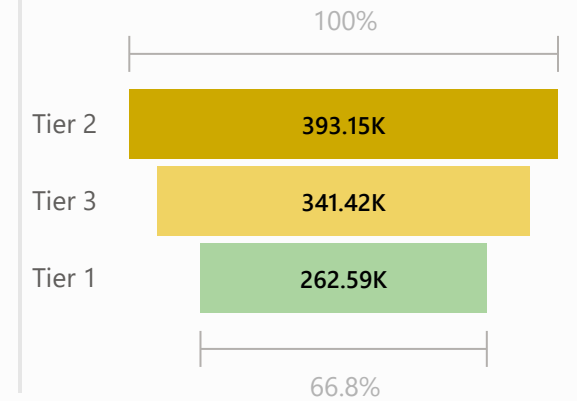


OUTLET SIZE

Medium Small High



OUTLET LOCATIONS



OUTLET TYPE

Outlet Type	Total Sales	No of Items	Avg Sales	Avg Rating	Item Visibility
Grocery Store	\$78.13K	555	\$141	3.9	56.31
Supermarket Type1	\$787.55K	5577	\$141	3.9	338.65
Supermarket Type2	\$131.48K	928	\$142	3.9	56.62