



# IMPACT OF SOCIAL MEDIA ON STUDENTS

## Academic\_Level

- ☐ Graduate
- ☐ High School
- ☐ Undergraduate

## Gender

- ☐ Female
- ☐ Male

## Country

- ☐ Afghanistan
- ☐ Albania
- ☐ Andorra

## Age

18 24



## Student by Relationship\_Status

In Relationship	163
Single	157
Complicated	5

Total students

325

Avg. Usage Hours

4.78

Avg. Sleep Hours

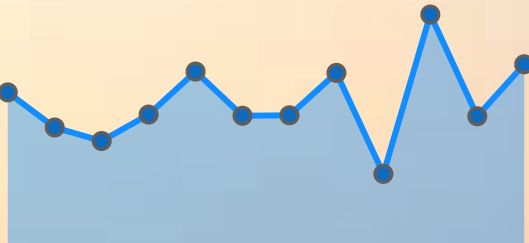
7.03

Affected Academically(%)


61.23%

Avg Usage Hours by Academic\_Level and Month

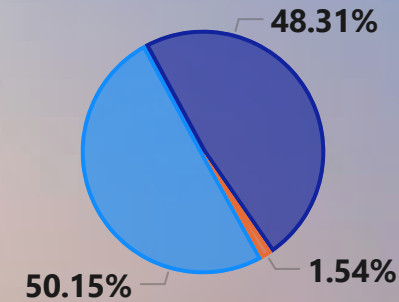
Avg Usage Hours



Mental\_Health\_Score and Addicted\_Score



Student Status Distribution



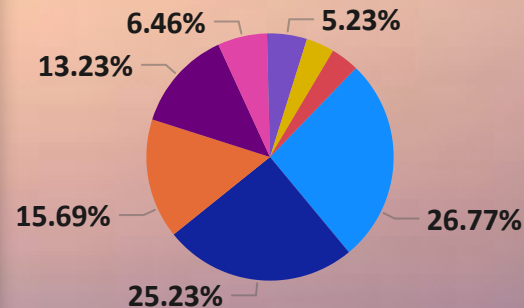
## Student Profile

Count of Student_ID	Gender
48	Female
277	Male

Gender	Sum of Addicted_Score
Female	293
Male	1736

Conflict Level	Sum of Age
High	4309
Low	765
Medium	2044
Total	7118

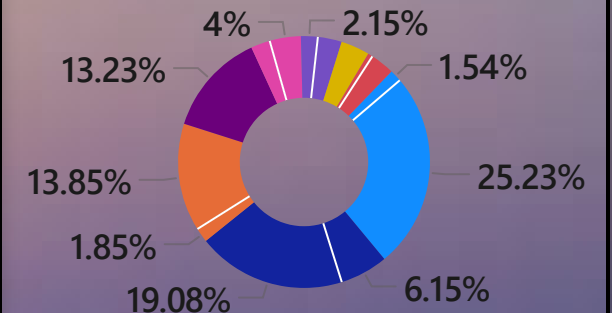
Most Used Platform by Academic Level



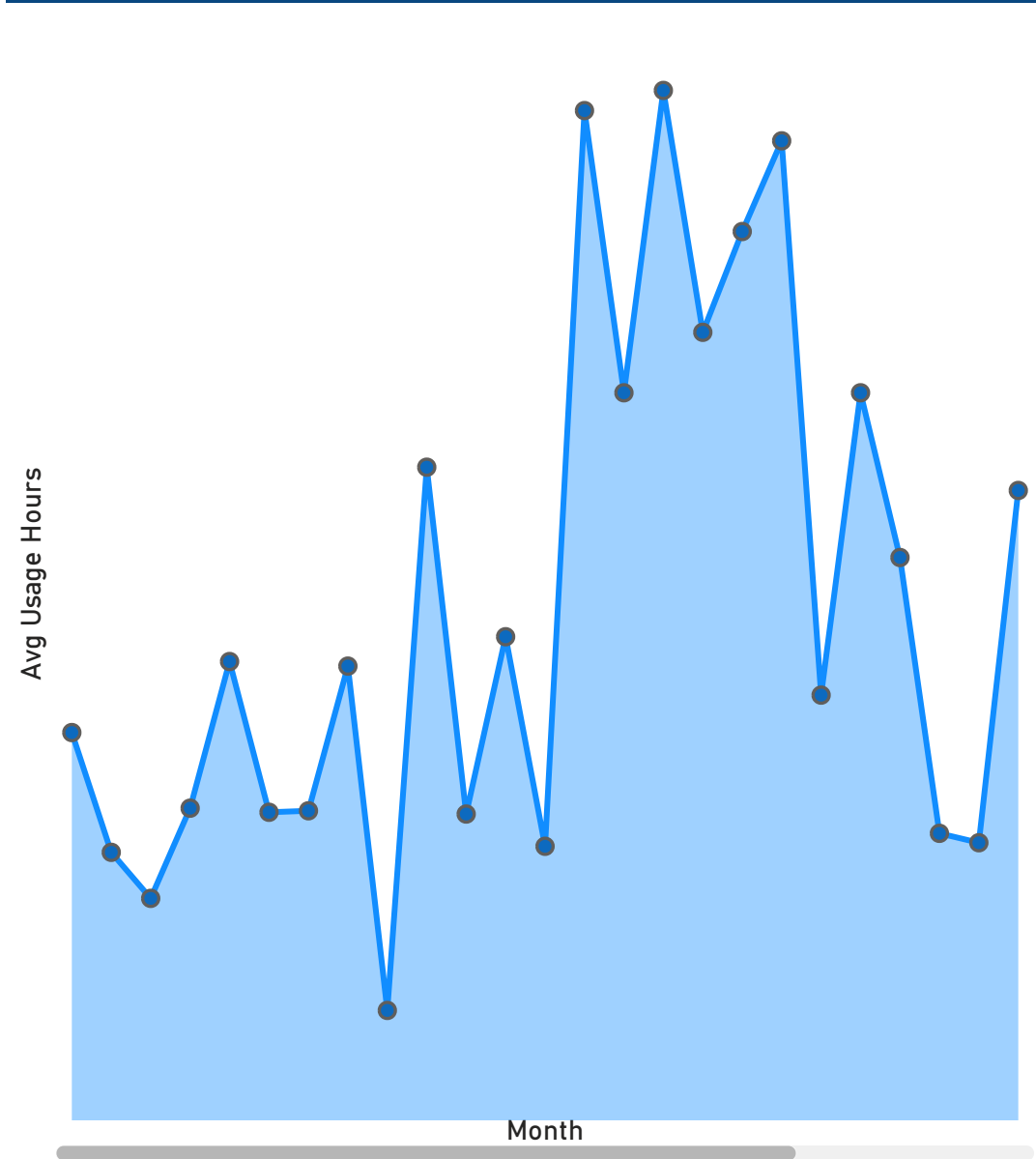
Avg Daily Usage Hours by Gender



Most Used Platform by Gender



Avg Usage Hours by Academic\_Level and Month



705

Total Students

4.92

Avg Usage Ho...

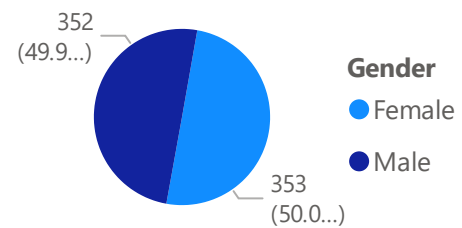
64.26%

Affected Acad...

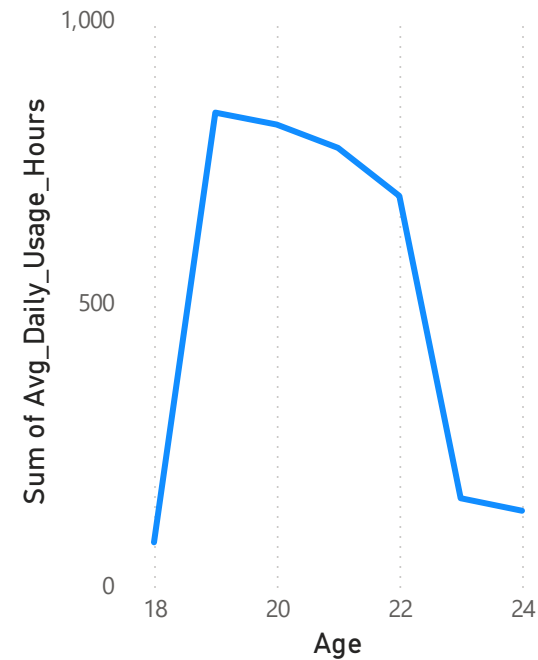
6.87

Avg Sleep Hours

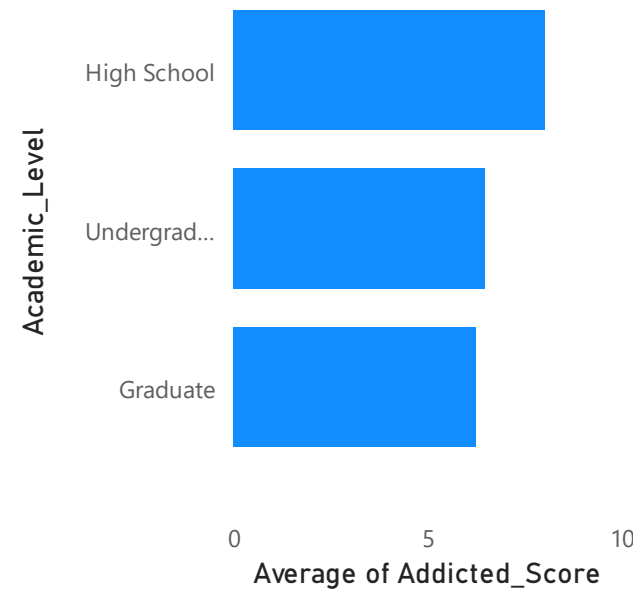
Count of Student\_ID by Gender



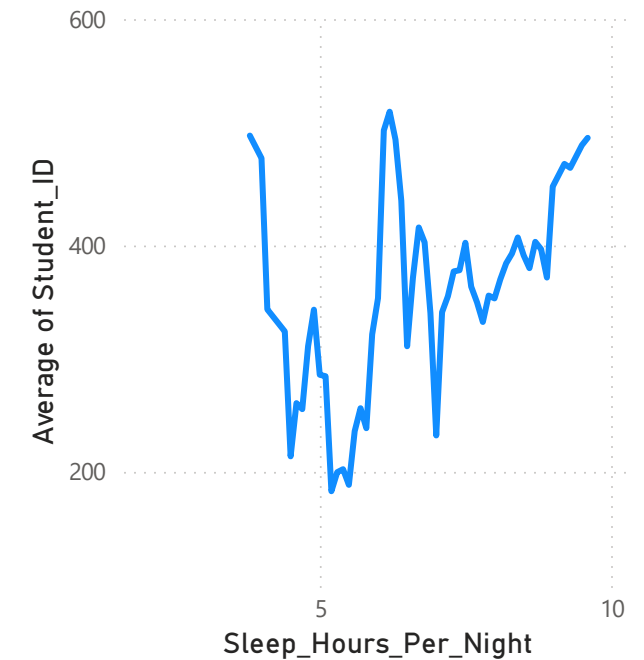
Sum of Avg\_Daily\_Usage\_Hours by Age



Average of Addicted\_Score by Academic\_Level



Average of Student\_ID by Sleep\_Hours\_Per\_Night



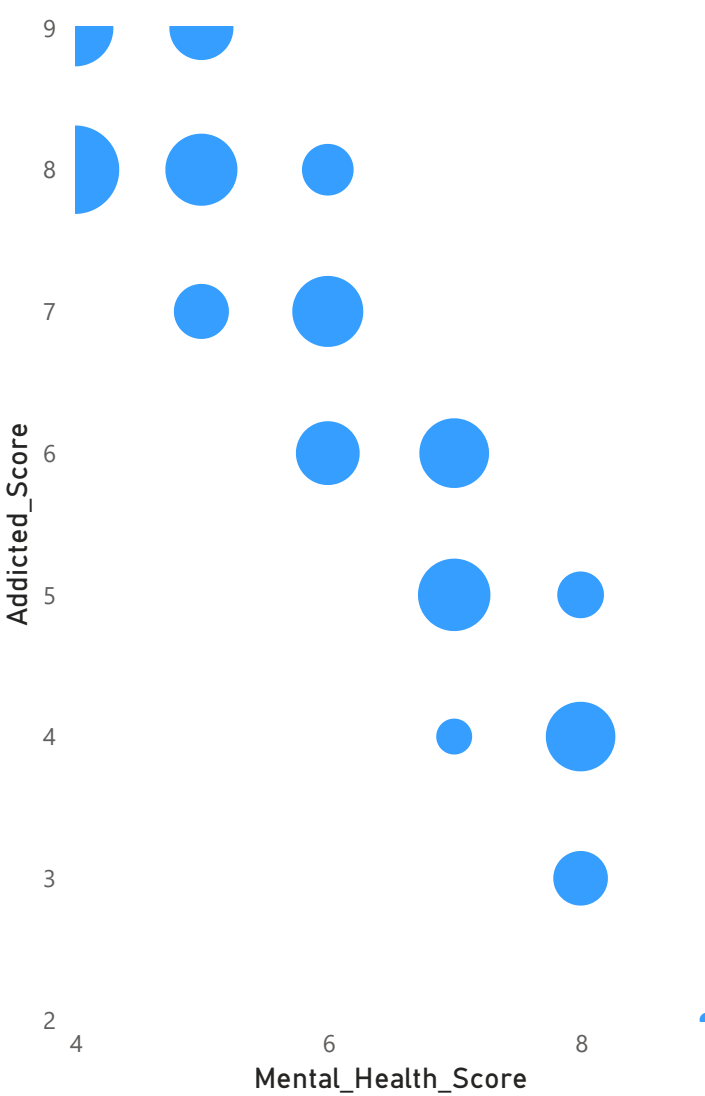
Gender

Female

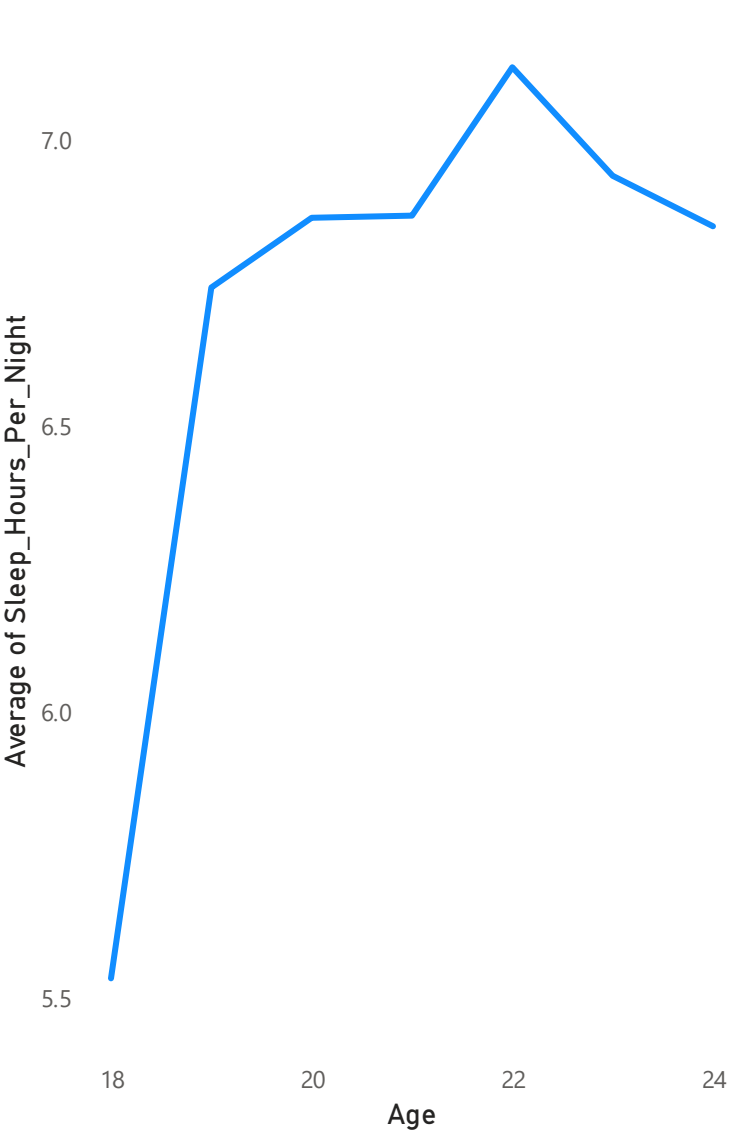
Male

Country	Poor	Total
Afghanistan	1	1
Albania	1	1
Andorra	1	1
Argentina	1	1
Armenia	1	1
Australia	14	14
Austria	1	1
Azerbaijan	1	1
Bahamas	1	1
Bahrain	1	1
Bangladesh	20	20
Belarus	1	1
Belgium	1	1
Bhutan	1	1
Bolivia	1	1
Bosnia	1	1
Brazil	8	8
Bulgaria	1	1
Canada	34	34
Chile	1	1
China	16	16
Colombia	1	1
Costa Rica	1	1
Croatia	1	1
Cyprus	1	1
Czech Republic	1	1
Denmark	27	27
Ecuador	1	1
Total	705	705

Average of Student\_ID by Mental\_Health\_Score and Addicted\_Score



Average of Sleep\_Hours\_Per\_Night by Age

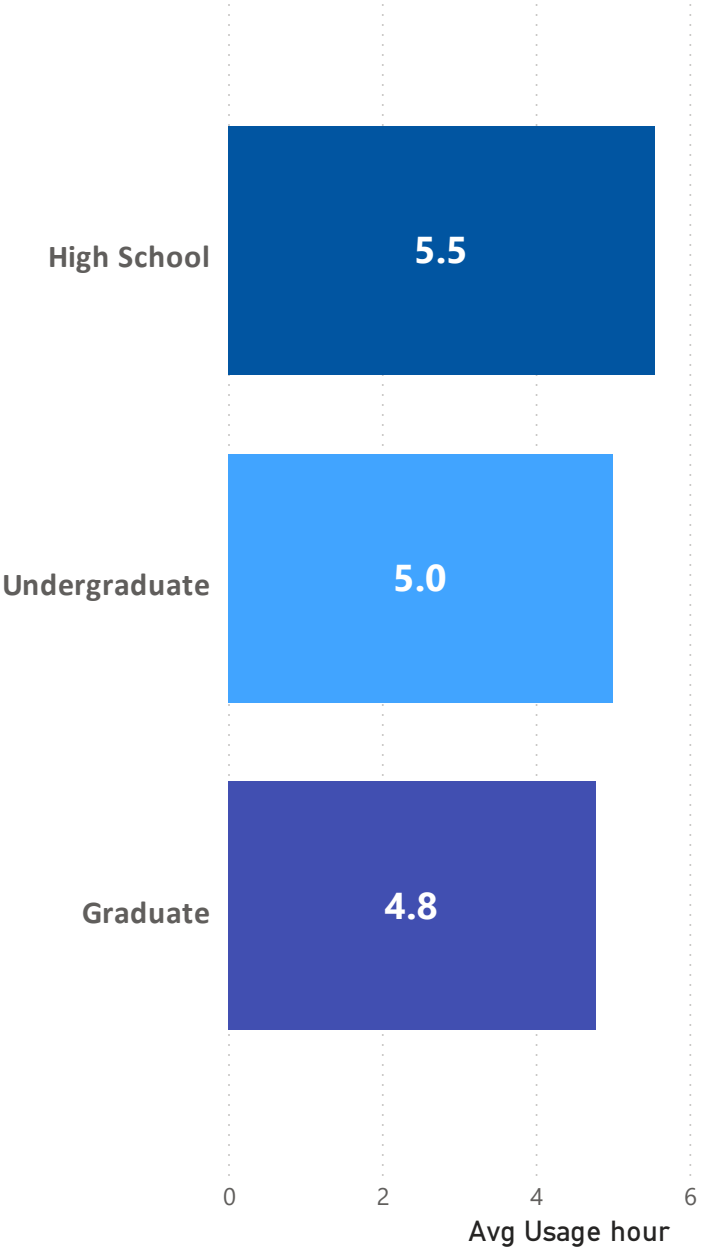


Age

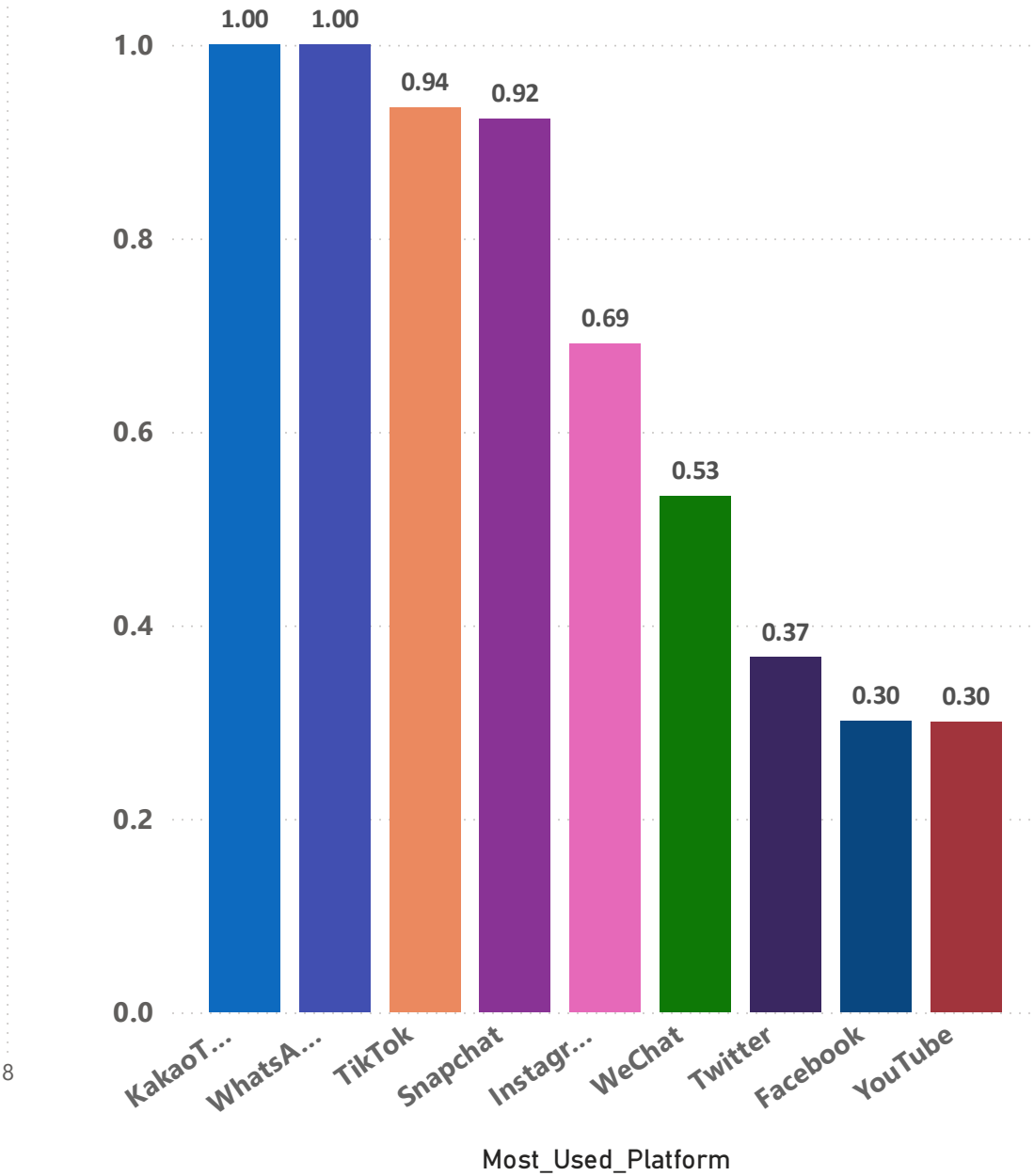
18

24

Avg Usage hour by Academic\_Level



% Affected by Most\_Used\_Platform



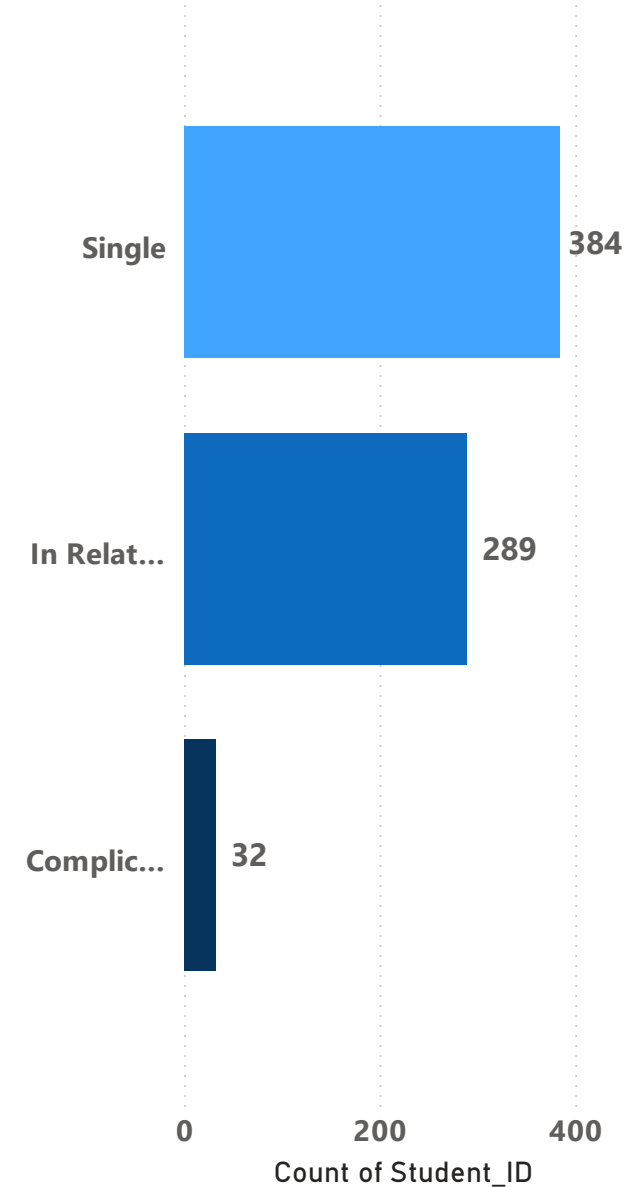
Country

- ☐ Afghanistan
- ☐ Albania
- ☐ Andorra
- ☐ Argentina
- ☐ Armenia
- ☐ Australia
- ☐ Austria
- ☐ Azerbaijan
- ☐ Bahamas
- ☐ Bahrain

Academic\_Level

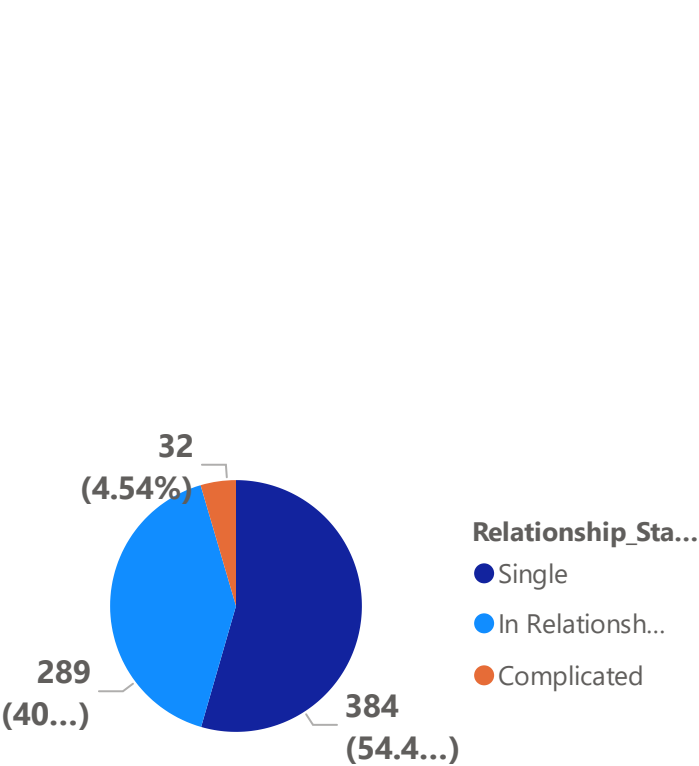
- ☐ Graduate
- ☐ High School
- ☐ Undergraduate

Count of Student\_ID by Relationship\_Status




Student_ID	Sum of Addicted_Score	Gender
7	2	Male
2	3	Male
17	3	Male
29	3	Male
65	3	Male
225	3	Female
233	3	Female
241	3	Female
249	3	Female
257	3	Female
265	3	Female
273	3	Female
281	3	Female
289	3	Female
297	3	Female
305	3	Female
313	3	Female
4	4	Male
10	4	Female
13	4	Male
22	4	Female
34	4	Female
41	4	Male
46	4	Female
53	4	Male
58	4	Female
69	4	Male
75	4	Male
Total		4538


Count of Student\_ID by Relationship\_Status



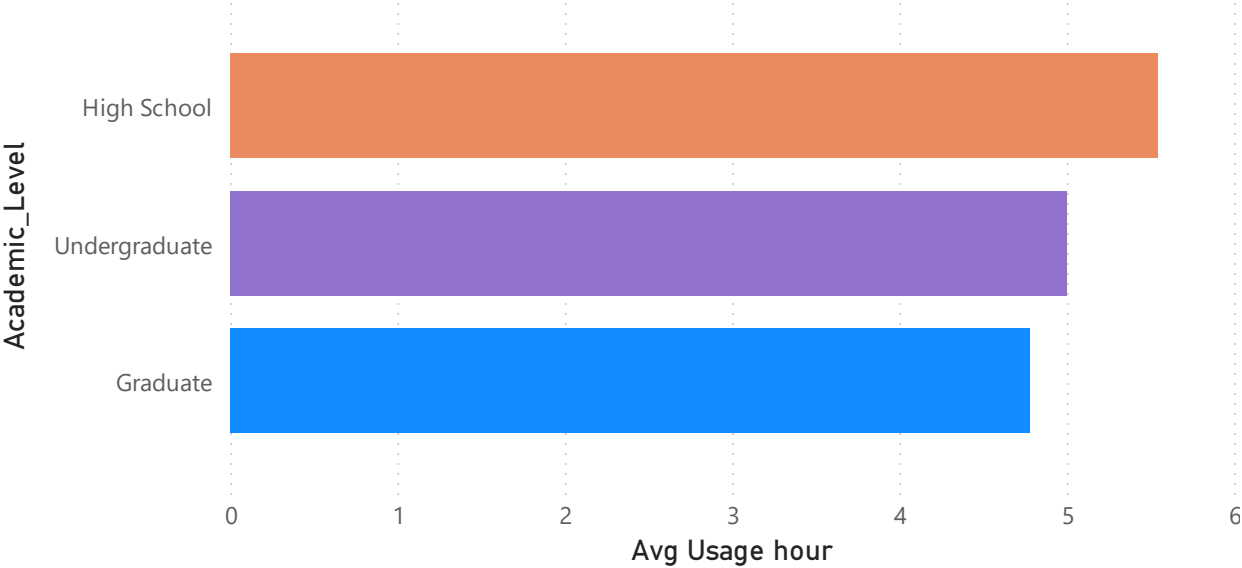
Gender View



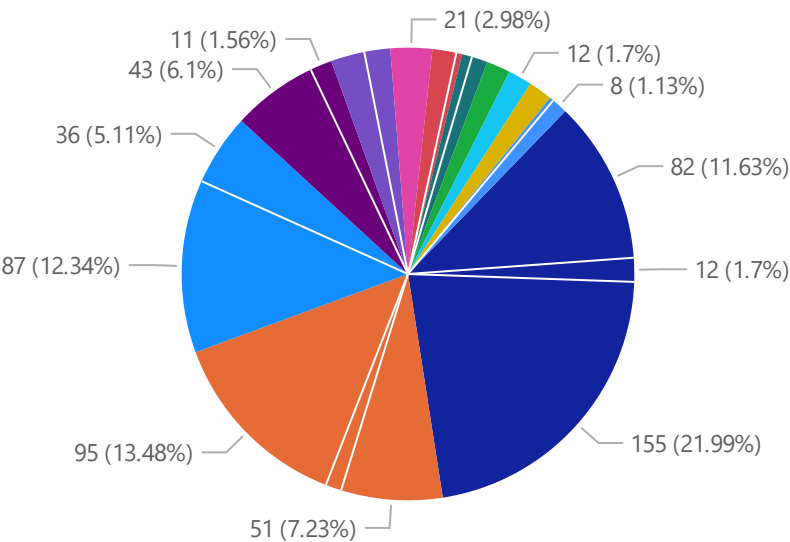
Academic Level View



Avg Daily Usage Hours by Academic Level



Most Used Platform by Academic Level





Student_ID	Gender	Country	Sum of Age	Academic_Level
1	Female	Bangladesh	19	Undergraduate
2	Male	India	22	Graduate
3	Female	USA	20	Undergraduate
4	Male	UK	18	High School
5	Male	Canada	21	Graduate
6	Female	Australia	19	Undergraduate
7	Male	Germany	23	Graduate
8	Female	Brazil	20	Undergraduate
9	Male	Japan	18	High School
10	Female	South Korea	21	Graduate
11	Male	France	19	Undergraduate
12	Female	Spain	20	Undergraduate
13	Male	Italy	22	Graduate
14	Female	Mexico	18	High School
15	Male	Russia	21	Undergraduate
16	Female	China	20	Undergraduate
17	Male	Sweden	24	Graduate
18	Female	Norway	19	High School
19	Male	Denmark	21	Undergraduate
20	Female	Netherlands	20	Undergraduate
21	Male	Belgium	18	High School
22	Female	Switzerland	23	Graduate
23	Male	Austria	19	Undergraduate
24	Female	Portugal	20	Undergraduate
Total			14565	

Male

2,436.50

Sum of Sleep\_H...

2238

Sum of Addicted...

973

Sum of Conflicts...

2210

Sum of Mental\_...

Female

2,406.10

Sum of Sleep\_H...

2300

Sum of Addicted...

1036

Sum of Conflicts...

2180

Sum of Mental\_...