



Box Plot of Top 5 Metabolites by Group

Concentration (μM)


1-Methylhistidine



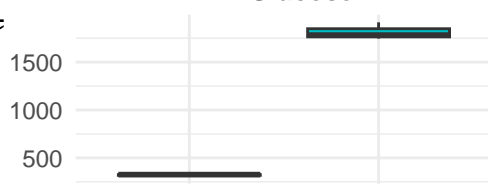
Acetone



Citric acid




D-Glucose




Glycine



Isoleucine



L-Glutamic acid



L-Glutamine



L-Lactic acid



Group

P

V

P

V

P

V