

PIZZA SALES REPORT

BUSIEST DAYS & TIMES

Home

Best/Worst Seller

Pizza Category

All

Order Days

All

Month Name

All

817.86K

Total Revenue

21350

Total Orders

38.31

Avg Order

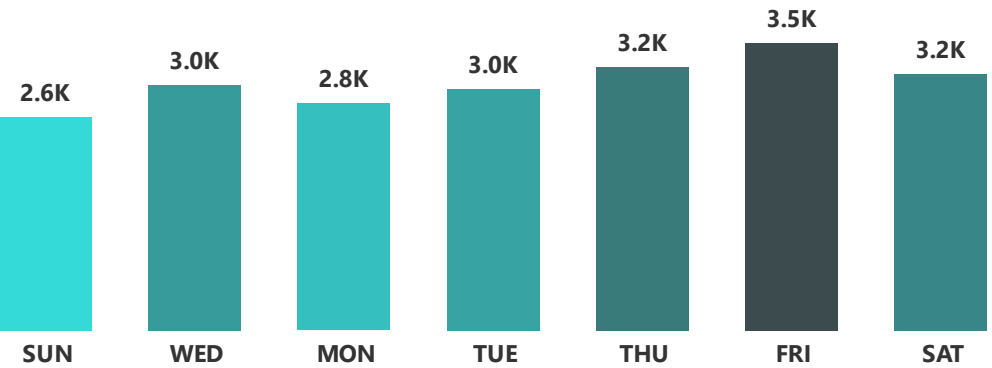
49574

Total Pizza Sold

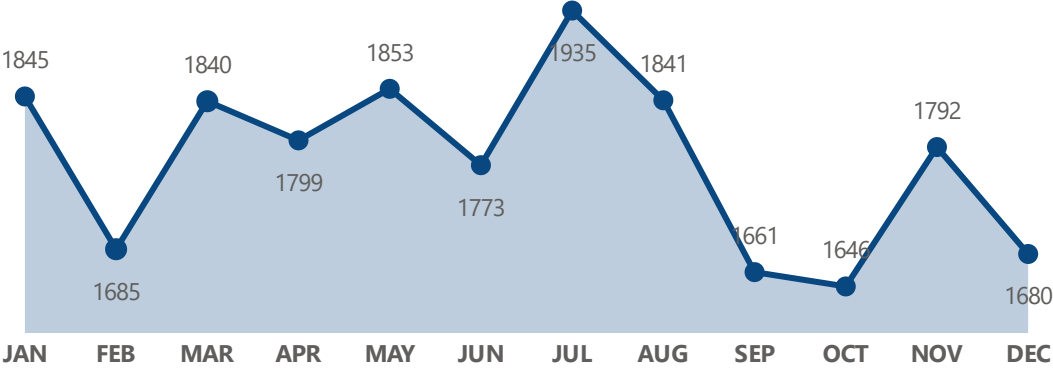
2.32

Avg Pizza Per order

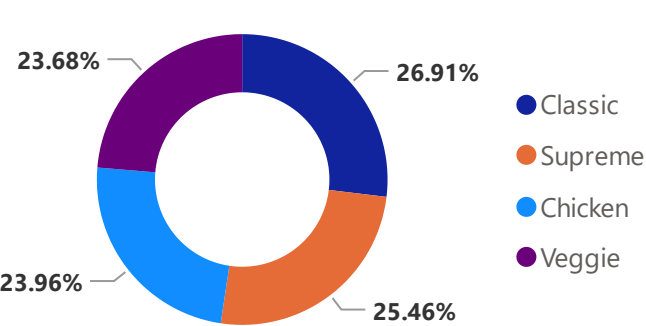
Daily Trend for Total Orders



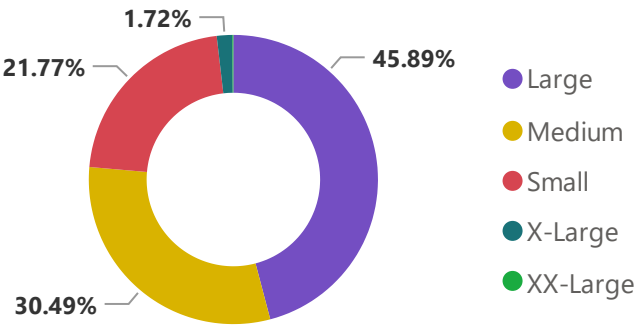
Monthly Trend for Total Orders




% of Sales by Pizza Category



% of Sales by Pizza size



Total Pizza Sold by pizza category



PIZZA SALES REPORT

BUSIEST DAYS & TIMES

Home

Best/Worst Seller

Pizza Category

All

Order Days

All

Month Name

All

817.86K

Total Revenue

21350

Total Orders

38.31

Avg Order


49574

Total Pizza Sold

2.32

Avg Pizza Per order

Top 5 Pizza by Revenue



Top 5 Pizza by Quantity



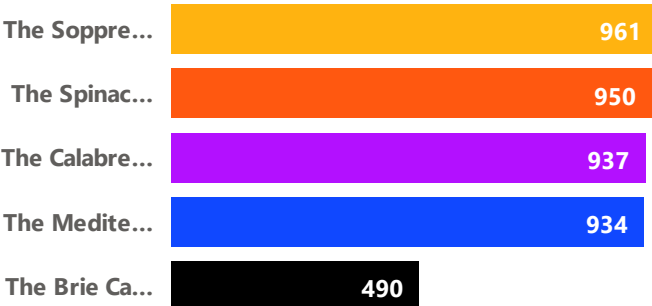
Top 5 Pizza by Total Orders



Bottom 5 Pizza by Revenue



Bottom 5 Pizza by Quantity



Bottom 5 Pizza by Total Orders

